THE VERMONT PARENTS' HOME COMPANION



& RESOURCE DIRECTORY

Nurturing Parenting Program® A FAMILY EDUCATION PROGRAM

The Nurturing Parenting Program® is an education program that works with the whole family. Families participate in the 2½-hour fun and educational sessions that meet weekly for 9 to 18 weeks. At each session, adults and children take part in separate, age-appropriate activities as well as share food and family nurturing time together.

The Nurturing Parenting Program is appropriate for any family that wants to get along better, have healthier communication, and feel closer. The Nurturing Parenting Program provides a unique opportunity for parents and children to learn together. Families learn with, and from, each other. The Nurturing Parenting Program is for all kinds of families: two-parent, single-parent, blended, foster, kinship care, adoptive, and others.

Nurturing Parenting Programs take place in communities throughout the state and are offered free of charge. Although many programs begin in the early fall (September) or early winter (January), we offer a variety of programs year-round. To find out about the Nurturing Parenting Programs offered in your area, call 1-800-CHILDREN (1-800-244-5373) Monday through Friday between 9AM and 5PM.






1-800-CHILDREN www.pcavt.org





THE VERMONT PARENTS' HOME COMPANION



by Mary Azarian

& RESOURCE DIRECTORY

Our 34th Edition



Introduction

Congratulations on becoming a parent and on starting your parenting journey in Vermont! Our state has outstanding support services for parents and children which you will find are listed in your *Vermont Parents Home Companion and Resource Directory*.

Each child is unique and special. Deciding to become a parent means taking on the responsibility of helping that unique, and special person to achieve their fullest potential. Providing for needs such as food, clothing and shelter is only the first step in shaping your child's future. Creating a safe, loving environment that builds your child's self-esteem and helps them feel good about whom they are is equally important.

Education on parenting and child development can make a great difference for you and your child. Parents cannot be perfect, but all of us want to be very good at the job. This booklet provides some tips and a Resource Directory of support services organized by county with some state and national resources as well. Included are sections on the growth and developmental stages of children, information for helping parents deal with stress, and child safety tips for when you and your child are apart.

There are several keys to enjoying parenthood — one is information, another is support. This booklet is designed to provide you with some good strategies to help you along the way and the names of organizations that have support and caring to offer. Please hang on to your *Vermont Parents Home Companion and Resource Directory*, as it is a guide for caring for newborns all the way through adolescence. It is our hope it may become a very useful Home Companion for you occasionally.



A Note from the American Academy of Pediatrics

Dear Parents,

Parenting is the single most important and challenging job that we face. We all enter our roles as parents or caretakers with expectations, hopes, dreams, and worries and for most of us with minimal experience. We want the best for our children and we want to do our best. We try to learn anyway we can, including drawing from our experience, asking advice from family, medical professionals and friends. We all reach out to whatever resources we have and for many this happens in the face of limited resources.

The role of the Pediatrician and the American Academy of Pediatrics in helping parents is central to their success. Pediatricians and Family Practitioners are trained to support, advise, offer suggestions and reassurance for this most important role, parenting. We cannot do this in a vacuum and we are lucky to have this wonderful resource,

The Parents Home Companion to help us.

Jill Rinehart, M.D.

Vermont Chapter of the American Academy of Pediatrics

"We believe in the inherent worth of all children. They are our most enduring and vulnerable legacy." — American Academy of Pediatrics

From the Board of Prevent Child Abuse Vermont

Once again I am so proud to be a representative of PCAVT. It seems impossible that in 2022 we are still talking about a pandemic, but we now are understanding much more the profound effect COVID-19 has had on Vermonters. We see it in not only in the rates of substance use disorders and deaths due to narcotic overdose, but also in the number of calls to the PCAVT Parents' Helpline. PCAVT continues to be a state, national and international leader in the prevention of child sexual abuse and healthy sexual development as well as healthy parenting. While becoming ZOOM proficient was never the goal for PCAVT's staff, the pandemic's limitations have provided a silver lining. Our education providers have been able to deliver more training programs and hold more family support programs than in the now long gone "pre-pandemic days," and in 2021, 7,500 adults and children received direct training or support, which extends to a much larger "family" of nearly 60,000 children and adults who will be touched by these programs.

Vermont has lead the way nationally in managing the pandemic using the shared sense of responsibility that we all have to keep our communities and each other safe. This is PCAVT's core mission "to promote and support healthy relationships within families, schools and communities to eliminate child abuse". Eliminating child abuse will have long lasting effects on our community, and will keep children and families safer. I hope that you will find the information in this Parent's Companion helpful.

Even without the challenges of ZOOM school, employment challenges, and social isolation created by COVID-19, parenting is hard work and protecting your children is a never ending job. This book serves as a source of information and support to help you navigate the challenges of creating a healthy family. May your parenting successes be far more frequent than your challenges.

Leslie DeMars, PCAVT Board Chair

A Letter From The Executive Director

Dear Parents,

Deslee Klord

As we enter the third year of the Covid 19 pandemic, hoping it will soon be endemic, the demands on parents continue to be challenging. Nurturing environments for children remain essential for their health and well being, and caring for ourselves is even more vital.

The Vermont Parents' Home Companion and Resource Directory, (VPHC) gives you up to date information on child development, special needs and where to seek support. Professionals throughout Vermont and nationally have contributed to the VPHC.

If you have questions about Covid 19 and your child, school attendance, childcare, vaccines, testing, etc. please reach out to the Vermont Department of Health or 211. If you are stressed and seeking support and or referrals to resources call us at 1-800 CHILDREN, or to one or more of the caring organizations listed in the Directory. It takes a village to support a parent who raises a child and this year, your village is well prepared to help.

For Our Children,

Linda E. Johnson, Executive Director, Prevent Child Abuse Vermont

Table of Contents

Introduction	<u>)</u>
Knowing What to Expect: Infants	j
Learning More: After Childbirth	7
Baby-Parent Relationship 8	3
If You Have Chosen Adoption)
Parenting Tips for Fathers11	
How Parents Can Prevent SIDS	3
What Is Shaken Baby Syndrome? 15	;
Caring for Your Premature Infant	5
Sleeping with Your Baby: Is It Safe?	7
Immunizations and Well Child Check-Ups)
Covid 19 and the Family21	
Dealing With Stress	2
Health Care24	ļ
Knowing What to Expect: Toddlers	;
Learning More: Feeding Problems	5
Healthy Sexual Development of Children	7
How to Keep Children Safe from Lead Poisoning 29)
Toilet Training)
Child Care	
Single Parenting	3
Raising Your Kin	ļ
Oral Health	,
Food Allergies	
Knowing What to Expect: Preschoolers	3
Learning More: Fat or Fluffy?	
Make Meal Time Healthy Time!	
Your Child's Communication:	
Speech, Language, and Hearing	2
Teaching Children to Be Humane	3
Childhood Asthma	
Give Your Child a Great "Heart Start"	
Bedtime Solutions 50)
Hitting, Kicking, Biting and Hair Pulling 51	
Children with Autism	
Knowing What to Expect: 6-10 Year Olds	
Learning More: Friendly Advice	
Supporting Your LGBTQ+* Child	
When Your Child Misbehaves	
Helping Your Children Love to Learn	
A Child With Learning Disabilities: A Special Challenge 61	
Understanding, the Most Important Grade 62	
When Kids Fight 63	3

This publication was inspired by Children, Virginia's Greatest Resource, Survival Tips for Parents and Kids and printed with permission from the Virginia Chapter, National Committee to Prevent Child Abuse, Parents Anonymous of Virginia, Inc., and the Virginia Department of Social Services. Happy Healthy Children, published by the New Hampshire Task Force on Child Abuse and Neglect as well as numerous authors, organizations and publishing companies as credited, also inspired this publication.

Cover illustration: Mary Azarian.

Children at Home Alone	. 64
Kids and Television	65
Positive Discipline	66
Selecting the Right Pet for Your Children	67
Taking Your Child to the Hospital	68
Parenting in a Military Family	69
Protecting Your Child from Sexual Abuse	71
Families and Death	72
Media and Children	. 73
Families and Divorce	75
Being A Stepparent	. 76
When a Parent Goes to Prison	77
Parenting a Child With Physical Disabilities	. 78
Children and Domestic Violence	79
Knowing What to Expect: Early Adolescence	80
Learning More: What is Bullying?	82
Child to Child Sexual Abuse	86
Keeping Children Safe in a Technology Saturated World	88
Preventing Substance Abuse Among Children	91
Knowing What to Expect: Middle Adolescence	92
Learning More: Teenage Depression	93
Recognizing the Potential for Suicide	94
Pornography's Impact on Children's Sexual Development.	95
Child Trafficking	96
Talking with Children About Racism	97
Knowing What to Expect: Late Adolescence	
Learning More: Time to Listen — Time to Share	99
Conclusion	. 100
National Resources	
Statewide Organizations	
Resources by County	
Thank You's	1/10





Fostering the safety, healthy development, well-being and self-sufficiency of Vermonters.







We can support your family in many different ways.

CHILD CARE/DEVELOPMENT

Call 1-800-649-2642 to:

- Find a child care provider.
- Learn if you qualify for help paying for child care.
- Talk to someone about concerns related to your child's development.
- Access early intervention & prevention services for children up to age 5.

CHILD SAFETY

Go to dcf.vermont.gov/fsd/resources/ prevention to:

 Find resources that can help you ensure your child's safety & well-being.

CHILD SUPPORT

Call 1-800-786-3214 to:

- Establish your child's legal parentage.
- Establish, modify, or enforce a child support order.
- Locate a missing non-custodial parent.
- Pay or receive child support.

ECONOMIC ASSISTANCE

Go to dcf.vermont.gov/benefits to:

- Learn about programs that can help you:
 - * Pay for things like child care, energy, food, fuel, temporary housing, weatherization services, and more.
 - * Gain job skills and find work so you can financially support your minor, dependent children.
 - * Get an undergraduate degree so you can get a good paying job and support your children.
- Find out how to apply for any of the programs you qualify for.

RESOURCES FOR FAMILIES

Go to dcf.vermont.gov/fsd/families/resources to:

 Find information on resources related to child development, child trauma, early childhood, education, health/ mental health, legal issues, parenting, pregnancy, and more.

https://dcf.vermont.gov

Infants



It helps to know some of the key things to expect from children as they grow and develop. Here are a few examples.

Newborn Infants

Tiny newborns need to feel safe. Before birth they were in a warm, pleasant place where they were held securely all of the time.

Coming into the bright, noisy world is quite a big change. Food, burps, and baths are basics, but the extra touches count too as your baby learns to cope with the world.

- Babies are awkward. Their arms and legs jump around and scare them. Wrapping them snugly in a small blanket and talking in affectionate tones makes them feel more secure.
- Sucking on something helps babies relax even when their tummies are full.
- New babies cannot be spoiled; they can only be made to feel safe by meeting their needs most of the time.

Self-Care for Parents

Parents need to find time for rest. Baby's sleeping schedule can ruin everyone else's. Exhausted parents can lose tempers quickly. So nap when baby does, and don't worry about all of the housework.

3-6 Month-old Infants

By this time a baby has gained some control of his body. His head moves when he wants it to, and his arms and legs don't scare him as much. He listens, watches, and touches. He smiles when he's pleased and cries when he isn't. He starts to know familiar faces and strangers may scare him. Teething may begin near the end of this period.

- If your baby is having trouble with teething, comfort and soothe him with a cool teething toy and rub on pain medicine designed for that purpose. Ask your doctor or pharmacist for suggestions.
- Babies this age don't know right from wrong and aren't ready to learn the difference. Discipline is not appropriate at this age.

Self-Care for Parents

Now that baby is settling into a routine, find special time for yourself. A portion of naptime could be used to do something YOU like.

Self-care helps you provide better baby care.

6-18 Month-old Infants

This is a period of rapid development. Most babies learn to sit, crawl, stand, walk, and even talk during this stage. They begin to

develop a sense of humor, and they'll laugh when amused. One of the things they enjoy most is being with other people, but strangers may continue to frighten them.

- Let them follow you as you go through your daily routine.
- Let them feed themselves cooked vegetables and dry cereal from a high chair tray. It won't be neat, but it teaches coordination. It also keeps them busy for long stretches of time!
- Games like peek-a-boo and pat-a-cake can be learned, as can pointing to nose, eyes, mouth, and ears when asked.
- Books with cardboard pages and bright pictures capture a babys attention, especially if someone looks at the books with the baby.
- Babies like to watch themselves in a mirror and putting the high chair or playpen within sight of one makes them happy.
- "Not for babies" is a phrase they will learn to recognize, but it's important to divert their attention from the forbidden object to something that's safe to touch. Babies at this stage are too young to understand so they have to be reminded again and again gently.

Self-Care for Parents

Start finding a sitter whom you trust to give you some time away from baby. Spending time with other adults is healthy.

Baby Surprises

As you probably have already discovered, no one has given your baby instructions on how to behave. Babies just act upon their needs and feelings at the moment.

If you suspect that a problem your infant is having is a sign of something serious, or if you just don't understand his behavior, do not hesitate to check with your pediatrician or to call one of the organizations listed in the Resource Directory in the back of this book.

Books

Infants and Mothers-Differences in Development, by Dr. T. Berry Brazelton

Preparing for Parenthood-Understanding Your Feelings about Pregnancy, Childhood & Your Baby, by Dr. Lee Salk

You and Your Child: Birth to 5, by Penelope Leach

Baby & Childcare, by Dr. Benjamin Spock

After Childbirth

When you have a baby, no matter how much planning you may have done, everything in your life seems to change: sleeping habits, sexuality, hormones, free time, and self image are among some of the changes. There are also 2 a.m. feedings, dirty diapers, and a little person who is completely dependent on you. Sometimes these changes may seem overwhelming. Caring for yourself is a priority in providing loving care for your baby.

Here are some of the ways to reduce the stress:


- Ask questions and express any concerns you have to your doctor, nurse, or midwife about the birth, your baby or yourself.
- Attend childbirth and breast feeding classes with a friend or partner and plan to have your "coach" with you during the birth.
- Have a few people on hand who will provide emotional support, and who will take care of your baby for a few hours so that you can nurture yourself.
- Sleep and rest whenever possible.
- Take a break and take time to do something you really enjoy: exercising, reading, cooking or talking on the phone.

Sometimes, despite the best planning, it can seem as though everything is going wrong. You can't get enough sleep; you can't stop crying; and you just feel like you can't cope. Postpartum (after birth) depression or the "baby blues" are not uncommon. There are resources and information to help you through this stressful time. Consult your obstetrician, midwife, nurse, pediatrician or a mental health counselor if you are concerned about feelings of depression, confusion or anxiety after the baby is born. Remember that nurturing your baby starts with nurturing yourself.

Books

After the Baby's Birth: A Woman's Way to Wellness. A Complete Guide for the Postpartum Woman, by Robin Lim

The New Mother Syndrome: Coping with Postpartum Stress and Depression, by Carol Dix



Life After Childbirth, Make it Workable for You: A practical guide for creating your own postpartum care plan. Available by calling: Jan Campbell, (802) 863-7200 at the Vermont Dept. of Health. By Sue Jaynes, Mary King, Amy Ludwin, Pam Piper, and Pasha Rivers McMahon

Operating Instructions, by Anne Lamott

Postpartum Survival Guide, by Ann Dunnewald and Diane Sanford

The Mother Dance: How Children Change Your Life, by Harriet Lerner

This Isn't What I Expected, by Karen Kleinman and Valerie Raskin

Resources

Postpartum Support International: Offers emotional support, information and resources. (805) 967-7636

PSI Warmline: 1-800-944-4773

Depression After Delivery: Offers information packets for new parents, support and resources. (215) 295-3994 or (800) 944-4773

Prevent Child Abuse Vermont: Offers self-help groups, Vermont Parents Help Line, the Nurturing Parenting Program for parents and children. (800) 244-5373

 $\textbf{La Leche League:}\ (802)\ 879\text{-}3000$

Visiting Nurse Association of Vermont: Provides prenatal and post-partum evaluation and support, home visits, parenting education, family room, parent groups and playgroups. Contact 802-229-0579 to find your local agency.

Learning More:

Baby-Parent Relationship

It often takes a little time for a parent to develop a relationship with a new baby. A baby may seem like a stranger at first. Some good ways to bond with your baby are to hold your baby close to you, cuddle, kiss and look at your babies face. Use a soothing voice and handle your baby gently and your baby will usually respond happily.

Infant Feeding

How you choose to feed your infant is a personal choice; we suggest speaking with your maternal care provider and pediatrician about what is best for you and your baby. Feeding time is a great time to bond with your baby. Whether you breast or bottle feed, you can bond with your baby by talking to your baby, making skin-to-skin contact, and by holding your baby close. When possible, set up a special and preferably quiet place where you can relax and enjoy this special opportunity to bond with your baby.

The American Academy of Pediatrics suggests exclusive breast-feeding for the first 6 months and continued breastfeeding with solids for 1 year or longer as mutually desired by parent and infant. Your pediatrician can help you decide when to introduce solid foods and the best foods with which to start.

The best benefit of breastfeeding is that your breast milk is the perfect food for your baby; your body makes milk that contains just the right levels of nutrients and antibodies that your baby needs. Babies often do well with "on-demand" nursing and tend to want to nurse every 2- 4 hours, usually nursing for about 20 minutes. If you are worried that your baby is not getting enough to eat or that your body is not producing enough milk, call your doctor or midwife; There are many professionals that want to help you succeed in breastfeeding. If you want extra help around nursing, they can refer you to a lactation consultant or visiting nurse at low or no cost.

Books

Academy of Pediatrics New Mothers Guide to Breastfeeding by American Academy of Pediatrics, Joan Younger Meek M.D., Winnie Yu

The Nursing Mother's Companion, by Kathleen Huggins

Nursing Your Baby, by Karen Pryor

Bottle-Feeding

Tips for Safe Bottle-feeding:

- If you are using formula, always prepare according to package instructions.
- Never heat the formula or milk in the microwave. You
 can heat the bottle to room temperature by placing it in a
 bowl of warm water.
- Discard any unused milk/formula after each feeding. Do not let a bottle sit for over an hour and do not reheat milk.
- In the beginning, as a new born, your baby may need to be fed every 2-3 hours- about 6-8 feedings a day. As babies grow, feedings will be fewer times a day with more ounces taken at each feeding.
- Hold the bottle at an angle when feeding and make sure to burp your baby a couple times during the feeding; it is not safe to prop the bottle as it can cause choking and increases ear infections.
- Avoid putting your baby to bed with a bottle; this can
 cause tooth decay and is a choking hazard. Wipe any milk
 from the baby's mouth before lying your baby down to
 sleep. Try using a pacifier if your baby needs soothing.

Resources

La Leche League (see local contact numbers in our resource directory) http://lllmarivt.org/

Good Beginnings of Central VT: http://www.goodbeginnings-centralvt.org/

Good Beginnings of the Upper Valley: http://www.gbuv.org/

Strong Families Vermont: www.healthvermont.gov, or 802-863-7200

Vermont Chapter of the American Academy of Pediatrics and Vini Kate Devine Emery Prevent Child Abuse Vermont



Safe Havens for Babies

Safe, legal places to give up your baby

Vermont's Baby Safe Haven Law offers you safe places you can give up your baby—anonymously and legally.

Hand your baby (*up to 30 days old*) to an employee or volunteer at any:

- Adoption agency
- Police station
- Fire station
- Place of worship
- Health care facility




babysafehaven.vt.gov • Call 911 in an emergency



If You Have Chosen Adoption

To many people, adoption is a process — a long, complicated maze of applications home study, paperwork and waiting. But adoption really just begins when a baby or child joins a family. It is a life-long journey of child and parent together making sense of a unique situation.

doption is both the same as and different from raising a birth child. Parents who adopt need all the help, information and support that every parent needs. The basic requirements for raising adopted children are the same as for parenting a birth child — love, patience, trust and understanding.



Parents need information about what kinds of questions their child will be asking at each developmental stage. Many parents find they need some support along the way either from other adoptive parents or from professionals trained in adoption.

A parent's own upbringing may or may not prepare him for adoption. Sometimes friends, relatives or professionals may not be familiar with specific adoption concerns.

When questions arise, there are resources to help families through the ages and stages of adoption. They are the following:

Adoption Agencies

The licensed agencies that work with children and families for adoptions are good sources of current information on what parents and children need to know and talk about.

Parent Groups

Check with adoption agencies, the newspaper, Circle of Parents, and 211 for support groups and/or workshops near you.

Books

The following are recent books that discuss the kinds of questions children ask and parents need to answer about adoption. They are a must for adoptive parents today!

Making Sense of Adoption, by Lois Ruskai Melina, New York: Harper & Row, 1989

Raising Adopted Children, by Lois Ruskai Melina, New York: Harper & Row, 1986

How to Raise An Adopted Child, by Judith Schaffer and Christina Lindstrom, New York: Crown Publishers, 1989

Parenting Tips for Fathers

Fathers, you have a special place in your children's lives. Children whose fathers take an active part in their daily lives tend to be more well-adjusted and better equipped for success. It's not easy being a father, but don't think that you aren't as important as the mother. Your roles may not always be the same, but your interest in your children can make a significant difference. Be proud of your responsibilities and your efforts. Children don't need perfect fathers; they need caring and involved fathers.

- Give your children hugs and kisses often; children need physical comfort and contact from their fathers.
- Tell them how much they mean to you, "You're really important to me."
- Praise their efforts, especially if they don't succeed; teach them the importance of doing their best.
- Give your children rules and make sure your rules are clear to them; don't say "maybe" when you mean "no."
- Explain your rules; it's important that children understand why
 they need to follow those rules.
- Be consistent with your rules; children get confused when you seem to change your mind without any reason.
- Use effective discipline to help children develop self-control; set limits and encourage children to feel good about themselves.
- Look directly at your children when they talk to you.
- Gain your children's trust by listening to them when they come to you with a problem. Children will welcome your guidance, but are not likely to listen to lectures.
- Be honest with your children; admit your mistakes and teach your children the importance of taking responsibility and making amends.
- Tell your children that they can come to you with any questions, otherwise they may receive inappropriate answers from other people.
- Remember that you are your children's role model; they are looking to you to learn how a responsible and mature adult acts.



- Do household chores with your children; make them feel good about helping you and teach them that fathers also share household duties.
- Encourage your children to think for themselves; guide and help them with their decision making process.

Provided by Prevent Child Abuse America

Do you need help paying for child care?

You may be eligible for the Vermont Child Care Financial Assistance Program!

The Child Care Financial Assistance
Program provides some or all the costs
for early care, early education, and
school-age care for eligible families.
This helps ensure all children, ages 6
weeks to 13 years (19 years for those
with special needs), have access to
quality child care.



For more information about eligibility and to apply, please visit: http://dcf.vermont.gov/benefits/ccfap or call us at 1-800-649-2642.



Children's Integrated Services

Children's Integrated Services (CIS) supports families and children's healthy development and well-being **pre-birth to age 6**. Services are available to support:

- Your health and well-being throughout pregnancy and postpartum.
- Your child's healthy growth with speech, language, movement, vision, and hearing - from birth to age 3.
- Finding quality child care that supports your child's and family's goals and needs.
- The positive social and emotional development of your child up to age 5.

For more information visit: http://dcf.vermont.gov/services/cis.

Contact Us

- Ask your family's health care or child care provider to make a referral.
- Dial 211 (ext. 6), text HMGVT to 898211, or email info@helpmegrowvt.org.
- Contact your local CIS Coordinator: http://dcf.vermont.gov/contacts/partners/cis





How Parents Can Help Prevent SIDS

SIDS, or Sudden Infant Death Syndrome, is very frightening and confusing for parents.

udden infant death syndrome (SIDS) is the unexpected, sudden death of any infant or child under one year of age in which an alternative cause of death cannot be found on autopsy. Since the "Back to Sleep" campaign was started in 1992, the rates of SIDS in the United States have steadily decreased from 6,000 infant deaths/year to the current rate of 2,236 deaths/year. While this is a huge improvement, SIDS is still the major cause of death in infants one month to one year of age.

The exact cause of SIDS remains a mystery despite massive amounts of research. There probably is not just one cause but several different factors which can result in SIDS. Some of these factors might include problems with sleep arousal or an inability to sense a build up of carbon dioxide in the blood. Almost all SIDS deaths occur without any signs or warnings. The is recent research



suggesting saratonin may be a possible link to SIDS. The peak incidence for SIDS is between 2 and 4 months of age and 90% of deaths occur by 6 months of age. There is an increase in incidence in winter months with January being the peak month.

Since 1992 we have been recommending that infants be placed to sleep on their back. This has made a huge impact in the incidence of SIDS. Interestingly, when the deaths of infants who die of SIDS are investigated, it turns out that the majority of these infants were co-sleeping; that means in bed with one or both parents. The link between co-sleeping and SIDS is not yet clear and more data is being collected. In the meantime, it is recommended that infants sleep in a separate bed or bassinet.

So, what can a parent do to minimize the risk of SIDS? Here are some simple recommendations you can follow:

- 1. Put your baby to sleep on her back. (The side position is NOT as protective as back position.)
- 2. Do not allow your baby to sleep in bed with you. If you are breast-feeding frequently, put the baby in a bassinet or co-sleeper close by when she is done nursing.
- 3. Keep your baby in a smoke free environment.
- 4. Breast-feed your baby if this is at all possible. (Breast-feeding has not been shown to decrease the incidence of SIDS but it does help prevent some upper respiratory infections, which may influence the development of SIDS.)
- 5. Do not lay your baby on pillows, beanbags or sheep skin mattresses; a firm surface is best.
- 6. New evidence suggests that sucking a pacifier may reduce the risk of SIDS.

If you have questions or concerns about SIDS and how best to prevent it, talk with your baby's doctor or a public health nurse.

By Karyn M. Patno, MD.



Saturday, September 30, 2023 On the State House lawn, Montpelier Registration opens at 9 AM, Opening Ceremony at 10 AM

The WALK for Children is an opportunity to create awareness, educate, and raise funds to support healthy relationships within families, schools, and communities, and to eliminate child abuse.

Start a team or join a team and join us in September!

Call 1-800-CHILDREN or visit pcavt.org/events for more information or to get registered for each of these events!



Create your own fundraiser any time of year: a bake sale, hike, dinner party, yoga class, -absolutely anything!

Visit the Do Absolutely Anything website to get ideas and set up your own fundraiser. You'll find all the tools you need to get the word out, invite friends, and collect donations.

Learning More: What Is Shaken Baby Syndrome?

Shaken Baby Syndrome (SBS), (Abusive Head Trauma) is the name given to physical child abuse that occurs when an infant or small child is violently shaken. The shaking may only last a few seconds, but the effects can be deadly.

What triggers shaking?

Inconsolable crying is the number one reason given for shaking a baby. Usually, those who have little or no knowledge on how to safely care for a crying infant or young child are most at risk. The caregiver becomes frustrated, loses control, and violently shakes the child to get him to stop crying. They just want the baby to stop crying!

Why are babies vulnerable to shaking?

It is not unusual for babies to cry for two to three hours a day. Some cry for longer periods for no obvious reason. Babies communicate by crying.

Babies also have very large heads, soft brains, and weak neck muscles. Their neck muscles can't support their heads, and when shaken, the head whips back and forth, causing the brain to bounce off the skull. This results in bruising, bleeding, and swelling.

What are the long term effects?

- Severe brain damage
- Learning disabilities
- Blindness
- Paralysis
- Hearing loss
- Speech problems
- Death

Tips For Comforting A Crying Baby

- · Wrap the baby snugly in a warm, soft blanket and gently tap or rub the baby's back while the baby is lying on its side or tummy on your lap.
- Talk, sing, play music, turn on the vacuum or a static TV channel, or play with a noisy toy in front of the baby.
- Rock, dance or try a baby swing. Take the baby outside for some fresh air, a ride in the stroller or in the car in the car
- Try feeding the baby, offer a bottle, breast, or try a pacifier.
- Give the baby a warm bath.
- Stay calm and speak softly to your baby.

How can I keep my child safe?

Remember no matter how angry, tired or frustrated you become NEVER SHAKEYOUR BABY. In a few seconds your life and child's life could change forever.

- · Never leave your child with someone who may be stressed.
- Make sure your child's caregiver knows never to shake a baby.
- Know your own limitations.
- Seek help.
- Always play gently with your baby.
- Have a plan before you can no longer tolerate your child's crying.

Sometimes these tips do not work.

Remember:

- · It is okay to let a baby cry. No baby has ever died from crying.
- · It is never okay to shake or throw a baby serious injury or death can occur.



Caring for Your Premature Infant

A preemie is a baby born before the 37th week of pregnancy. Many mothers and fathers blame themselves for the premature birth, or they may feel disappointed or anxious. If you feel this way, talking to your doctor, nurse, or other parents of premature infants is helpful.

reemies are tiny, usually weighing less than five pounds. Because they lack fat tissue, they appear long, and their skin is often so thin that sometimes you can see the blood vessels and ribs beneath it. Preemies may not have eyebrows or hair, and because their nervous systems and muscles are not fully developed, they don't have control of their movements.

Preemies usually stay in the hospital until they have gained weight, have improved their ability to suck, and don't require any medical equipment. While in the hospital your baby needs your

your baby as often as you can. Ask questions about the baby and ask if you can help care for the baby.

love and support.

Visit and talk with

When your preemie comes home, caring for him may take a lot of your time. The baby usually needs to be fed often, and he may take longer to feed. Because



preemies have problems maintaining body temperature, they need to be kept warm. Holding your infant close to you, covered in a blanket, will not only keep him warm but will make him feel secure and loved. Keeping your baby away from too many visitors and from people who are sick will protect him from getting sick.

Try to relax and enjoy your baby. Don't be afraid to handle him. A preemie is not too delicate to be held, cuddled, and loved like any other baby.

Chances are your infant's needs will be well met, but it's important to remember that you need support and nurturing during the early months of your infant's life too.

For support groups, helpful home visitors and/or a warm voice over the phone, ask your hospital social worker for area resources: call the Vermont Family Network, 211, the Vermont Parents Help Line, or your Parent/Child Center. Their numbers, as well as other programs, can be found in the back of this book.

Your Baby Has You, You Have Text4baby.



Text BABY (or BeBe for Spanish) to 511411

Get three FREE messages a week to guide you through your pregnancy and baby's first year. Text4baby delivers tips and info—through text messages and a free app—covering a wide range of pregnancy and baby health topics, including safety, immunizations, nutrition, safe sleep, developmental milestones and more. You can also get free appointment reminders. Simply text REMIND (or CITA for Spanish) to 511411 and enter your appointment date and time.





Text4baby is a free service of ZERO TO THREE and Voxiva. Text STOP to discontinue service or HELP for technical help. Visit www.text4baby. org. Please find our Privacy Policy & Terms and Conditions here: text4b.org/t01.

Sleeping with Your Baby: Is It Safe?

leeping, or sharing a bed with your infant, could put your child in harm's way. Many families practice shared sleeping, but according to the U.S. Consumer Product Safety

Commission (CPSC) placing babies to sleep in adult beds puts them at risk of suffocation or strangulation. In fact, a CPSC study found that an average of 64 babies under the age of two die each year after being placed to sleep in adult beds, including waterbeds and daybeds. Babies can: suffocate when an adult rolls on top of or against them; become entrapped or wedged between the mattress or another object; suffocate when they are lying face down on an adult mattress or soft bedding; strangle when their head becomes trapped in rails or openings on the bed. If you do choose to share your bed with your baby, take precautions!

- Never sleep with your baby if you are under the influence of alcohol or any drug, because that could reduce your awareness of the baby.
- Don't let other children, particularly toddlers, sleep with your infant.

- Always place your baby on his back.
- Always leave your child's head uncovered while sleeping.
- Make sure your headboard and footboard don't have openings or cutouts that could trap your baby's head.
- Make sure your mattress fits snugly in the bed frame so that your baby won't become trapped in between the frame and the mattress.
- Don't place a baby to sleep in an adult bed alone.
- Don't use pillows, comforters, quilts, and other soft or plush items on the bed.
- Don't place your bed near draperies or blinds where your child could be strangled by cords. To keep your little one close by, without putting your baby in your bed, try placing a bassinet or crib next to your bed. This can help you maintain that desired closeness, which can be especially important if you're breastfeeding.

Source: CPSC and KidsHealth (www.kidshealth.org)



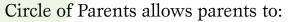
What You Need to Know About

Circle of Parents®

Circle of Parents is a self-help support group for parents. Circle of Parents offers parents the opportunity to explore parenting in a safe and confidential weekly group. Parents come together and share their experiences — challenges and successes. Parents learn they are not alone and they can change the way they raise their children.

Circle of Parents is co-led by professionally trained volunteers and a parent leader, who is also a group member. There are no fees or dues to attend.

While parents are meeting, children are cared for by professionally trained volunteers. Children have snacks, play games, are read to, and have fun!



- Learn new parenting ideas
- Replace old, harmful parenting ways with new, healthy ways
- Give support to other parents
- Receive support from other parents
- Have time with other adults while children are cared for in a safe, nurturing environment
- Build friendships



1-800-CHILDREN www.pcavt.org

Immunizations and Well Child Check-Ups

Primary care is the regular health care that your child receives from a doctor or nurse practitioner. A "well child" check-up is a regular visit to a doctor or nurse practitioner, when your child is healthy. During a "well child" visit, children are checked for vision, hearing, and health growth and development. Immunizations are also given at these visits.

mmunizing children on schedule is the best protection against dangerous childhood diseases. Along with regular checkups at the doctor's office, immunizations are the best way to keep children healthy.

In Vermont it is recommended that all children have check-ups within the first week; at 1, 2, 4, 6, 9, 12, 15, and 18 months; at ages 2, 3, 4, 5, 6, 8, and 10 years; and annually up to age 20 years. Your doctor may vary this schedule slightly. Immunizations are generally given following the schedule shown below. Check with your doctor for updates on this schedule.

If, for some reason, your child cannot receive an immunization as part of the check-up, it is important that you check with your doctor about when to bring your child back in to receive it. A child never needs to restart a vaccine series because scheduled doses were missed, but it is important to get the missing doses.

Dr. Dynasaur and Medicaid pay for these visits and immunizations for eligible families. A family of four can earn up to \$60,156 a year and still qualify.

For more information or assistance, call **1-800-464-4343**, or your local Vermont Department of Health office.

Required

Vermont Recommended Child & Teen Vaccination Schedule

8/2017

									Prior to Kindergarten	Prior to 7th Grade				
	Vaccine	Birth	2 Months	4 Months	6 Months	12-15 Months	15–18 Months		4–6 Years	11–12 Years	13–18 Years			
	Haemophilus influenzae type b (Hib)		Hib	Hib	Hib	Hib								
a)	Pneumococcal (PCV)		PCV	PCV	PCV	PCV								
ildcar	Hepatitis B (HepB)	HepB	HepB		НерВ			age 2						
Required for child care for school	Diphtheria, Tetanus, Pertussis (DTaP)		DTaP	DTaP	DTaP		DTaP	by	DTaP					
Required for for school	Poliovirus (Polio) (IPV)		IPV	IPV	IPV			-dat	IPV					
R Required f	Measles, Mumps, Rubella (MMR)					MMR		up-to	MMR					
Req	Varicella (Chicken pox)1					Varicella		Children should be	hildren should be up-to-date	hildren should be	Varicella			
	Tetanus, Diphtheria, Pertussis (Tdap)										Children shoul		Tdap	
*	Meningococcal ACWY (MCV4) ²											Children		MCV4
	Meningococcal B (MenB) ³										MenB 2 doses, ages 16-18			
q	Hepatitis A (HepA)					HepA	HepA							
mended	Rotavirus (RV)		RV	RV										
ecomm	Human Papillomavirus (HPV)									HPV 2 or 3 doses ⁴				
2	Influenza				Influenza				Every flu sea	son				

- ¹ Vaccine or documentation of history of disease.
- ² Recommended for all. Required only for residential students entering 7th grade and newly enrolled in 8-12.
- Precommendation for MenB vaccine is based on clinical discretion. Beginning at age 16, two doses at least one month apart.
- figou start the series before age 15, only 2 doses are recommended. If you start after age 15 or are immunocompromised, then 3 doses are recommended.

Vermont's immunization schedule is compatible with the current recommendations of the Centers for Disease Control and Prevention (CDC).

For more information, contact the Vermont Department of Health Immunization Program:

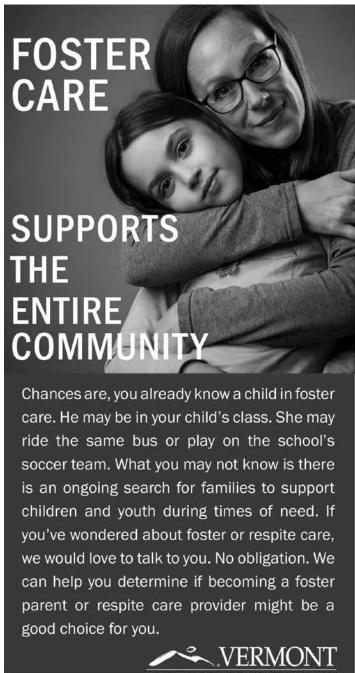
Phone: 802-863-7638

toll free (in VT): 800-640-4374

website: Health Vermont.gov











FAMILY SERVICES DIVISION

fostercare.vt.gov

Covid 19 and the Family

hildren and teens have been impacted significantly by the Covid 19 pandemic. They could not always go to school or see their friends and family members. Wearing masks, though so important for safety, was a detriment for social interactions with peers and teachers. Also, lots of parents could not always work, making access to money, food, and shelter unstable. Many children and teens found themselves feeling that their future was uncertain. At times, overly stressed parents and caregivers found themselves taking out their own feelings of helplessness out on their children and teens. It has been a very hard time for a great number of families.

Children may feel anxious being around other children and adults, some of whom are wearing masks and others who may not be wearing masks. Teens may feel awkward and unsure how to behave with peers, having mainly "hung out" online and not in person.

The pandemic also necessitated children and teens having a lot of access to and time on computers/screens of all sorts. This access may not have come with much supervision. Online predators or older children and youth may have taken advantage of others who are younger, or even peers. They may have convinced and pressured them to send naked or partially naked pictures which then become leverage for further harm.

It is vital that we as parents, grandparents, teachers, childcare, and afterschool providers pay attention to and look over the messaging our children and teens are involved in with their electronic devices, as well as paying attention to their stress levels. Are they okay? Are they nervous, anxious, angry, tired, or sad? Have they developed eating issues? Do they seem to be afraid of others or unable to concentrate? Are they self-harming/"cutting", or are they having trouble sleeping? Are they wearing very baggy clothes, or clothes that seem inappropriate for their age? Very young children who have been sexually abused may masturbate in public and/or try to engage other children in sex play. Reactions to trauma can take many forms and look different in different children and teens.

Take time with children and teens in your care; it is something you will never regret prioritizing, as limited as time can be... Let them know you are there for them and are open to listening to whatever they want to talk about. Some may open up quickly, while many will not. Always keep good boundaries and do not assume a hug will be welcome or comfortable. Always ask before you touch.

It may take many months and even years before we fully understand the impact this pandemic has had on children and teens. That said, we can each make a big difference in how well and how soon children and teens who have been harmed will recover by demonstrating our care for them.

For support, contact the Vermont Parents Helpline at 1 800 CHILDREN. To report the suspicion of child abuse and/or neglect call the Vermont Department for Children and Families Central Report Line at 1 800 649 5285.

— Linda E Johnson Prevent Child Abuse Vermont



Dealing With Stress

Being a parent is the most demanding job in the world, yet most of us train "on the job." When things are going well, savor the moment. Give your child hugs and plenty of praise. Be generous with pats on the back for yourself and the other adults in your life, and don't be afraid to admit mistakes — your child will respect your honesty.

ometimes things will not go well. You may feel stressed, angry and overwhelmed. The way you deal with these times is important. Even young children can be helped to understand how you're feeling if you tell them. Tension relievers can help. Try some of these:

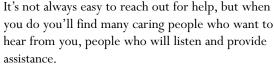
- Count to ten. Go to another room for a few minutes. If your child is an infant or toddler, put him in a safe place first.
- Lie on the couch, put your feet up, and place a cool cloth on your eyes or forehead. Take a couple of deep breaths and think of a peaceful scene. Lie there for at least five minutes.
- Call someone who cares about you and understands what you're going through. Tell what's bothering you and get the support you need.
- If your children take naps, use that quiet time to pamper yourself. Take a bubble bath, read a book or listen to soothing music with your eyes closed.
- Change your daily routine. Take a walk, visit a friend, watch a special program on television.
- Do something physical. Physical activity is good for you and your children. It lets off steam, and often it's free.

Knowing When to Ask for Help

These tension relievers aren't enough for many people. They work hard to control their emotions, but sometimes they feel they can't stand the frustration any longer. This doesn't make them bad parents. The fact that they ask for help is a sign of good sense. If you can answer, "Yes" to any of these questions, you too may benefit from some help from outside of your family:

- Do you feel as though you take your frustrations out on your kids?
- Do you feel out of control more than you like?
- Do you feel overwhelmed and see no way out?
- Do you strike out either physically or verbally when you're angry with your children?

- Do you feel as if your children misbehave on purpose?
- Are you frustrated because your children don't listen to you?
- Do you feel as if you pick on a particular child?
- Do you feel that your children rarely do what you expect of them?
- Do you feel as if you can't talk to your kids?





Throughout Vermont there are services that offer support for families. The staff of these agencies are trained and experienced in the kinds of problems families share, and nothing you tell them will be a surprise. Painful relationships happen in families of all social and economic groups, but they can be helped. If the frustration level of you or someone

in your family is reaching a danger level, contact one or more agencies listed below. Help is available and often it's free.

See your telephone directory or the resource directory at the back of this booklet for the following:

- Social & Rehabilitation Services (Department for Children and Families)
- Mental Health
- Family Services
- Circle of Parents
- Vermont Network Against Domestic Violence & Sexual Assault
- Parent/Child or Family Centers
- United Ways
- Church, Synagogue, or Mosque
- 211





- · Emotional & behavioral health
- Substance use
- Developmental services

Help is Available; Call Toll-Free Now

Brattleboro area: (855) 220-9428 Springfield area: (855) 220-9429 Hartford area: (855) 220-9430

Offering compassionate health care services that are responsive to your needs, since 1967.

www.hcrs.org



$Vermont\,Catholic\,Charities, Inc.$

www.vermontcatholic.org

S. Burlington Rutland 55 Joy Drive 1 Scale Ave., Suite 209 (802) 658-6111 (802) 773-3379

(802) 658-6111 (802) 773-3379

Over 80 years of support to individuals, families, couples and communities.

- · Residential Care Homes
- Emergency Aid
- Counseling Services
- Denture Program
- · Prison Ministry
- · Post Adoption Services
- Community Grants
- · Crisis Pregnancy Services



American Academy of Pediatrics



DEDICATED TO THE HEALTH OF ALL CHILDREN™

www.aap.org

Vermont Chapter

Part of our mission is to provide a medical home to all children in Vermont age 0 to 21 years. Seeing your children thrive is our greatest happiness.

www.aapvt.org

A Little First Aid

Parents can care for many emergencies at home. These include: minor cuts, bruises and scrapes. An approved First Aid course will give you important information on how to manage these problems, as well as more serious emergencies.

What are some of the serious emergencies you might encounter?

These are some of the emergencies and guidelines to follow until help arrives:

Severe Bleeding: Apply direct pressure over the bleeding area with a towel or large bandage. This will usually stop the bleeding. Call for help.

Seizure: Place the child on his/her side. Do not force anything between the child's teeth. Call for help.

Falls: Do not move the child:

- 1) if he is unconscious,
- 2) complains of neck or back pain, or
- 3) has broken or dislocated a bone. Call for help.

Burns: Minor burns can be treated with cool compresses, then an antibacterial ointment and dressing. Do not use butter or oils on burns. If the burn causes blistering or charring or if the burn involves the palms of the hands, soles of the feet, face, or genital area, your child should see a physician immediately. Your local emergency medical services at your nearest hospital should be called for large burns, burns associated with house fires and for smoke inhalation.

Who to call if your child is sick or injured:

 Call 911 or your local emergency number first if you are concerned that your child's life may be in danger or if your child is seriously hurt.

Examples:

Difficulty breathing Convulsion
Fall from height Unconscious
Severe bleeding Car Crash

 Call your family physician or pediatrician first if you are concerned about your child's health.

Examples:

Vomiting and/or diarrhea

Persistent fever

 Minor injuries can be taken directly to the emergency department.

Examples:

Cuts and sprains

 Consult your family physician or pediatrician for more specific guidelines.

REMEMBER! If in doubt, call the emergency number.

IMPORTANT PHONE NUMBERS:

EMERGENCY

Pediatrician/Family Physician

Poison Information

Hospital

Emergency Department

Partners in Teamwork in Vermont

Vermont Agency of Human ServicesDepartment of Health Emergency Medical Services For Children 131 Main Street, P.O. Box 70 Burlington, VT 05402 (802) 863-7310 1-800-244-0911 (VT)

Knowing What to Expect:

Toddlers

Toddlers: 18 Months-3 Years

This is the age when babies first realize that they are separate from their mother. More than anything else, they want to establish their independence to do things themselves. That's why they say "NO!" so often when asked to do something. Such negativism doesn't mean they don't love you; they just want to practice making decisions. Sharing and toilet training are two skills that need practice during this period.

- As children get older, offer them choices whenever possible.
 Let them pick one of two shirts, for example. Such choices give them a chance to make decisions without having to fight with you.
- Sharing is a hard thing to learn. Verbal praise for the times
 when they do share teaches more quickly and kindly
 than other methods. Avoid "ordering" children to share.
 Encourage children to put special things away that they
 do not wish to share.
- Not all babies mature at the same rate and toilet training is a matter of physical readiness. Ask your doctor for help in deciding when your child will be ready.
- This is the age when all children need a "guardian angel."

Such new independence, coupled with natural curiosity about the world, demands an older, wiser person be with them at all times. Parents of toddlers must have invented the words "taking care". Taking care to avoid falls down stairs or playground heights, taking care to prevent poisoning, drowning, fires, being hit by vehicles, and taking care to make home and yard as child-safe as possible is serious work. Parents can also rely on other responsible caretakers for toddlers when much deserved breaks to heal parent stresses and anxieties are needed.

Self-Care for Parents

As children begin exploring your house, putting dangerous things out of baby's reach may save your sanity, as well as his. Find ways of relieving stress, such as physical exercise, hobbies, reading, sewing, doing your nails, and talking to friends and relatives. Consider joining a parent support group.

Books

The Magic Years- Understanding and Handling the Problems of Early Childhood, by Selma H. Charles

How to Raise a Human Being-A Parent's Guide to Emotional Health from Infancy Through Adolescence, by Dr. Lee Salk

What To Do When There's Nothing To Do, by Elizabeth Gregg and Boston Children's Medical Center staff

Golden Tips

Ways to Make Shopping with Children Easier

- Plan shopping trips when children are not tired or hungry. Go when you are rested, as well as when the child is rested. Avoid waiting until the end of a tiring day.
- Discuss the rules before entering the store. "When we leave, you can select a package of ______ if you remember the rules."
- Bring a nutritious snack for your child to eat during the shopping trip (raisins, cutup apples, nuts, etc.)



- Bring a favorite blanket, toy or book from home to help make him feel secure.
- Give the child a responsibility. (Help select the hardest apples, find the cheapest green beans, match the coupons with the labels).
- 6. Select a secret word or signal that you can both use to get the immediate attention of the other.
- 7. Don't let the child out of your sight. Hold hands. Let him hold onto or help steer the grocery cart.
- 8. Reinforce appropriate behavior. Talk with him, play with him, engage him in the decision making process. Encourage him to talk, watch, listen, and think.
- 9. Make a game of it. "Do you remember what animal bacon comes from? What cereal can you see in a purple box? Find the peas in the red can, etc."
- 10. Play "I see something" in the check-out lane and have the children guess what you see; find the things in an aisle that are red, in cans, are for eating, are not for eating, etc.
- 11. Sing quiet songs together while rolling the cart, encouraging him to chime in on verses he knows; make a silly song about spinach; while waiting in line tell your child's favorite story.
- Consider swapping with someone you trust who will watch your child while you shop.

Advocates For Children, Box 3316, Auburn, ME 04210 (207) 783-3990

Feeding Problems

Feeding and eating times can be happy times. Often toddlers go through a stage of saying "no" to everything. This can make mealtime frustrating and upsetting.

Here are some suggestions that have worked for some parents:

- Kids first learn to feed themselves by using their hands.
 Encourage finger foods by cutting food into strips and small pieces. Use small portions.
- Because learning to eat may be messy, cover the floor with a paper or cloth. Ignore the mess.
- Unbreakable bowl-shaped dishes and short-handled spoons with a wide mouth work well. Children will learn to use a fork later.
- Children who play with their food probably aren't hungry and should be allowed to leave the table. Never force children to eat or "clean their plate." They will eat when they are hungry.

- Some children learn through imitation. Letting them eat with the family is a good opportunity for them to learn table skills.
- Before mealtime, provide some quiet play activity. It's difficult to get an excited child to settle down to eat.
- If there is some food your toddler doesn't like, don't be concerned. No one food is required for good health. Reintroduce the food later.
- Kids' appetites change quickly. After one year of age, a child's appetite decreases. From then on, a child may be very hungry one day and only a little hungry the next. Be patient.
- Get kids off to a good start. Offer them a variety of foods and praise them often. Try to make meal times happy times.



Healthy Sexual Development of Children

Sexuality is a part of our lives from the very beginning and is a normal part of growing up. Children begin to learn about sexuality by watching and listening to others and from their own exploration.

ealthy sexual development is nurtured when parents, childcare providers, and teachers understand that sexuality is a natural part of human growth and development. Children learn about their bodies from birth on and parents and other caring adults can nurture children to have a positive body image early. Positive comments about a child's physical appearance and abilities during childhood are crucial to healthy sexual development. These early feelings about one's body last throughout life. Adults can help by reflecting on the messages they received about sexuality as children. For example, some of us were not encouraged to discuss sex at all with our parents and we tried to understand what we saw in movies, on television and in other places without the benefit of our parents' support. The fact that we could not discuss sexuality gave some of us the message that it might be dirty or shameful, although we didn't know why. Some of us had parents who were more open with us as we were growing up and helped us make sense of some of the things we heard our friends say (whether accurate or not) about what caused pregnancy. Some parents talked to us about the sexual scenes we saw on television or at the movies to give us more information. Some of us were sexually abused as children, which made us feel scared and confused about sexuality and how it is connected to love.

Once we have reflected on our own childhood and how we learned about sexuality, it is easier to decide what kinds of messages we want our own children to have about sexuality. No one wants their child to be afraid and confused. We can give children the right information at the right age so that they will feel good about their bodies and know that they can depend on parents and other caring adults to discuss their questions about sexuality. Sexuality is a big word with a long meaning. The meaning of sexuality includes:

- How you feel about your body
- Understanding your biology and knowing anatomically correct names for all body parts
- · Feeling good about your gender identity and gender expression which can be different for people in different countries, cultures, religions, and even families;
- The need we all have to belong, to be loved, held, and touched:
- The way we communicate our attraction to, or affection for,
- Our attraction to other people and our desire to be with others in a sexual way;
- Our values and beliefs about sex, sexuality, and relationships.

Children do not all develop in the same way sexually and that is also natural. Children will be influenced by their family's values, their ethnic background, the culture they live in, the religion they are being taught, and by their friends. It is normal for children to explore every part of their bodies and they are naturally curious about others' bodies. At each stage of development, children will engage in sexual behaviors that are expected. At each stage, parents will need to give children certain information.

Infants and toddlers (0-2 Years)

- Babies feel secure and begin to develop healthy feelings about themselves when they are held, touched, fed, diapered, and comforted when they cry. They need people to speak to them in a loving way and look into their eyes. Newborn babies can only see clearly a foot or two in front of them so we have to get close!
- Babies and toddlers will explore their bodies by touching all their parts. They are quick to learn that touching their private parts feels good. They will know that the good feelings are natural as long as adults are calm when children touch themselves.
- · Name all parts of their body as they discover them. ("That is your nose," "that is your leg," "that is your vulva or vagina/ penis," "that is your ear.") This sends a positive message that all body parts are good and that adults are comfortable taking about sexuality.

Preschool Children (3-4 Years)

- Adults need to explain to toddlers that touching their own vulva / vagina or penis is a private thing – it can take a while for a child to understand the difference between private and public. You could say, "I see you touching your vulva/penis, that is a private thing to do and this is a public place."
- Teach children that our private parts are special, and we keep them covered in public places. Give them the message that small children sometimes need help washing and wiping their private parts, and that is ok. Also let them know that other children and grown-ups do not need help from children with their private parts. Help children to feel safe by supporting them when they do not want to be touched. Pressuring them to kiss or hug others is not recommended. Remember that you want them to know that anyone can say "no" to touching and that touching is never a secret.
- Teach children that we do not touch others who do not want to be touched.
- Help children to identify what they are feeling mad, happy, sad. If they don't know what they are feeling, we call that mixedup or confused.

Learning More:

Healthy Sexual Development of Children

- Encourage them to come to you no matter what they are feeling. Help them identify other adults they can talk to when you are not available.
- Remember that their curiosity about their own bodies and that of others is very expected and normal. Children will want to look at other children's private parts and may play games that may include removing clothes. Always stay calm, acknowledge their curiosity, teach them that private parts are kept private, and give them other ways to explore their curiosity. For example, you can get children's books that have pictures of all body parts or purchase dolls that include genitals.
- Answer their questions about sexuality simply, briefly, and at the level they can understand. There is a great method to use, called the LAST method:
 - L is for listen. The question may be "how did I get out of Mommy's belly?" from your five-year-old.
 - A is for ask, which means to ask the question back. For example, "that is a really good question. How do you think you got out of Mommy's belly?" This may give you more information about why they are asking and also will tell you what they think they know already.
 - **S is for sort.** Think about the message you want to give the child. A five-year-old may need more information than a three-year-old. You want to give a brief answer that is satisfactory to the child. Why? Because you want your children to rely on you for answers about such important questions rather than their friends or TV. ALWAYS give correct information. Your honest answers will build their trust in you. They will keep coming to you with questions as long as you take the time to listen and discuss with them.
 - T is for talk. For example, "When you were ready to come out, Mommy went to the hospital and the Doctor helped get you out." If the child is not satisfied and wants to know more, there will be more questions. Let their questions guide you you know your child best so trust your own judgment about how much you can say.

Early Elementary (5-8 Years)

- Continue to teach the messages we discussed for younger children. Now you will want to encourage your children more to come to you with any questions about their bodies or sexuality.
- Children this age become more sensitive to sex differences and show a strong interest in gender roles. They want to play with same sex friends and play at being grown up boys and girls. Their questions about sexuality, including where babies come from, pregnancy, birth, etc. will continue and become more in-depth.
- Remember to encourage a good feeling about bodies bodies are all different and good just the way they are.

Pre to Early Adolescence (9-12 Years)

- Puberty may be starting at this age, even without the outward physical signs. Many children this age feel awkward and wonder "Am I normal?" Sexual feelings may start to be strong, and youth try to understand where the feelings come from and what to do with these feelings.
- Friends their own age are becoming more important to them, and they want to fit in and belong. They begin to experience romantic attraction and may know their sexual orientation. They may have romantic and sexual fantasies and will use sexual language to explore the adult world.
- Talk to your child about the changes young people experience
 with puberty. This includes the growth of body hair, breast
 development, vaginal lubrication, penis/testicle growth,
 erections, wet dreams, hygiene, and skin changes. Puberty
 takes place over time and each person is unique. Some
 experience changes quickly and others more slowly. Discuss
 the effects of hormones with youth.
- Discuss what intercourse is and what responsibilities and risks are involved.
- Talk about the how to honor and respect other's feelings and wishes in relationships.

Adolescents (13-18 Years)

- This continues to be an intense period of growth. "Who am
 I?" is the big question and they may try on different identities,
 including sexual preference. Romantic relationships may develop
 because they feel sexually attracted to others. Adolescents may
 masturbate to orgasm and may try intercourse.
- Continue to have discussions with your teenager about sexuality, including the need to behave responsibly. Talk about respect, acceptance, and trust in all relationships and the role that sexuality plays.
- Adolescents need to know about sexually transmitted diseases, the risk of pregnancy, and how to protect themselves from disease and pregnancy. Call Planned Parenthood or your pediatrician for information.
- Empower youth to communicate what they are comfortable
 doing and when they are uncomfortable about something, including about touch. Encourage them to talk to you if anyone ever
 pressures them. Discuss their responsibility to respect the wishes
 of others. Talk about the difference between a healthy and an
 unhealthy romantic relationship.
- They are often interested in current music and movies, etc. so talk to them about body image, gender roles, and stereotypes. Remember that although adolescents naturally want to be more independent, their brains are still maturing, and they depend on you for guidance. Studies show that teenagers care very much about what their parents think and want their help.

For more information about sexual development, talk to your pediatrician, a child psychologist, or call PCAVT at 1-800-CHILDREN.

Keeping Children Safe from Lead Poisoning

There is no safe level of lead in the body. A child can be hurt by lead and still look healthy. Lead in the body can hurt the brain, kidneys, and nervous system. The way to find out if your child has been exposed to lead is a blood lead test. Your child should have a blood lead test at age 1 and again at age 2.

Prevention

In Vermont, most lead poisoning comes from eating invisible lead dust. Peeling and chipping paint creates this lead dust. The dust clings to fingers and objects that children normally put in their mouths. Lead was banned in house paint in 1978. Houses built before 1978 may have lead paint.

If you are a tenant in a house built before 1978, your landlord must look for chipping and peeling paint and fix it in a safe way. You can also help prevent lead poisoning by maintaining your house in good condition, cleaning in a lead-safe way, and eating healthy foods.

Maintain

- · Check for chipping, peeling, cracked, or disturbed paint
- Block children's access to chipping, peeling, cracked, or disturbed paint until it is repaired
- · Install window well inserts to provide a smooth cleaning surface
- Use lead-safe work practices such as wet sanding and wet scraping
- Do not use a belt sander or heat gun.
 Do not dry scrape or dry sand

Clean

- Use only a vacuum with a HEPA filter, and vacuum slowly
- Wet mop floors instead of sweeping
- Use disposable towels to wet clean window sills and other surfaces
- Leave shoes at the door to prevent tracking soil that contains lead into the house
- Wash children's toys often to remove invisible lead dust

Eat Healthy

- Serve children fruits, vegetables, and dairy products as well as iron-rich foods
- · Plant vegetable and other food gardens in lead-free soil
- · Run water until cold for cooking, drinking, and making formula
- · Wash children's hands often, especially before meals and naps

 Serve snacks and meals to children at the table or in their highchairs

Other Sources

Children can get lead poisoning from sources other than lead paint. There may be lead in soil or in water. Many products may contain lead. Examples are keys, glazed pottery, children's jewelry, toys made in other countries, artist's paints, bullets, fishing sinkers, antique furniture, and imported candy (especially from Mexico). Keep children away from products with lead.

- Keep children from playing in bare soil near roadways and along the side of older houses
- Do not let children play with metal keys
- · Do not store food in open cans or pottery
- Beware of dangers with sports/hobbies such as reloading shells or making stained glass
- Be aware of products that have been recalled by the Consumer Product Safety Commission

To keep track of lead hazards in many products, check with the Consumer Product Safety Commission regularly for recalled items. You can check at www.cpsc.gov.

Call 1-800-439-8550 for answers to your questions about lead.

The Vermont Department of Health Childhood Lead Poisoning Prevention Program



Toilet Training: When and How?

Most girls are ready for toilet training at age 2, most boys at age $2\frac{1}{2}$. Put a potty chair in the bathroom a few days before you're ready to try toilet training so the child can get used to it being there. When you change your toddler's diapers, talk to her about why you are changing the diaper: "Tanya went poop, went potty, or had a BM." "Sarah went peepee or weewee in the diaper," so children can learn to say words that let you know they need to go to the bathroom. Some children pull at their diapers or your hand or clothes to let you know they need to go. At this age, dressing them in loose fitting training pants helps so they can pull them on and off easily.

ake the child to the bathroom each time she wants to go. Do not insist she stay long, or "do" anything. Do not give her toys to play with. Sit with the child the first few times. After that, leave for short periods of time and come back until she is used to going to the bathroom on her own. Praise the child for success. Do not punish for "accidents."

You may feel anxious and frustrated if the child isn't toilet trained quickly. The truth is you may be ready for the child to be out of diapers before the child is. Be patient. The child doesn't hate you. Not all 2 or $2\frac{1}{2}$ year olds are ready to be potty trained. If your child isn't interested in potty training, put the chair away and try again in a few weeks.

About 20% of children still have problems staying dry even at age six. This behavior should not be considered disobedient or unusual. Children who wet their pants usually do it because their attention is on something else. Be patient. Compliment them for things they do well. Hugs and praise for success work best.

1987 Jacy Showers, Ed.D., Director, Ohio Research Institute on Child Abuse Prevention

Distribution By: League Against Child Abuse Ohio Chapter, Prevent Child Abuse America, 615 Copeland Mill Road, Suite 1H, Websterville, Ohio 43081



Child Care

For parents, the decision about who will care for your children during the time you are away is a major one. Where your child spends the day is just as important as where you work. The beliefs your child forms about life during the time he or she is in child care will influence the kind of person he or she grows up to be. There are a few steps you can take when looking for childcare. These will help you find the kind of person and the place you really want.

First Ask Yourself a Few Questions

- Do you have a preference for home-based or center based care?
- Does your schedule or location make one type of care most suitable?
- What kind of program would best suit your child's needs?
- What have your previous experiences with child care been?

Find Out What Kind of Care Exists in your Area

- Ask other parents. Check bulletin boards at the local library, pediatrician's office, stores, or community centers.
- Call your local child care information service or resource and referral agency.

Child Care Resource and Referral Agencies are community based, not-for-profit agencies. Referral specialists help parents find child-care by giving them information about people and programs that are registered or licensed by the State of Vermont. You can talk to them about your questions and concerns and about how to look for the kind of care you really want. They can give you names of homes or centers that have current openings. Each agency has its own fee scale for the referral service. However, there is no fee for families at a certain income level and referral specialists have information about requesting assistance to pay for childcare through the state's Child Care Subsidy Program.

Check to Make Sure the Program is Reputable

- State licensing agencies, child care information services, and resource and referral agencies can give you information on how to find out if the provider or program has had any past complaints.
- Talk with other parents who have used the provider.
- Learn about a center's hiring policies and practices and find out what kind of training and experience each caregiver or teacher has had.

Ask Questions Over the Phone to Save Interview Time

- Do you have openings for the age of my child and the times I need care?
- Are you flexible about pick-up and drop-off times?
- Do you serve meals and snacks? Do you participate with the Child Care Food Program?
- What are your rates? Do you accept payment through the state's Child Care Subsidy Program?
- Do you or any household members smoke?

continued on page 41



Child Care, continued

Visit Homes and Centers

- Ask if your children will fit the composition of the group.
- Observe how your child might fit in with the group.
- Notice and ask about how many children there are per staff member. Young children especially benefit from having a consistent caregiver.
- Ask if there is a handbook or contract which discusses policies (sick and vacation).

Think About Safety

- Be sure that you have the right to drop in and visit the program at any time.
- Make sure that you are informed about every outing in advance. Never give blanket permission to take your child off the premises.
- Be sure that your child care center only releases your child to people with advanced written permission from you. Make sure the program knows who will pick up your child on any given day.

Other Sources of Help

- 211 has a toll-free number you can call anytime for help with parenting issues. You can reach them at 211.
- For information on services for young children with disabilities, call the Vermont Family Network toll-free at 1-800-870-6758.
- The Child Care Consumer Concern Line, 1-800-649-2642, is a consumer education clearinghouse for information on regulations, becoming registered or licensed, and learning about substantiated child care complaints.

To Learn More

Portions of the above appear in a booklet entitled Child Care and You: How to Find and Keep Quality Care, written by Andrea Van Hoven, Child Care Resource & Referral Center, Inc. You can request a copy of this booklet by calling the resource and referral agency nearest you (see the Resource by County portion of this directory) or by contacting the Vermont Agency of Human Services, Department for Children & Families, Child Development Division, 103 So. Main Street, Waterbury, Vermont 05676 (1-800-649-2642).





Single Parenting

No one ever said being a parent was easy, and that goes double for single parents. As a single parent, knowing that you alone are responsible for your children's well being can be overwhelming. As one single parent put it, "You have to accept that everything is going to be harder." With no one to back you up when firmness is needed or to consult with on tough decisions, you have to rely entirely on yourself. But the gains in self-confidence from doing exactly that are extremely rewarding.

inding good, reliable child care resources, especially for such times as after-school, school vacations and when a child is sick, are important needs for single parents. Even though an increasing number of children live with only one parent, schools still seem to assume a traditional two parent family, with one parent able to be at home when needed. Because single parents are apt to feel "different," they may be apologetic about speaking up about their child's needs. The more you are involved in your child's school, the more helpful the school will be able to be.

Children learn how to be an adult by identifying with persons whom they admire and look up to. Making sure your child has one or more role models of the same sex as the non-custodial parent, such as a friend, neighbor, or relative with whom your child is in

regular contact, will be an important way to help your child grow into a loving, responsible adult.

There may be times when you will feel sad, confused, or angry. Do not feel that you have to hide these feelings from your child. Your child can cope much better if she knows how you are feeling, as long as your feelings are stated honestly and without attempting to hold someone else responsible for them.

You may feel that, because you aren't sharing childrearing with another person, you aren't entitled to private time away from the children. However, it's important that you be good to yourself and arrange for time to pursue your own interests. You'll be better off and so will your children.

Make use of the many resources in your community that are there to help, most of which are free. Don't hesitate to seek outside professional help when you or your child need it.

Getting together with other single parents in your area on a regular basis for mutual support and information sharing is helpful. Any of the resources listed in the back of this book under "Parent Education and Support" can help you locate or start such a group.

Raising children is both a positive and a challenging experience for all parents. Remember that no one has a perfect childhood and

our job as parents is to just do our best.

The fact is, it's probably the toughest job you will ever have and sometimes it can be pretty over-whelming. Your most important challenge is to accept your child for who she is - an individual, different from you and all other children. By accepting this challenge, you are celebrating her unique and special personality.

Alice Blachly, Consumer Affairs Coordinator, Ben & Jerry's Homemade, Inc.



Learning More:

Raising Your Kin

What's Happening

o matter why or how they came to live with you, your relative's children will benefit from being in your home. When children cannot be with their parents, living with a family member may provide:

- Fewer moves from place to place
- The comfort of a familiar language, culture, and family history
- A chance to stay with siblings
- · More contact with their parents, depending on the situation

What You Might Be Seeing

Despite these benefits, the children will face some unique challenges:

- They may feel insecure and unsure about how long they will be with you.
- They may act out or challenge you.
- They will miss their parents.
- They may be anxious or depressed.
- They may seem young or act too old for their ages.



Remember:

Parenting a relative's child brings special challenges and special joys. Do not hesitate to ask for help or seek services in your community for yourself and your children.

What You Can Do

It will take time for your relative's children to feel safe and secure in their new home with you. You can encourage these good feelings in a number of ways:

- Set up a daily routine of mealtimes, bedtime, and other activities.
- Help the children feel "at home" by creating a space just for them. Allow them to bring comfort items from home, such as bedding, stuffed animals, and photos or posters.
- · Talk to the children and listen when they talk to you.
- Set up a few rules and explain your expectations. Then, enforce the rules consistently.
- Reward positive behavior. When children make mistakes, focus on teaching rather than punishing.
- Be as involved with their school as you can, and encourage the children to participate in school activities.

This is a big job, and you may need help from your community. Here are some suggestions:

- Help with housing or other bills, clothing, or school supplies may be available in your community to help you meet the children's needs.
- Join or start a support group in your neighborhood.
 Often there are local kinship caregivers support groups.
 Call 1-800-CHILDREN or 211.
- Ask for help and referrals from a community of faith leader, a school counselor, or a social services agency.
- If necessary, get professional help to address any special needs your relative's children may have, such as medical care, mental health care, or special education. Use respite care, if it is available.

Oral Health

A Family Affair...

hildren's oral health begins with parent's oral health. Cavity causing germs love diets rich in carbohydrates. The germs make an acid and the acid dissolves the tooth enamel which leaves a cavity. Carbohydrates are in many processed foods, including fruit juice, flavored waters, sport drinks, crackers, and granola bars. Tap water, cheese, and fresh vegetables make great snack choices. The idea is to have only 4-5 carbohydrate snacks or meals per day. Grazing or sipping on a sugar-loaded food is tough on teeth.

We are not born with those cavity-causing germs. Caregivers who have high numbers of those germs are more likely to transfer those to their children at an early age. That may cause toddlers to be at higher risk for early childhood cavities. The oral health basics are: Brush 2x daily, floss once daily, eat sugar-free snacks, and go for regular preventive dental services with your children.



Getting A Good Start

Avoid putting your child to bed with a bottle of milk or juice. Nursing tends to be less of a cause for tooth decay until children are taking in other kinds of carbohydrates. Begin cleaning the teeth as soon as they start coming in. Initially, a gauze or clean cloth is fine. Switch to a toothbrush when molars are in. When your dentist recommends using a fluoride toothpaste, only use a tiny bit. Your child may graduate to a pea-size amount of toothpaste when you are sure they can spit out the excess. Continue to help children with brushing until they are able to do the job. Usually that is at age 7yrs; and even then, children may need supervision.

When Teeth Come In...

At birth, the baby teeth are present below the gums. Some children are born with baby teeth while other children may not have a tooth erupt until age one year. The timing and order is not important. But, cleaning starts as soon as the teeth come in. Usually by 28 months, all of the primary teeth are present. Some of the permanent teeth start to develop between birth and six months, while others start coming in to develop at two to three years old. The permanent teeth begin to come through emerge into the mouth at around age six years.

Dental Problems

Tooth trauma is common as the toddlers increase their activities and become active. Little chips are usually okay, but see the dentist when children have displaced a tooth or a tooth is very loose. Sometimes tooth trauma can cause a tooth to turn gray. If a gray tooth becomes sensitive to touch or there is swelling in the gum tissue, see the dentist. For bleeding from the mouth, a little blood mixed with saliva can look like a lot of blood. Try wiping the wound to how serious the problem is. Often a little direct pressure can be a fix. For significant bleeding, go to the ER for help.

Dental Home

The Academy of Pediatric Dentistry and the Academy of Pediatrics recommends seeking that first dental visit within 6 months of the first tooth coming through, generally at age one year. The goal is to establish a dental home for good oral health care, just like your pediatrician provides the medical home. Your dentist can assess the risk for tooth decay and help to initiate preventive care. Your dentist is your best resource for trauma, infection, or just everyday questions.

Preschool & Early Education for Your Family

High quality early care and education for children ages birth to 5 years



Classroom centers, Home-Visiting, and enrolled play groups for infants and toddlers


Available throughout the year in Chittenden, Addison, Franklin and Grand Isle Counties

Apply now!

Enrollment opportunities vary by site. Income eligibility may apply.



802 752 9397 | apply-cvhs@cvoeo.org champlainvalleyheadstart.org





VERMONT FOODS

LOCAL PRODUCE

GROCERY & BULK GOODS

WINE & BEER

Open 7 Days 8am-7pm **Washington Street** 388-7276 middlebury.coop







Fred V. Peet, Esq.

55 Patchen Road South Burlington, VT 05403

Phone: 802-860-4767 Toll Free: 800-683-3903 Fax: 802-860-2822 Email: fpeet@peetlaw.com Web: www.peetlaw.com

Vermont's Real Estate Law Source

Vermont is a charitable, year-round home and school serving children in need from around the Northeast. We serve boys and girls, ages 5-15 who are affected by tragedy, and social or economic hardship.

PO Box 127 Westminster, VT 05158 | (802) 721-6925 | helpkhkids.org

Food Allergies

Managing Food Allergies – a Parent's Perspective

hether you are a parent, someone who cares for children professionally, or you're a favorite aunt or uncle, you know that with children around, you look at things differently. Everywhere you turn, ordinary objects can become dangerous objects.

For my daughter, the ordinary object was food. And this discovery started our family on a journey of learning. We realized our daughter was allergic to peanuts on October 16, 2006, after her first birthday, and the way we found out was typical of how many parents find out. I shared a bite of peanut butter ice cream with her and a few hours later we were in the emergency room, my daughter covered in hives and struggling to breathe. We had done what her pediatrician recommended, which was to wait until age one before introducing peanuts into her diet, and yet this did not prevent an allergic reaction. We immediately had to make it a priority to learn all that we could about food allergies. We turned to the internet, bought books, started reading every label on the foods we bought, and made an appointment with an allergist.

According to the Food Allergy Research & Education website, http://www.foodallergy.org, one in 13 children in the United States currently has a food allergy. The top eight food allergies are: wheat, eggs, milk, soy, tree nuts, peanuts, fish and shellfish. The danger of allergies is that they trigger an immune system response in the body, with symptoms ranging from mild to severe, from hives and itching to wheezing and trouble breathing.

If you suspect or are concerned that your child has a food allergy, discuss this with your child's pediatrician. If your child has been diagnosed with one, here are some things we have learned:

- www.foodallergy.org and www.allergyasthmanetwork.or are reputable websites to start your research.
- United States food labeling laws require companies to list in the ingredient section the presence of any of the top eight allergens. Read all labels every single time.
- If your child is school age, or will be soon, you'll want to familiarize yourself with Section 504 of the Rehabilitation Act of 1973.
- Find an allergist.
- Restaurant owners, chefs and servers are now more knowledgeable about food allergies than ever before.
- The more you know about your child's allergy, the better advocate you will be.

Raising a child with life-threatening food allergies is scary. It's scarier for your child, however, which confirms why, as adults, it is our responsibility to do all we can to keep our children safe.

I wish for you all to have healthy and allergy-free children, but if your child does develop food allergies, rest assured that there are resources, supports and experts available to you.

— Beth Hoffman

Healthy Relationships Project Director, Prevent Child Abuse Vermont



Knowing What to Expect: Preschoolers

Preschoolers: 3-5 Years

Lots of learning takes place at this stage, and the questions they ask seem endless. It's important to answer as well as you can in short simple sentences, and to remember that they need to have time and space to be active. Fears, showing off and using "bad words" are typical during this phase.

- Simple wooden puzzles, blocks, fat crayons and large paper will help develop coordination and prepare them for school.
- Nightlights and stuffed animals to cuddle help with night fears, which are normal as imaginations develop.
- Let your child help with simple household jobs and praise what she is able to do.
- Ignore "bad words." Work hard at not laughing or giving any attention to your child's behavior.

Self-Care for Parents

As your parenting skills are developing, so are your children's social skills. Try a mother's morning out program at a local church, parent child or family center to give both of you a break.



Books

Sensitive Parenting, by Katharine Kersey

The Black Child-A Parent's Guide to Raising Happy and Healthy Children, by Phyllis Harrison-Ross and Barbara Wyden

What to expect from the preschool child

Parents naturally compare their kid with other kids. We're always wondering if our child is "normal." Well, in a study of 555 average children of preschool age, the following behaviors were observed:

Most 2, 3 and 4-year olds...

- pay no attention to what they are asked to do.
- say "no," refuse to do what is expected or asked.
- are poky, waste time eating, dressing and washing.
- leave tasks undone, start but don't finish.
- wiggle around, don't sit still.
- laugh, squeal, and jump around most of the time.
- grab toys, shove, hit, scratch others.
- refuse to share with other children.
- ask for unnecessary help.
- cry easily, sulk.
- pick nose, play with fingers.
- stay close to adults.
- seek attention by showing off, look for praise.
- go to adults with criticisms of others; boss others.
- stay awake at nap time; don't want to rest; refuse food.
- speak indistinctly.
- are hard to reason with.

One-third to one-half of all 2, 3 and 4-year olds...

- grumble, whine.
- chew objects, suck thumb, lisp, twist hair.
- are shy, fear strangers.
- tell fanciful stories as real or untrue. won't play with others.
- are jealous.

More than one-fourth of all 1, 3 and 4-year olds...

- bite nails, twitch, handle genitals.
- break toys, tear books, mark walls or furniture.
- have temper tantrums.
- wet selves during the day.
- fear animals and loud noises.
- secretly take things that belong to others.

Extension Agriculture and Home Economics, University of Wisconsin



Fat or Fluffy?

We all remember our favorite cartoon cat Garfield who looks at himself in the mirror and says, "I'm not fat, I'm just fluffy". We can laugh at Garfield but when we look at our children and wonder if they are too fat, well, that is just not as funny.

ith all the attention being paid to childhood obesity and the implications for future health outcomes, it is important to take this issue seriously. On the other hand, we don't want to go overboard and jeopardize our children's health in an effort to "do the right thing". So what is a healthy weight and how do you know if your child is in that healthy range? Before tackling this question it is worth reviewing some good nutritional guidelines.

Children, from birth to adolescence, are growing and need good nutrition in the form of regular meals. Infants, under the age of one year, need to be offered breast milk or formula on demand. Solids do not have to be introduced at all during the first year of life, but if they are, six months is a good age to start. Remember that the majority of the infant's nutrition is from the breast milk or formula and the solid food is more of a pleasurable experience and a chance to socialize with the family.

After one year of age, children are getting the majority of their nutrition from solid food and typically are on a three-meal/day

schedule with one to two snacks. Snacks should consist of low sugar, less dense calorie foods such as fruits and vegetables. Cakes, cookies, chips and candy are all in the "junk food" category and should not be used as regular food choices. These foods should be considered "treats" and saved for special occasions.

It is critical to establish good drinking habits in children at this time. The only liquids they should consume regularly are milk and water. Before age two years, whole milk should be offered; after two years of age, low fat milk is preferable. Milk should be offered at each meal but one serving is adequate. If the child finishes the one serving of milk and wants more to drink, water should be given during the remainder of the meal. Between meals or during snack time, water should be offered. Fruit juices and sugar sweetened beverages are in the "treat" category and should be reserved for special occasions such as birthday parties, holidays or family movie night. It is far more preferable to offer an apple or an orange then it is to give a six-ounce glass of juice. (It takes three to four oranges to make a six-ounce glass of orange juice

continued on next page



Fat or Fluffy?

continued from page 45

and we know that giving two-year-olds four oranges for a snack is not reasonable.)

Meals need to have a variety of foods from the different food groups. It is not necessary to have each food group represented at each meal but throughout the day it is important that children eat something from all the food groups. Using fresh foods instead of processed foods is best but not always possible. (Don't feel bad for doing the best you can.) It is helpful to have at least one low calorie food during the meal that the child can enjoy for seconds in case he is still hungry. Portion size is often the area where American families have the most difficulty. In general, a portion the size of the child's fist is reasonable. Larger then this promotes overeating.

So, how do you know if your child is over-weight or "fat"? This is not as easy to answer as you might think. It is best to talk this over with your child's doctor. Growth curves, body type, and age are all important considerations when assessing weight. Growth velocity (how fast your child is gaining weight) is an important consideration and this is best evaluated using growth curves. A child who is at the 50% for height and 75% for weight

but is growing steadily at this rate on these curves may not be overweight, while a child who is at the 50% for height and is at the 75% for weight but had been growing at the 50% for weight over the past year, may now be overweight.

A few cautions to think about. Genetics can definitely affect growth (both height and weight.) Don't use genetics as an excuse for obesity: "He's fat because our whole family is fat." Stressing good eating and drinking habits early in your child's life can help your child avoid becoming obese.

If your child is a bit heavy, try changing his behavior. Get them more active. Instead of spending an hour in front of TV, get them outside playing. Instead of telling them they can't have the snack they are "dying" for, get them to walk the dog and then have their snack. Instead of depriving them of the food they are used to eating, find ways for them to burn the calories consumed in that food.

Finally, help your children embrace their bodies and love themselves. There is no one perfect body type and even if there was, we can't all have it. We need to empower our children to eat healthy, live healthy and love their bodies.

Karyn M. Patno, MD

Register your child for an exceptional sleep-away camp exploring the natural world this summer.

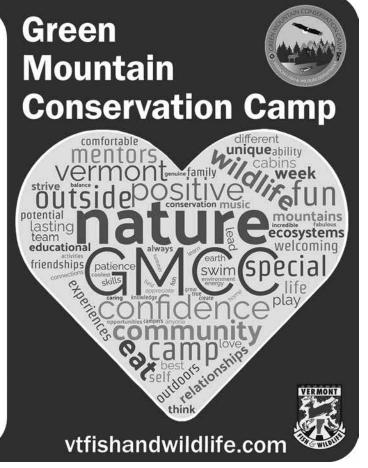
Basic Weeks offered for kids 12-14

Advanced Week for GMCC graduates



Please ask about financial assistance for registration fees! 802-522-2925.

Vermont Fish & Wildlife Department Green Mountain Conservation Camps



Make Meal Time Healthy Time!

Mealtime can be an enjoyable experience for children and parents. When families gather at the table to share food and socialize, everyone benefits, especially children! Establishing healthy habits early will go a long way to make mealtime even more fun for your children.

irst of all, try to have at least one meal together as a family. Even if your child is an infant you can have her at the table in her car seat. Seeing and hearing parents enjoy time together will be a very nurturing experience. As your child gets older, participating in the conversation at mealtime will help her feel connected and important as a member of the family. Be sure to have the TV off during meals so that family members will not be distracted and will be able to focus on each other and the enjoyment of sharing food together.

Americans are experiencing an epidemic of obesity. The habits you start early in your infant or child's life can help to keep her fit and healthy. Start by encouraging water. As early as 10 months of age, your infant can start to have water. Many parents feel that juice is a healthy choice. TV has convinced us that 100% pure orange juice is a "healthy" choice. Juice is primarily water and sugar with some vitamin C. The amount of sugar in juice (yes even in 100% natural fruit juice!) is staggering. Consider a glass of juice the same way you would consider a chocolate bar. Instead, give them water. Children can get their Vitamin C from eating fruit, which also gives them fiber and is more filling. If children have juice when they are thirsty, they will consume far more

calories than they need, (which promotes obesity) and they will be constantly bathing their teeth in sugar, which leads to tooth decay.

Next, work on portion size. Start your child on portions that are the right size for her. If you are unsure what a healthy portion is get some advise from your pediatrician, a WIC advisor or dietician.

Remember, it is never too early to start healthy habits:

- Share at least one meal together as a family each day
- · Always have the TV OFF during meal time
- Encourage WATER and limit juice to one 4 oz serving/day
- Keep portions reasonable for age; get advice from a dietician

By Karyn M. Patno, MD.



PO Box 829 Montpelier, VT 05601-0829

Find out how you can make a difference for children.

CALL 1-800-CHILDREN

(1-800-244-5373) Fax: 802-223-5567

E-mail: pcavt@pcavt.org Website: www.pcavt.org



Your Child's Communication: Speech, Language and Hearing

As babies grow, there is a normal progression of behaviors that show that they are experiencing the sensation of hearing. Parents can observe these behaviors so that they can identify problems and get help if it appears that development is not progressing normally. Although the steps and progression of these stages vary for each individual child, certain responses and the approximate ages at which they develop have been suggested:

- 0-2 months: Has a startle response to loud sound. Reacts differently between speech and non-speech sounds. Makes crying and other sounds to signal discomfort and preferences. Has an attraction to human faces and basic visual patterns. Stops activity or quiets when paying attention.
- 3-6 months: Has a babbling assortment of speech sounds for vocal play, including rising and falling of pitch in voice. Turns head to source of sound (side to side). Recognizes emotions based on voice intonation. Infant gains attention by vocalizing and responding to speech.
- 9-15 months: Uses first single words. Begins development of language meaning or content. Attends to sounds at average conversational level. Turns to sounds side to side, up and below.
- 18-24 months: Uses two-word combinations. Develops use of beginning sentences. Attends to speech at soft or whispered levels. Turns to sound source in all directions.

Through these stages, you should become concerned if you notice that your child:

- Does not seek sound source or localize sound.
- No longer babbles after 6-9 months and vocalizations decrease.
- Has no speech or language.
- Responds inappropriately to requests.
- Hesitates before responding or is inattentive.
- Needs repetition to understand.
- Has frequent ear infections (otitis media).

Frequently acts out by:

- · being easily frustrated
- being overactive
- dominating
- withdrawing



Tries to compensate by:

- watching faces intently and staying physically close to people
- questioning, interrupting
- speaking in a loud voice
- using a high volume setting (TV, radio)

Share your concern with your physician. You as the parent know your child best. Hearing tests are available as early as birth to three months of age, and can produce valid and reliable results. And while speech may not normally be clear or easy to understand to others by age 2-3 for many children within the average range, it is true that language normally develops by that age and can be assessed by observing the child's efforts and style of communication. Contact your local speech and hearing center, or one of the following resources for more information.

Vermont Department of Health, Division for Children with Special Health Needs, Box 70,108 Cherry St., Burlington, VT 05482, 1-800-660-4427 (Voice/TTY), 1-802-863-7338.

American Speech Language Hearing Association (ASHA), 1081 Rockville Pike, Rockville, MD 20852, 1-301-879-5700 (TTY/Voice), 1-800-660-4427 (TTY/Voice).

Better Hearing Institute (BHI), 1430 K Street, NW, Washington, DC 20005,1-202-638-2848 (TTY), 1-202-638-7577 (Voice), 1-800-424-8576 Hearing Helpline.

Family Sign Language Mentor Program Sign language instruction for childvcare staff, educators, and families. 802-258-9502.

National Information Center of Deafness, Gallaudet College, 800 Florida Ave., NE, Washington, DC 20002, 1-202-651-5051 (Voice), 651-5052 (TTY).

Adapted from an article prepared by: James T. Bombicino, Director of Clinical Services at the Austine School and Center for the Deaf and Hard-of-Hearing.

Teaching Children to Be Humane

Teaching children to be kind to animals can go a long way towards eliminating violence and aggression later in life. The American Humane Association suggests several ways to communicate humane attitudes to your children.

- Be a good role model. Your actions towards animals will help shape your child's attitudes. When you scratch the neighbor's cat under the chin, or gently pet a dog, your children will watch and likely copy the behavior. Children and animals must be taught how to interact or they can hurt each other. You must explain to your child why it's not nice pull on the dog's ears or drag the cat by the tail. Give your children clear guidance on how to treat animals.
- Be consistent. Children thrive on consistency and routine. If you tell them not to pull on the dog's tail one day, but don't say anything when they do it the next day, your children will become confused about which behavior is all right. Be reasonable. A child's early, normal interactions with animals may result in unintentional harm. Mistakes made when children are very young do not mean that a child will grow up to be cruel.
- Be realistic. Children do not learn responsibility from pets, so don't get a pet just to help make your child responsible. Children learn responsibility and compassion from parents who demonstrate how to care and relate to others. A child's special relationship with a pet, though, can teach many other things: nonverbal ways to communicate, the pleasure of giving and receiving unconditional love, and why it's important to respect other living creatures.

Being humane at every age and stage

Preschool age children can be taught that animals can be just like children:

- They can get hurt and feel pain.
- They need food, water, and shelter, as well as vaccinations and visits to the doctor to stay healthy.
- Some pets, like dogs and cats, like to play but don't always want to.
- Pets need gentle care and handling and lots of affection.
 They aren't toys.

Elementary school age children should be taught:

- Each animal has a special purpose in the web of life, even scary looking animals.
- Inappropriate and aggressive actions towards animals can cause them fear, pain and suffering.
- Nature is the wild animals' home and you are the guests there.
 Just like any home, guests should not leave garbage behind,
 break things (like breaking off tree limbs and yanking off leaves), or act loud and obnoxious.
- People and their pets share a special relationship, loving and caring for each other no matter what.

Middle and high school age children should be taught:

- Why we need laws to protect animals from cruelty, even from their owners.
- The difference between fair treatment versus abuse or neglect.
- How society "uses" animals and the difference between humane and inhumane treatment of animals.
- Complex issues, such as euthanasia of unwanted pets, endangered species, use of animals in scientific experimentation.
- The concept of charity, such as donating time or part of the child's allowance to a good cause.





Kids learn by example.

Exercise for your fitness, for fun, and for your life.

And for theirs, too.

Lifelong fitness starts with encouragement and role modeling at home. Try rowinga low-impact workout that provides superb total-body cardiovascular conditioning and a smooth impact-free exercise.

Rowing is safe for all ages and abilities, and it's fun!

(Concept 2

Making Concept2 SkiErgs and Indoor Rowers in Morrisville, Vermont concept2.com 800.245.5676

> Concept2 proudly supports the efforts of Prevent Child Abuse Vermont





GMP rebates and programs can help you save while fighting carbon pollution.



www.greenmountainpower.com / rebates-programs /

Childhood Asthma

Approximately 12 percent of those who have asthma are under the age of 18. Asthma is not only the most common chronic childhood disease, but it is also the most common cause of school absenteeism due to chronic illness. Although asthma cannot be cured, it can almost always be controlled.

What is asthma?

Asthma is a disease process in which the defense mechanisms in the lungs designed to protect them go into overdrive. During an asthmatic episode, the airway muscles tighten, tissues swell and mucus forms. Shortness of breath and wheezing may be present, but the most common symptom of asthma is a chronic cough. Any child who has a frequent cough (especially at night) or respiratory infections should be evaluated by a physician for asthma.

What causes asthma?

Childhood asthma often runs in families and can include a strong allergic factor. Asthma episodes are caused by inflamed airways and are brought on by "triggers." Triggers can be identified and controlled. Sometimes the use of medication is needed to control the episodes.

How do I find out if my child has asthma?

If there is a suspicion that your child has asthma, your doctor should be consulted immediately. Your doctor will know what questions to ask and what to look for to diagnose asthma. Sometimes testing for allergies can be helpful. Once a diagnosis is made, a treatment regimen is developed and asthma may be controlled.

Asthma Triggers

Smoke: Cigarettes, cigars, pipes, woodstove.

Infections: Colds, other viruses.

Exercise: Wheezing or coughing may start after

overexertion.

Dust: Cloth upholstered furniture, carpets, drapes,

and stuffed animals that gather dust. Brooms and dusters that raise dust. Dirty filters on air

furnaces and air conditioners.

Allergies: Pollen, animals, feather pillows. Food such as

nuts, eggs, fish, milk chocolate, orange juice.

Household

Products: Vapors from cleaning solutions, cosmetics,

perfumes, talcum Powders.

Nighttime: Lying down, tiredness, accumulating mucus.

Weather: Blasts of cold air, excessive humidity change

in seasons.

Air Pollution: Traffic jams, smoke filled rooms.



They have dreams. We have a plan.

Nurture your child's future with the help of Vermont's statesponsored 529 college savings program. VT529, administered by VSAC, offers families a way to prepare for a child's education or training with even small amounts of savings. Start now with just \$25 to grow your child's opportunities!

vsac.org/save 1-800-637-5860



Nurture a Strong Emotional Foundation in Your Child

The following information is taken from the book Giving Your Child a "Heart Start" on Life, written by Susan Landsman, illustrated by Mark Hughes, and produced by Early Childhood Connection of Chittenden County. This information is based on Heart Start: The Emotional Foundations of School Readiness, a publication of Zero to Three. To order a copy of Giving Your Child a "Heart Start" on Life contact the Parents' Assistance Line at 1-800-727-3687.

Capacity to communicate

It's how we form relationships, the foundation of a child's life.

"Capacity to communicate" means wanting to and being able to share ideas and feelings with others. Most children learn to communicate just by being part of a family. We can help support language development and the will to communicate, by paying special attention to how we interact with our children.

Communication is more enjoyable when you:

• Listen attentively to your child. Make eye contact on his level, and try to cut down on distraction. Never pretend to listen when you're really not. Instead say, "I want to hear your story. I'll be finished sweeping very soon, and then we'll sit down to talk."

A young child's language will grow when you:

• Use self-talk: As you go through the routines of your day, say, "I'm washing the dishes. I'm squeezing the yellow dish soap into the warm water."

capable of meeting life's challenges. Our job is to set the stage for children to explore and discover, to make choices, and to solve problems. When we create an atmosphere of love, trust and encouragement, our children feel successful and grow confident.

- Establish routines with your baby or child. When a child has a sense of what will happen next in his day, he feels that the world is safe and predictable. If life doesn't make sense to him, it may feel too scary to fully explore. That may stop him from learning. When we say things like, "after breakfast we can go play", we're helping children feel more confident about what's in their world.
- Let your child solve problems. Give her support, but let her do it herself. If she's building a block house on the rug and it keeps falling, you can say, "Feel the rug. It's bumpy, not hard, so the blocks tip. What can you use to make a hard floor?" Let her take it from there. She'll learn that she can depend on you to encourage her. Meanwhile, she's the one who finds the solution.

Confidence

Children need it to make friends, try new things, and simply succeed in life!

Confidence is believing in oneself-in your ability to understand the world and have an effect on it. Feelings of confidence open the door to learning. Yet, we can't pour confidence into our children. They have to fill themselves with it, from within.

Each time a child does something new, she teaches herself that she's



Self-control

Developing inner control takes time and a lot of practice.

Self-control is being able to decide how and when we express our feelings. It helps us figure out how to act. It's actually a skill that even adults work on. Children need limits in their lives to keep them physically and emotionally safe. With the guidance of an understanding adult, children can practice self-control, little by little. Establish a positive approach to discipline-which means teaching, not punishment.

Give Your Child a Great "Heart Start", continued

- When your child misbehaves, stay calm and don't take it personally. Anger and excitement increase misbehavior. Keep your own self-control so the child learns to calm himself down safely. Learning inner control takes years.
- Give a child choices. Children need to feel responsible for their behavior so they can develop self-control. Making age appropriate choices helps them feel that they can be in control - like decisions about who or what to play with, what to wear, and how to use art materials. What's important is the process of choosing, not the outcome. It's all about selfdetermination.

Cooperation:

It's a two-way street!

Cooperation is the ability to balance one's own needs with someone else's. We often make the mistake of thinking that cooperation means children doing what adults want. That's compliance. True cooperation means working things out together-a give and take that works for everybody. A baby lifting up her arms when her shirt is put on, is cooperating. To develop a cooperative spirit in children, we need to notice times when we cooperate together and help them understand how our requests and rules help everyone.

• Explain your reasons for limits and requests. At three years old, most children use and under stand language well enough to understand simple reasons. Point out how the rules benefit both of you. "We all help clean up. Please put away the laun-





dry with me. Then we'll be finished quicker and we can play."

• Do chores together starting at an early age. Let your child grow up with the benefits and joys of working together toward a goal. That means helping him with his "projects" too. When you cooperate with each other, say something like, "Isn't it nice when people work together?"

Curiosity:

Children have a natural drive to explore. They're simply born curious and want to learn.

Curiosity is the sense that finding out about things is good and fun. Although we all hear sayings like, "Curiosity killed the cat", its actually curiosity that keeps children wanting to know more. Our job is to protect and encourage it in our children.

- Create an interesting environment. Babies spend a lot of their waking hours looking around. They're curious about what's in their world. Families doing things around the house are naturally fascinating people and are the best to look at! Also, provide pictures on the wall, and baby safe toys and objects to explore. Change toys and objects so they stay interesting.
- Redirect, don't discourage. For example, if your toddler is exploring the houseplants, put them out of reach, but offer something similar. Put some dirt in a plastic container that's hers to inspect.

Give Your Child a Great "Heart Start", continued

Determination:

He's not stubborn, just determined-and that's good!

Being determined means reaching a goal with a sense of purpose, and sticking with it. Think of the baby who tries over and over to walk her first few steps. She may take a break, but she won't give up until she's walking with confidence. And from there, she'll set her sights on bigger and better things.

Children want to challenge themselves. We want to preserve that natural quality-it's key to being a lifelong learner.

- Support your child in her goals. If your toddler wants to get dressed by herself, let her! Don't pull up those pants for her; instead give her the time to do it herself. Offer suggestions if necessary, but let her do it on her own.
- Encourage your child to stretch a little. Offer small challenges to the child who is not sure he wants to try. Suggest that he try to put on his own shoe. Tell him it may take a few tries, but you believe he can do it. Just be sure you're asking something that makes sense for his age.





Relatedness:

Through relationships, children discover who they are, and learn to understand others.

Relatedness in children means their sense of belonging. Before they can walk or talk, children develop emotional connections with others, based on trust and feeling close. These bonds root children in family and community. With that foundation, they grow to be healthy and caring people.

- Make your relationship with your child the most important thing. Limit how much else you do, so that you're well rested and can enjoy relating to your child. Your child will learn that people can be trusted, and that relationships are positive, if you're generally consistent and relaxed.
- Show interest in your child's activities. Although praise for a job well done is important, what's even more important is your real interest in your child whatever he's doing. Your attention is what he thrives on, and feels nurtured by.

Child Sexual Abuse Prevention Training for Those Who Care for Children

Prevent Child Abuse Vermont offers a series of trainings on preventing child sexual abuse called the Adult Responsibility Project. Register to attend at: https://www.eventbrite.com/o/pcavt-19838347108. Find out how you can integrate child sexual abuse prevention into your childcare or other program by calling 1-800-CHILDREN (1-800-244-5373), 1-802-229-5724, or e-mail pcavt@pcavt.org. Website: www.pcavt.org.

What is Child Sexual Abuse? (2 hours) Participants will: a) discuss child sexual abuse and grooming; b) determine how to respond to potential child sexual abuse. This program is for infant through after-school teachers, parents, and caregivers.

Nurturing Healthy Sexual Development (2 hours) Gain information and skills to develop and maintain open communication with children, identify and respond to normal as well as concerning sexual behaviors in children, answer children's questions, and give children positive messages. This program is for infant through after-school teachers, parents, and caregivers.

Overcoming Barriers to Protecting Children from Sexual Abuse (2 hours) Participants will: a) distinguish healthy behaviors from boundary violations and pre-offending behaviors; b) practice directly addressing concerning behaviors. This program is particularly for infant through after-school teachers, parents, and caregivers.

Everything Everyone Needs to Know to Prevent Child Sexual Abuse (2 hours) Participants will: a)understand child sexual abuse including risks and impacts, b) understand how to foster healthy relationship skills in children, c) recognize grooming and sexually abusive behaviors and know how to respond. This program is particularly for infant through afterschool teachers, parents, and caregivers.

TECHNICOOL: Keeping Kids Safe on the Internet

(2 hours) Adults in this workshop will: a) learn the digital risks for children and strategize ways to keep children and youth safe in digital environments and b) learn effective strategies for dealing with children exhibiting concerning digital behaviors. This program is particularly for infant through after-school teachers, parents, and caregivers.

Brain Development and Learning Consent During Childhood (2 hours) In this training you will: a) understand the skills involved in respecting consent b) learn the developmental connections between childhood empathy and adult actions c) learn brain science findings on empathy and the optimal developmental window to acquire it d) learn about primary prevention strategies. This program is particularly for infant through after-school teachers, parents, and caregivers.

Understanding and Responding to the Sexual Behaviors of Children (2 hours) Participants will: a) be able to distinguish between expected, problematic, and abusive behaviors of children b) be prepared to promote health and prevent perpetration behaviors in children c) be ready to intervene with children to prevent reinforcement of repeated harmful behaviors. This program is particularly for infant through after-school teachers, parents, and caregivers.

Understanding and Responding to the Sexual Behaviors of Adolescents (2 hours) In this training you will: a) be able to distinguish between expected, problematic, and abusive behaviors of adolescents b) know the risk factors and protective factors associated with harmful sexual behaviors in adolescents c) be prepared to respond to prevent harmful sexual behaviors in adolescents and to be proactive when these behaviors are observed. This program is particularly for infant through after-school teachers, parents, and caregivers.

Prevent Child Abuse Vermont (PCAVT) offers a primary prevention program to prevent child sexual abuse called the Healthy Relationships Project. Find out how you can integrate child sexual abuse prevention into your school or other program by calling 1-800-CHILDREN (1-800-244-5373), 1-802-229-5724, or e-mail pcavt@pcavt.org. Website: www.pcavt.org.

The Healthy Relationships Project is comprised of three school-based programs with these components: student lessons; parent events; parent newsletters; and educator, staff and administrator training. This program has three developmentally appropriate, trauma informed segments.

Care for Kids (Pre-K to 2nd Grade): This early childhood sexual abuse prevention curriculum is used by teachers, childcare providers, and parents. Topics for student lessons include communication skills, nurturing skills (empathy), body parts, developing positive attitudes toward sexuality, and understanding of healthy boundaries. Training for teachers, school staff, and parents is integral to the program.

We Care Elementary (3rd to 6th Grades): This is an elementary school sexual abuse prevention curriculum in which teachers are trained and supported to deliver developmentally appropriate information. We Care Elementary provides school staff training, newsletters for parents to support student learning, and opportunities to meet with PCAVT staff.

SAFE-T (Sexual Abuse Free Environment for Teens)

(7th and 8th Grades): SAFE-T is a developmentally appropriate, trauma- informed, positive health education program. It is designed to decrease the likelihood of youth being sexually abused and / or sexually abusing others. Training for teachers, school staff, and parents is integral to the program.

All three elements of the Healthy Relationships Project show statistically significant improvement in knowledge about child sexual abuse among trained adults, such as, school personnel, parents, and caregivers. Additionally, evaluation after training shows that adults have developed skills to use in their everyday lives to protect children from this kind of harm.

Students who receive the Healthy Relationships Project show statistically significant improvement in the social emotional skills that have been shown to be protective factors for child sexual abuse in research. The lessons for each grade build upon prior lessons to promote increased learning.

The program is widespread in Vermont, 85% of schools have used the program. The Healthy Relationships Project aids schools to fulfill their child sexual abuse education mandates. The program also covers many of the National Health Education Standards that were established to promote and support health-enhancing behaviors among students.



Find out how you can make a difference for children.

CALL 1-800-CHILDREN (1-800-244-5373)

802-229-5724

E-mail: pcavt@pcavt.org

Website: www.pcavt.org

Bedtime Solutions

Lots of families have difficulties around bedtime. There are ways to make it easier. It is important to have a regular bedtime for children. Parents have a right to have time for themselves in the evening and kids do better when bedtime is consistent. For the preschool child, sticking to a routine every night helps. For example, tell him he has 15 minutes to finish what he is doing. Then it's time to brush teeth, put on pajamas, read a story or listen to recorded music, get a backrub or hug, and then lights out. Having the same routine every night helps kids settle down more easily.

f your child comes out of his room after bedtime, take him by the hand back to bed, saying nothing. Repeat if necessary. A child's need for sleep is different from age to age and even day to day. If a child complains of not being sleepy at bedtime, insist that he stick to bedtime rules anyway. For a school-age child, going to bed and "lights out" may be different times. Allowing your child to read or write or do another quiet activity after going to bed, but before lights are out, can help improve his reading and writing skills. It can also help the child learn to spend good time alone.

If a child has to be dragged out of bed in the morning or is constantly irritable during the day, consider making "lights out" earlier for a while. School-age children are often more cooperative about bedtime if they make the decision with you about what bedtime should be on school nights, and how it should differ on Friday and Saturday nights.

Children of different ages have different needs at the end of the day. Young children may want a hug, a story, or some other attention at bedtime. Teens may prefer a parent just calling out "Good Night" while walking by their door.





Hitting, Kicking, Biting and Hair Pulling

Children misbehave because they don't have much self-control. It is not a sign that a child is hateful or mean. Children are human beings and human beings will get angry, we can't prevent that. What we can do is teach our children how to handle their frustration and anger in appropriate ways. If your child uses these physical acts to express her feelings, use some of the following tips to change her behavior.

DO'S

Stop it before it happens

Watch your child during playtime. When you see her becoming frustrated or angry — talk to her. Coach her through the situation. Teach her what to do, or model what to say to her friend. Or if she seems too upset to hear you, redirect her attention to another activity until she calms down.

Teach and explain It's one thing to tell a child what not to do or to step into an argument and solve it yourself. It's another thing entirely to teach her what to do next time. This can be done through role-play, talking together, and reading a few children's books about angry feelings.

Examine hidden causes Is your child hungry, tired, sick, jealous, frustrated, bored or scared? If you can identify any feelings behind your child's actions you can address those along with the negative behavior.

Give more attention to the injured party. Often the child who hits gets so much attention that the action becomes a way of gaining the spotlight. Instead, give more attention to the child who was hurt. After saying firmly but without yelling, "No hitting" turn and give attention to the child who was wronged, "Come here and Mommy will give you a hug. Tell me what happened and how you are feeling."

Teach the clapping method

Tell a child to clap her hands whenever she feels an urge to hit. This gives her an immediate outlet for her emotions and helps her learn to keep her hands to herself. Another way is to teach her to put her hands in her pockets when she feels like hitting. Reward with praise anytime you see she is doing well.



DON'TS

Avoid play hitting and wrestling

Young children who roughhouse with a parent or sibling during play time might then use these same actions

DON'TS

Avoid "play" hitting or wrestling.

Don't lose control.

Do not watch violent TV

or video games.

Don't focus on punishment.

during nonwrestling times. It can be hard for them to draw the line between the two. If you have a child who has trouble controlling his temper then avoid this kind of play.

Don't lose control

When you see your child hurting another child it's easy to get angry. This won't teach your child what she needs to learn: how to control her feelings when others are making her angry. You are angry at her, so she'll be watching how you handle your anger.

Don't let your child watch violent TV or video games

Children can become immune to the impact of violence, and they may copy what they see on the screen. Avoid shows that show aggression as a good way to handle anger.

Don't assume your child can figure it out

If your child comes to you about a difficult situation, don't send her away for tattling. But don't step in and handle it for her, either. View her call for help as an invitation to teach her important social skills.

Don't focus on punishment

More than anything your child needs instructions on how to treat other human beings, particularly during moments of anger or frustration.

Adapted from 2008 Virginia Coalition for Child Abuse Prevention No permission is needed to duplicate this page for educational purposes

Excerpted with permission by McGraw-Hill Publishing from The No-Cry Discipline Solution by Elizabeth Pantley (McGraw-Hill 2007) http://www.pantley.com/elizabeth

Children with Autism

Dear Parents,

I went out to lunch with my son today. He graduated from high school last June, and this was the first time we had gone back together to visit his teachers and have lunch with some old friends. When Josh walked into his old classroom, he became the highlight of the students' and teachers' day. He spoke to everyone, hugged several, and offered his condolences to a friend who had lost a family member. Normally, none of this would be considered amazing, but Josh has autism.

Autism is considered a developmental disability that is characterized by delay/difficulties in: speech and language, social development, relating to environmental changes. Other areas of concern for folks with autism are stereotypic, repetitive actions and other peculiar motor movements and, for Josh and many other children, sensory differences and sensitivities.

As I look back over the last 15 years, I remember clearly several places on our journey.

Josh seemed to develop at a slower rate than my other two children. I called him my "Late Bloomer." He didn't talk until he was three and made very slow progress with language. His play and social interactions were "odd" compared to other children. His learning seemed to come much harder and later than any other children I knew. At the recommendation of our pediatrician, we took Josh for some developmental testing. He received a diagnosis of "developmental delay." No one explained exactly what that meant, or at least not in a way I understood. My feelings at the time were that he would catch up with other children, given a few more years.

Two years later, at a follow up visit, a few more pieces of the puzzle that was Joshua fell into place. This time a team with more experience examined him. Josh had also been displaying many more puzzling characteristics. This time, Josh was diagnosed as

autistic.

This new word "autism" totally changed our lives. We learned that his difficulties were probably lifelong, but with the right training, interventions and education he would continue to progress. At first, the hardest part for me was the emotional piece. I remember feeling as if I had lost a child, and yet gained a child as well. I thought that my hopes, dreams and ideas of who Josh was and could become had to die. This brought with it some grief. I need to be clear that the grief wasn't over Josh, but over the unspoken dreams we all have for our children before and after they are born. Josh was and is still my son, a son whom I love dearly, and would give my life for. His future was uncertain, but not hopeless.


I have talked with and supported many families of children with disabilities. Many of those are parents of children with an autism spectrum diagnosis. All experience this emotionality at diagnosis. Not all see it as grief, but prefer to just label it as a roller coaster of emotions. It absolutely feels like a roller coaster, and strong emotions can continue to pop up at different places throughout our children's lives. One event that always triggered strong emotions for me was every three years when Josh was re-evaluated for special education. On the positive side, the three year evaluation always showed growth and strengths. On the other hand, it also pointed out Josh's slower development and learning. I do not see Josh as disabled as the testing always showed him to be.

Which brings me to a very strong value that I hold; I choose to see Josh from a strength based point of view. He brings great strength, determination, unique interests and gifts as all children do. I need to see his strengths in order to help create a balanced program and life for and with him.

continued on next page



Children with Autism, continued



continued from previous page

After diagnosis, we found ourselves immersed in learning: about autism, behavior management techniques, special education, how to be part of Josh's educational team, and how to be the best advocate I could become in order to speak up for Josh's best interests. We also had to understand the systems and services he and our family needed. This learning process has been as much for us as a family as it was for Josh.

Important lessons learned include:

- Create a support system for you, your child and family. We found that Josh does best with a team of people supporting him. That team has changed over the years, but continues to include family, friends, caregivers, teachers, coaches, and our family of faith.
- Remember our children need a team to grow. Learn how to be a valuable team member.
- You are the expert about your child. Other people and professionals will have expertise you and your child will need, but you really know your child. You know what works and what doesn't. Your child's teams need your expertise.
- Strengthen your advocacy skills. We all have them, but don't often know we do until we need them. You will need them.
- Talk to and meet other parents of children with special needs. Support groups, family support organizations and social and recreational opportunities for children with special needs have all been helpful.

- Take care of yourself as a caregiver. If you don't who will?
- Find and make good use of available resources for your child and family, such as: Autism Next Steps Guide (www.ddas.vermont. gov/ddas-publications/publications-autism/publicationsautism-documents/next-steps-vermont-2009); local children's integrated services (CIS teams can help identify local supports and services for you and your child—http://dcf.vermont.gov/ cdd/cis); and Vermont's 211 phone link to information and referral.

Our experiences have changed our lives for the better and those of many other families. We are stronger as individuals and as a family. We have learned to be thankful and appreciate every small step Josh makes. His progress comes in smaller steps, but it comes. Josh has exceeded the expectations of many people who've know him through the years. Over the past several years, Josh has done public speaking with me about how disability affects a family, and how folks can better assist families and individuals. He has a job he loves, working with horses. He is happy and has a social network with many friends. He volunteers in a therapeutic horse- riding program and helps with our Church's weekly soup kitchen. Josh continues to need support as we help him move toward the highest level of independence he can achieve.

Written by Kathleen Holsopple with permission from Joshua

Kathleen is also the Executive Director of the Vermont Federation of Families for Children's Mental Health

School-Aged Children: 6-10 Years

All children reach the stage when they want to learn the magic of reading. These years set the tone for all of their future academic achievement. Crying and whining over unimportant things may become nerve-wracking, but this is also the time when children develop consciences and can appreciate the value of rules.

- Praise for efforts in schoolwork is very important.
- · Contact the teacher and seek ways to help reinforce what is being taught in school.
- Make every effort to remain calm while trying to determine the cause of problem behavior.
- Children at this stage test limits through negative behavior. Such testing helps them to learn appropriate behavior.
- · When using "time out" to correct negative behavior, keep in mind that children perceive time much differently than do adults. Ten or fifteen minutes may seem short to an adult, but for a first grader who is being made to sit in a chair, it

- can seem endless. Be sure to use time frames that are "child appropriate".
- · If children are interested in after-school activities, encourage and support them. This can be especially important if the child is having difficulty with school. Activities like music lessons, scouts, ice-skating, horseback riding, library programs, etc. can lead to feelings of competence.

Self-Care for Parents

Find other parents you can talk to on a regular basis. Join a support group or take a parenting class, so you don't feel like you are the only frustrated parent in the world.

Books

Systematic Training for Effective Parenting, by Don Dinkmeyer (Parent Handbook)

Living With Children, by Gerald Patterson

What Every Child Would Like His Parent to Know-To Help Him With The Emotional Problems of His Everyday Life, by Lee Salk



Are you or your children having a rough time with feelings and behaviors?

Call your local Designated Mental Health Agency.

Do you need information about services and supports? Go to https://mentalhealth.vermont.gov

Are you or someone you care about in crisis?

Help Is Available 24/7

From Distress to Crisis Call 988 or Text VT to 741741

Peer Support Call/Text 833-888-2557

🕰 VERMONT

More Resources at Mentalhealth.vermont.gov

Select the County you live in and call:

Addison (802) 388-6751 Bennington (802) 442-5491 Caledonia (802) 748-3181 Chittenden (802) 488-6000

Essex (802) 334-6744 Franklin/Grand Isle (802) 524-6554 Lamoille (802) 888-5026 Orange (802) 728-4466

DEPARTMENT OF MENTAL HEALTH Orleans (802) 334-6744 Rutland (802) 775-2381 Washington (802) 476-1480 Windham/Windsor (802) 886-4500

Friendly Advice

Having a group of friends gives children an opportunity to fit in and be accepted for who they are.

Encouraging friendships between children with and without disabilities

group of parents and professionals gathered at a Vermont Family Network workshop to talk about friendship and belonging for children with disabilities. In recent years more parents have expressed concern about their child's lack of friends and the harassment children experience in schools. It was clear that the parents and professionals at the workshop understood how important friendship is in a child's life. They expressed a common interest in helping children with disabilities to feel accepted and welcome in their communities and schools.

Common sense tells us that having friends boosts a child's self esteem, confidence, learning and development. Friends can help children celebrate good times and get through difficult times. Having a group of friends gives children an opportunity to fit in and be accepted for who they are.

Here are some suggestions for parents and professionals in helping children with special needs develop friendships. Cooperation among home, childcare and preschool settings, and school is an important part of friendship building.



- Identify activities the child likes. Build on the child's strengths and interests and find other children who enjoy the same things, such as playing games, drawing or building with blocks. Make sure that everyone knows the child well and understands the child's likes and abilities.
- Find resources in the community. Help the child to join
 a club, play a sport, or participate in after-school or weekend
 activities. Learn about organizations that sponsor children's
 programs and encourage and support children with disabilities
 to participate.
- Use the buddy system. Encourage children to become peer buddies. Pair children together to do homework, eat lunch, or play sports. Look for children in the neighborhood who take an interest in the child and consider inviting them for play dates and buddy arrangements.
- Teach children social skills. Talk to the child about what's
 appropriate behavior. Help the child to understand what peers
 expect of him or her and practice social skills at school and at
 home. Read books about friendship and ask the child to identify steps to making friends from the story.
- Provide opportunities for children to talk. Establish a level of communication with the child to share their concerns and problems. Listening carefully to the child is just as important as giving advice. When problems occur, talk to the child about other ways of handling them.
- **Set up play dates.** Arrange sleepovers or after-school play dates. Invite classmates to birthday parties or to spend time on a weekend. Planning beforehand is important to ensure the experience is a positive one for the child. Learn what games or activities are favorites and keep the time short, one to two hours.

— Connie Curtain

Supporting your LGBTQ+* Child

"Children should be seen, heard, and believed"

he way that we talk to our children about sex, sexuality, and gender is changing. We have learned that by supporting our children regarding their gender and sexual identities and expression, we foster happier and healthier children, with stronger family relationships. When we support and love our children, we decrease risk of self-harm, depression, and suicide and increase resiliency, confidence, and a sense of belonging.

.Although some children may not express sexual or gender identity until later in life, some children will do so earlier in life. This can especially be true for transgender children and gender non-

binary children. It's important to acknowledge the difference between sex, sexuality, gender identification, and gender expression: :

Sex refers to biological differences, internal and external sex organs. This means male, female or intersex

Sexuality refers to our emotional, physical, and or sexual attraction to other people (heterosexual, gay or bisexual) or lack of it (asexual).

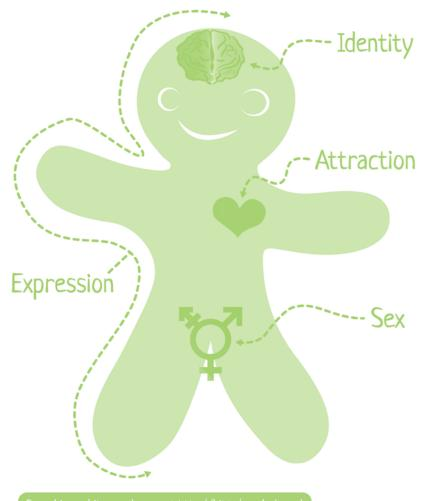
Gender identity refers to how one identifies: Male, female, neither, or both (sometimes referred to as gender queer). This may or may not reflect the gender assigned to them at birth.

Gender expression refers to how one expresses oneself through fashion, appearance, voice, and hair style. These expressions may or may not conform with typical characteristics associated as masculine or feminine. The best way to help children feel safe and free to explore and express their true selves is by creating a space that does not create a gender binary. Gender Binary means that there are only two genders and that

there are particular attributes for those genders. For example, stereotypes like: "Boys like blue and girls like pink"," girls like dolls and boys like trucks", and "Boys are tough and rowdy and girls are sensitive and sweet". This also includes sayings like, "boys will be boys" and "boys don't cry". We now know that these binary ideas may be harmful to children, no matter their gender or sexual identification. Additionally, if your daughter prefers trucks to dolls, and your son prefers pink to blue, this does not make them transgender or gay. We have come a long way in how we love and support our LTBTQIA+ children and community members. And there are many resources out there to help you

The Genderbread Person v3.3

Gender is one of those things everyone thinks they understand, but most people don't. Like *Inception*. Gender isn't binary. It's not either/or. In many cases it's both/and. A bit of this, a dash of that. This tasty little guide is meant to be an appetizer for gender understanding. It's okay if you're hungry for more. In fact, that's the idea.



for a bigger bite, read more at http://bit.ly/genderbread

Supporting your LGBTQ+* Child

and your child. The best resource in Vermont is an organization called Outright Vermont. They are located in Burlington, but can help you by giving support over their website or by phone. They can also help you find support groups in your area and by recommending helpful websites and books. In addition, Outright has a directory on their website for therapists who specialize in supporting LGBTQIA+ people.

Resources:

Outright Vermont: http://www.outrightvt.org/ Pride Center: http://www.pridecentervt.org/

PFLAG: https://www.pflag.org/

References:

This Is a Book for Parents of Gay Kids: A Question & Answer Guide to Everyday Life, Dannielle Owens-Reid and Kristin Russo

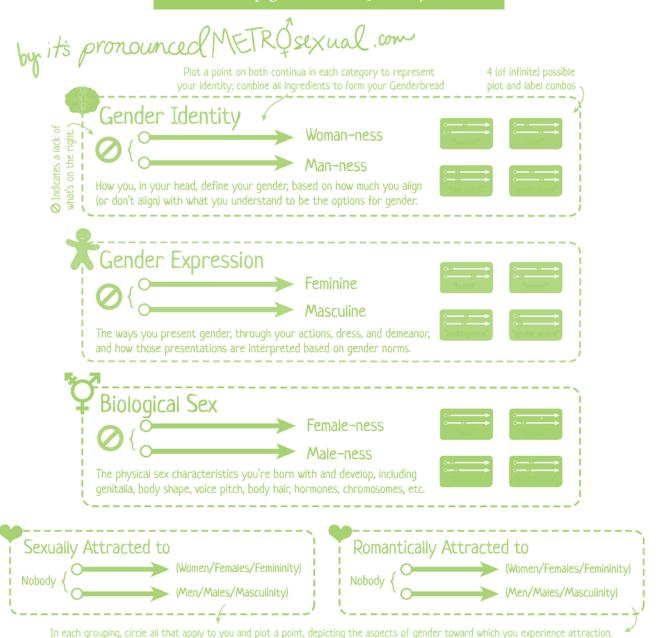
Is It a Choice?: Answers to 300 of the Most Frequently Asked Questions About Gay and Lesbian People, Eric Marcus

Always My Child: A Parent's Guide to Understanding Your Gay, Lesbian, Bisexual, Transgendered, or Questioning Son or Daughter, Kevin Jennings

Transgender 101: A Simple Guide to a Complex Issue, Nicholas M. Teich

— Vini Kate Devine Emery Prevent Child Abuse Vermont, edited by PCAVT staff

See page 68 for LGBTQ Glossary



Supporting your LGBTQ+* Child

LGBTQ* Terminology

In this document you will find some of the most commonly used terms, but please see some links below to find more complete lists.

The terminology used here is borrowed from UCLA's LQBTQ chapter.

- **Bisexual** A person emotionally, physically, and/or sexually attracted to males/men and females/women. This attraction does not have to be equally split between genders and there may be a preference for one gender over others.
- **Cisgender** describes someone who feels comfortable with the gender identity and gender expression expectations assigned to them based on their physical sex.
- Gay 1. Term used in some cultural settings to represent males who are attracted to males in a romantic, erotic and/ or emotional sense. Not all men who engage in "homosexual behavior" identify as gay, and as such this label should be used with caution. 2. Term used to refer to the LGBTQI community as a whole, or as an individual identity label for anyone who does not identify as heterosexual.
- **Gender non-binary** or **Genderqueer** A gender variant person whose gender identity is neither male nor female, is between or beyond genders, or is some combination of genders. Often includes a political agenda to challenge gender stereotypes and the gender binary system.
- **Homosexual** A person primarily emotionally, physically, and/or sexually attracted to members of the same sex.
- Intersexed Person someone whose sex a doctor has a difficult time categorizing as either male or female. A person whose combination of chromosomes, gonads, hormones, internal sex organs, gonads, and/or genitals differs from one of the two expected patterns.
- Lesbian Term used to describe female-identified people attracted romantically, erotically, and/or emotionally to other female-identified people. The term lesbian is derived from the name of the Greek island of Lesbos and as such is sometimes considered a Eurocentric category that does not necessarily represent the identities of African-Americans and other non-European ethnic groups. This being said, individual female-identified people from diverse ethnic groups, including African-Americans, embrace the term 'lesbian' as an identity label.
- **LGBTQI** A common abbreviation for lesbian, gay, bisexual, transgender, queer and intersexed community.
- **Pangendered** A person whose gender identity is comprised of all or many gender expressions.
- **Pansexual** A person who is sexually attracted to all or many gender expressions.

- **Queer** -1. An umbrella term which embraces a matrix of sexual preferences, orientations, and habits of the not-exclusively- heterosexual-and-monogamous majority. Queer includes lesbians, gay men, bisexuals, transpeople, intersex persons, the radical sex communities, and many other sexually transgressive (underworld) explorers. 2. This term is sometimes used as a sexual orientation label instead of 'bisexual' as a way of acknowledging that there are more than two genders to be attracted to, or as a way of stating a non-heterosexual orientation without having to state who they are attracted to. 3. A reclaimed word that was formerly used solely as a slur but that has been semantically overturned by members of the maligned group, who use it as a term of defiant pride. 'Queer' is an example of a word undergoing this process. For decades 'queer' was used solely as a derogatory adjective for gays and lesbians, but in the 1980s the term began to be used by gay and lesbian activists as a term of self-identification. Eventually, it came to be used as an umbrella term that included gay men, lesbians, bisexuals, and transgendered people. Nevertheless, a sizable percentage of people to whom this term might apply still hold 'queer' to be a hateful insult, and its use by heterosexuals is often considered offensive. Similarly, other reclaimed words are usually offensive to the in-group when used by outsiders, so extreme caution must be taken concerning their use when one is not a member of the group.
- Same Gender Loving A term sometimes used by members of the African American / Black community to express an alternative sexual orientation without relying on terms and symbols of European descent. The term emerged in the early 1990's with the intention of offering Black women who love women and Black men who love men a voice, a way of identifying and being that resonated with the uniqueness of Black culture in life. (Sometimes abbreviated as 'SGL'.)
- Trans An abbreviation that is sometimes used to refer to a gender variant person. This use allows a person to state a gender variant identity without having to disclose hormonal or surgical status/intentions. This term is sometimes used to refer to the gender variant community as a whole.
- **Transgender** A person who lives as a member of a gender other than that expected based on anatomical sex. Sexual orientation varies and is not dependent on gender identity.

Find a more comprehensive list at http://www.lgbt.ucla.edu/documents/LGBTTerminology.pdf

When Your Child Misbehaves

Time In: An Alternative to Time Out

ver the years, we have learned that time out is not an emotionally healthy choice for disciplining children. It can result in power struggles and negatively impacts children's self esteem and their relationships to parents and others. "Time In" is the way to go!

There are many times when ignoring a child's inappropriate behavior is the best choice. However, there are other times when your child's behavior cannot or ought not to be ignored. Particularly when safety is an issue, parents have to interrupt to stop their child's misbehavior.

"Time In," is a method of discipline which keeps a loving relationship at the forefront and boosts problem solving capacity in children. Here are some tips for use of Time In".

Time In:

- 1. When using "time in," Tell your child, "It is time to "Take 5." (You may come up with your own code word that signals it is time to stop and talk.)
- 2. Hug or hold your child, especially if they are young, and ask why they are so upset?
- Be sure to attend to any injured child first, then, get back to the child who may have hurt a friend or sibling.
- 4. Say to your child "The choices you made were unsafe; it made mommy/daddy sad to see you hit Sam." It is preferable to use words like "safe" or "healthy" vs. "good" choices because children may internalize "good" vs. "bad" as a reflection of their own character.

- 5. Problem-solve with your child about how to apologize, and make safe, healthy choices in the future. Use questions like, "I wonder how that made Sam feel" and "I wonder what you could have done differently so that you were able to make a safe choice." Your child can learn to be accountable and to become a great problem solver as well. Remember to PRAISE your child for apologizing and, for problem solving safe choices.
- 6. During "Take 5," you can teach your child breathing techniques to help calm them down, like taking five slow, deep breaths.
- 7. If your child is still upset, it is very difficult to problem solve with them. So just sit with your child and be calm, showing you care about them and how they are feeling. If your child is hitting you or hurting you, remove yourself from the child to another spot in the room. This is still preferable to moving them to another space. It is okay to say things like, "We don't hit in our family. It makes mommy/daddy sad when you use unsafe hands. Hands are for loving, not hurting."
- 8. After problem solving with your child, you can move into role playing the safe choice. You can say, "Show mommy/daddy how you can make safe choices. Let's pretend." Now act it out. Remember to PRAISE your child for making a safe choice. How did it make you feel to see your child make safe choices? Tell them!
- 9. Wrapping things up, remember to remind your child of the solution you and your child came up with. Say something like, "What kind of hands do we need to have?"Your child can be pleased to be able to reply, "Safe hands!" Remember to praise them and be excited. If your child sees how pleased you are, the future will look a little brighter for all.





Helping Your Child Love to Learn

Learning includes reading, writing, speaking, and listening. When parents and schools work together, children gain skills they will enjoy for a lifetime.

Useful tips:

- Read aloud with your family as often as possible.
- Take time every day to listen and talk with your family about daily events.
- Be a good role model by writing and reading at home.
- Make writing tools available-paper, pencil, markers and books.
- Encourage your child to write in a personal journal.
- Visit the school and public library; get a library card for each member of your family.
- Start a personal library of books that your child may keep at home.
- Let children select books based on interest rather than ability.

- Share written messages or letters with each other.
- Read the newspaper and share local, state, and national events.
- Parents play the most important role in helping their child develop a lifelong interest in learning.
- Visit your child center/home care or school and talk with her classroom teacher and school librarian for more suggestions about learning activities at home.
- Vermont bookstores and public or school libraries offer a rich selection of resources for all children.
- Learning is a family affair!

— Joan Fingon, Vermont PTA



Learning Disabilities: A Special Challenge

Are you concerned your child may be one of over eight million youngsters who has a learning disability? If your child's school achievement is not on the same level as his overall intelligence, a good possibility exists that your child may have a learning disability. He may experience frustration, anger with himself and school and a lowering of self-esteem. Generally, such a student becomes "turned off" by school and loses interest in learning.

ost learning-disabled students exhibit some of the following characteristics. The fact that the student cannot function in school so as to achieve at a level in keeping with his ability is key.

1. Language

- · Trouble pronouncing words
- · Limited vocabulary for age
- · Difficulty following directions
- · Low reading comprehension skills
- Weak writing skills
- Poor spelling
- · Trouble explaining himself-searches for words

2. Memory

- Trouble with learning of alphabet, math facts, months, days of the week
- Difficulty with organization of personal things and school materials
- · Learning new skills requires a lot of repetition
- · A hard time giving back learned information
- Difficulty studying for tests-frequently knows material at home the night before but can't do it for the test the next day
- Works at a slower pace than others his age

3. Attention

- · Trouble sitting still
- · Appears restless
- · Leaves tasks incomplete
- Impulsive
- · Makes seemingly careless errors
- Distractible
- Inconsistent

- A hard time managing his own behavior
- · Knows a lot of small bits of unrelated information

4. Fine Motor Skill

- Clumsiness as a pre-schooler
- Avoids drawing activities
- · Difficulty holding a pencil
- Hard-to-read handwriting. Avoids writing

5. Other

- A hard time managing physical space
- Difficulty interacting in social situations
- Misbehavior as a way to ask for information and new skills
- Few friends

If your child learns differently, then the school must provide a program that teaches to his learning style. If you as a parent have to teach your child, rather than simply reinforcing or helping him practice skills he supposedly learned in school, it is time to visit the school. When approaching the school, it is most important that you and the teacher share a common goal-the child's wellbeing — and are not on opposite teams.

A child with learning disabilities presents many unique challenges to himself, his family, and his school. It is most important to bring a feeling of success to your child by looking for his strengths and communicating these strengths to him. Seek support from other parents who have had this experience. You are not alone although this feeling may surround you from time to time.

Support groups are an excellent place for parents to express feelings safely and receive help. For information on finding support groups, call the Vermont Family Network at 1-800-800-4005, Circle of Parents at 1-800-CHILDREN, or 211.

— Mary Jean Thielen Pine Ridge School, Williston,VT 05495

Understanding, the Most Important Grade


Grades are not everything.

Your child may excel in many areas and still not bring home the grades you expect.

Here are some tips at report card time:

- Sit down with your child and look over the report card.
- Ask your child what she has done well.
- Praise your child. Find at least one good thing: attendance, or no tardies!
- Be calm! Let your child tell you about the grades.
- Ask how you can help your child do better.
- Ask what your child can do to make better grades.
- Make a plan with your child's teacher and your child to do better.

Prevent Child Abuse America





WRIGHT & MORRISSEY, INC. GENERAL CONTRACTORS

99 Swift Street • Suite 100 South Burlington, VT 05403

> PO Box 421 Burlington, VT 05402 (802) 863-4541 Fax: 802-865-1253



When Kids Fight

It's hard to listen to kids fight. Parents feel frustrated, angry and often helpless. They feel irritated because they have to decide when to ignore fighting (which is most of the time) and when to try to stop it (not often). Usually kids fight less if adults:

- Don't compare kids to one another ("If he can do it, so can you.") Comparisons make kids feel as if they are competing and they are more likely to fight.
- Ignore as much fighting as possible. If you pay attention to fighting, kids learn they can hook you into their problems.
 Let them learn to solve their own problems.
- Don't try to find out how a fight started or who started it ("All right, who hit first?" or "Well, what did you do to him?")
 Each one will blame the other. If necessary, separate the fighters for a few minutes.
- Let kids say their feelings ("I hate my brother," "I feel like bashing him", "I wish he'd never been born"). These feelings are NORMAL and will not go away because you say you don't want to hear them. Let kids know their feelings are okay ("I can tell you're really angry with him") but hitting someone is not okay.
- Give kids permission to do something to get their angry feelings out (run, take a break from playing together, breathe) in ways that don't harm anyone.

- When kids are hitting each other, you can say, "We don't hit; I'II give you one minute to solve the problem without hitting" or "You have a choice. You can stop fighting and keep playing the game or you can put the game away until you're ready to play without fighting." If this doesn't work, or if the fighting starts again, say "I can see you're still not ready." Take the game away, saying, "Perhaps you'll be ready later." When they ask for the game back, you may say, "I'm glad you're ready to play together now."
- Set a good example. Don't hit your children or anyone else.
- Praise kids and hug them when they cooperate with each other. Praise them for solving their own problems.

©1987 Jacy Showers, Ed-D., Director, Ohio Research Institute on Child Abuse

Prevention

Distribution by: League Against Child Abuse, Ohio Chapter, Prevent Child Abuse America, 360 S. Third Street, Columbus, Ohio 43215



Children at Home Alone

There is no magic age when a child is ready to stay by herself. All children are different, but a child under nine should never be left alone. To help you make a decision consider the following:

- How does the child feel about the situation?
- Look at her age in relationship to her growth behavior and judgment.
- What are the responsibilities your child will be left with?
- Will she be able to handle those responsibilities?
- How long will she be left alone? The first few times should be quite short. You will be able to stay away longer once she feels more confident about her safety.
- What are the safety risks if your child is alone? (fires, accidents, burglaries, etc.)
- Can your child say no to peer pressure if friends encourage her to break rules in your absence?

Whether children are home every day after school or once in a while when parents need to run errands, the experience can be made safer and more fun with some of the following tips:

- Remove fire hazards and install smoke detectors. Hold fire
 drills with each child "practicing" what she is to do and where
 she is to go.
- Teach the children basic first aid and have a first aid kit available.
- Have the children rehearse emergency (911) calls giving their full address and directions if necessary.
- It is important that ground rules be established. This avoids confusion about what you expect and adds to the child's own sense of security. Careful planning can help insure physical safety and emotional well-being for your child.
- Review safety rules such as not playing with matches, knives, or scissors.
- Have clear understanding about use of ovens, stoves, and other appliances.
- Instruct children not to tell callers they are alone; say that the
 parent is busy and offer to take a message. If a call seems suspicious, tell them to call you or another adult.
- Be sure to tell children not to open the door when you are not at home.


- Encourage the child to discuss feelings about being alone. If a child seems afraid, help her to talk about it and help her feel safe.
- Set up an emergency plan with a relative, friend or neighbor who may be unable to care for your child but who would be willing to be called by the child for advice and reassurance in "small emergencies" when you are unavailable by phone.
- When you leave, post the house address and important phone numbers where she can easily see it.
- Establish a daily routine in which your child calls you or the designated person when she arrives home.
- If your child comes home after school, give her keys and an attractive key chain. The keys should be carried out of sight so that the child isn't easily identified as being on her own.
- Provide at-home projects and materials as well as nutritious snacks.
- Arrange some after school activities such as clubs, scouts, sports, or library. If you need help with transportation, make arrangements to trade weekend driving or sitting with other parents.
- Afterward, praise your child for doing a good job. You may be
 pleasantly surprised at how readily and how well she assumes
 responsibility when prepared and given the opportunity.

Books

Key Facts for Latchkey Families, by Family Services, 222 19th St., Norfolk, VA 23517

Handbook for Latchkey Children and Their Parents, by Linette Long

Prepared for Today, from Boy Scouts of America (No. 3941




Learning More: Turn The TV Off!!

Kids like television because it has pictures, sound, and action. Shows like "Sesame Street," "Barney," "Reading Rainbow" and "Bill Nye the Science Guy" can help kids learn about letters, numbers, colors, words and how things work. Children can also see adults and kids having fun and solving problems together. Parents like television sometimes just because it gets kids out of their way. On the other hand, television can have a bad effect on kids and give them messages parents really don't want them to have. The way characters in programs act with each other is often violent and dishonest, even in cartoons. Kids can start to believe that this is how people act toward each other in real life, and that it is okay.

et's face it; we live in a "TV Culture". Most American households have a TV and the majority has more then one. You can get TV by cable or satellite; you can even get TV on the computer now. You have the option of hundreds of channels from music to history to science to sit-coms. With so much to choose from why would anyone want to turn it off? Well, there are some very good reasons to "Turn the TV OFF!"

When a baby is born there is still a lot of brain development, which needs to occur. Nerves are connecting and forming a protective sheath called myelin. Once these connections are made and myelin is formed, it is permanent. The important thing that parents need to know is that the environment can affect how the nerves connect. Visual input to the brain of the infant will determine the way the nerves connect to each other. In the April 2004 edition of the medical journal, "Pediatrics", a study was presented which showed a link between infants who watched TV and the development of Attention Deficit Disorder (ADD). This study showed that for every hour of television watched per day, two groups of children (ages 1 and 3) faced a 10% increased risk of having ADD. It is probably not the content of the show that affects brain development but rather the "unrealistically fast-paced visual images typical of most TV programming" and commercials that re-wire the developing brain. The American Academy of Pediatrics



If watching TV cannot be avoided, try the following:

- Have a "rule" that no one eats in front of the TV only water drinking.
- During commercials, have your children do sit-ups, jumping jacks or running in place. This way, TV watching becomes an "action" activity instead of a sedentary activity.

TV watching is best as a last option for your child.

(AAP) recommends that infants and children less then two years of age not watch any TV.

When children watch TV, it is best to have rules. Some suggestions for reasonable TV watching are:

- 1. Turn the TV on just for the special shows you want to watch and then turn it off. Children will learn to do this as well instead of just turning it on and "vegging" out with it.
- 2. Watch TV with your children and explain the difference between what is pretend and what is real. Tell them what you agree with and what you don't agree with.
- 3. Pick educational programs right for the age of your child instead of letting them watch soap operas or nighttime television.
- 4. Avoid using television as a "babysitter". Children will get the idea that you think watching TV is good for them.

Another reason to turn off the TV is because it leads to a sedentary life style which promotes obesity. Americans are becoming obese at an alarming rate. There are many factors contributing to this but one main factor is increased TV watching. Make TV an activity. Encourage young children to play games, go outside or read books.

Bottom Line: Less TV is GOOD!

By Karyn M. Patno, MD.

Positive Discipline

To many people, discipline means verbal or physical punishment. But actually, "to discipline" means "to teach." Discipline should therefore be a positive way of helping and guiding children to achieve self-discipline. Parents' beliefs about what is good discipline will have a great effect on how their children live their lives and get along with others. Here are a few ways you can discipline your children without hitting them.

- **Set a good example.** Children learn more by how parents act than by what they say.
- **Praise children for their accomplishments.** Let children know you appreciate their efforts.
- Involve children as much as possible in making family rules and decisions. Children are less likely to break rules that they have helped establish. Involve them in determining the consequences for breaking the rules, too, so they know what they're risking.
- Try to ignore unwanted behavior unless it is causing harm to people or is otherwise destructive. But do be honest with a child about the behavior that is annoying to you or other adults.
- Act quickly when young children behave inappropriately. Their attention span is short, so they may not link the action to the discipline if the time is too great.
- **Help your child develop inner control.** Remember that young children do not have the self-control needed to follow all the rules all the time, so don't place temptation in their path.
- Encourage independence in your children. Let them make decisions that affect their lives, such as what clothes to wear or what food to order in a restaurant.
- Take time to listen especially if they have a problem. Offer guidance if -they ask for it, but don't impose your views on them. They can only learn if they think out the answer themselves.

- Be flexible. Some rules may work when a child is young but are not necessary as the child gets older and more independent.
- Set consequences that are not harmful in any way, but ones
 that the child does not like. For example, remove the child
 from a stimulating environment or take away certain privileges
 for a set period of time.
- Logically relate consequences to the behavior. For example, if
 your child does not pick up his toys when he is supposed to,
 take them away for a few hours or a few days, depending on
 the age of the child.
- Provide the consequence as a choice, so that it is the child's
 decision. For example, if your child is playing too roughly with
 other children, you could say, "Your behavior is upsetting me
 and the other children. You can either play gently with them or
 go for "time out." You decide."
- Give children responsibilities, including household chores.
 Having something important to do can help children achieve independence and develop high self-esteem.
- Remember hitting or spanking is never okay.

The National PTA@, 700 N. Rush St., Chicago, IL 61611-2571. ©1990. The National PTA. Permission to reprint is granted; please credit National PTA.



Selecting the Right Pet for Your Children and Making the Introduction

or many children, the family pet is their best friend—a companion who not only provides unconditional love, but also teaches them about friendship, responsibility, loyalty and empathy. While most family pets are cats and dogs, other animals may also be appropriate for children. Rabbits, hamsters, gerbils, guinea pigs, small birds, and fish can make great family pets, as long as they receive the specialized care they need.

Pets may become upset by too much petting or stimulation. Teach your child to heed warning signs such as hissing, lip curling, retreating, and growling, that indicate her animal friend wants to be left alone. Other people's pets may feel and display discomfort if your child touches or even approaches them. Tell your child to get permission from an adult before touching another pet. Explain how some pets may feel threatened when stared at, cornered or hugged. Animals in pain may lash out or bite anyone who tries to touch them. Teach your child to leave an injured pet alone and to tell an adult about the animal immediately. Some dogs get excited and may even become dangerous when children scream and run.

Teach your child appropriate behaviors around dogs. Dogs contained in yards or cars may try to protect their territory if approached. Teach your child not to tease or get close to them. Dogs may become overly excited and dominant during games such as tug-of-war or wrestling, possibly injuring a child in the process. Teach your child not to play such games with dogs and to instead play fetch with a ball or Frisbee[®].

How Can I Help My Pet Feel Safe?

Pets, like children, need time to adjust to new surroundings and circumstances and need opportunities for downtime. Provide pets with a place of their own where they can retreat from children. Don't put your pets in situations where they feel threatened. For example, dogs left alone in yards can be accidentally or intentionally teased by neighborhood children. What's more, pets live longer, healthier and safer lives when kept indoors with the family.

How Can My Child Help Care for a Pet?

Allowing children to help care for a pet teaches responsibility and instills a feeling of competency and accomplishment. Choose tasks appropriate for the age of your child. Even young children can be involved in caring for an animal friend—selecting a new toy or collar, assisting with grooming, or carrying a food can.

How Can I Teach My Children to Take Good Care of Pets?

The best way to teach your children how to be responsible pet caregivers is to be one yourself. This should start before you even get a pet—make sure you have realistic expectations about pet ownership. And most importantly, select the right animal for your family at the right time.

As soon as you bring a pet into your family, set up and enforce rules regarding proper pet care. For example, tell your children not to pull the animal's tail, ears, or other body parts, and insist that they never tease, hit, or chase the pet. Teach children how to properly pick up, hold, and pet the animal. These simple lessons are essential to helping children become responsible caretakers.

Although certain pet-care activities must be handled by adults, you can still include your children by explaining what you're doing and why. For example, when you take your pet to the veterinarian to be spayed or neutered explain to your child how the operation not only reduces pet overpopulation but can also make your pet healthier, calmer, and more affectionate. Involve your children in pet-training activities, which will not only make your pet a more well-mannered family member, but will also teach your child humane treatment and effective communication.

Ultimately, your children will learn how to treat animals—and people—by watching how you treat the family pet. They'll study how you feed, pet, and exercise your companion animal. Children will pay close attention to how you react when a pet scratches the furniture, barks excessively, or soils in the house. Frustrating as these problems are, giving the pet away is not fair to the pet and your children. It also sends the wrong message about commitment,

trust, and responsibility. When faced with pet problems, get to the root of the problem.

Often a veterinarian, animal shelter professional or dog trainer can help you resolve pet issues so you can keep the whole family together.



Taking Your Child to the Hospital

Your child must go the hospital. Like most parents, you'll probably be concerned and unsure about what to expect. There are many people who can help to answer your questions. There are also people who can help to support you and your child with information or resources. Finding these resources, getting your questions answered and your concerns heard is sometimes the best preparation for taking your child to the hospital. Following are some important guidelines to remember:

- Get Information
- Ask Questions
- Get Support For You and Your Child
- Support and Inform Your Child
- · You and Your Child Have Rights
- At the Hospital: You have the right to ask any questions you want about your child's care. You know your child best. You are your child's advocate in the hospital and have the right to question all aspects of your child's care. You can get information from hospital staff, your doctor(s) and the hospital social workers. Ask about care in the hospital, procedures, costs of care at home afterwards anything that is important to you and your child.
- Supporting Your Child: Remember, the more informed you are, the more you will be able to help your child understand what is happening. The information that you give your child will depend upon his age and interest. Your understanding can help your child feel more secure and less frightened in the hospital. And even more, parents who feel informed and in charge will be more emotionally available to give support to their child.
- Other Parents: Many times you can get helpful information from friends and other parents who have gone through similar experiences. Talk with others about your questions. This can be a helpful way to prepare for doctor appointments and for the hospitalization. As you talk with others, write down your questions and fears. If you have them written down, you'll remember them and they will be easier to talk about when you are talking with medical staff.



 Outside of the Hospital: If you need more information or help, your doctor can often refer you to other agencies for assistance. Sometimes, you may need to find help or information on your own.

In the back of this book is a list of agencies that could assist you. Do not hesitate to call any of them. If they cannot help you, they will help you find the right place.

@Lisa Horel, 103 Palmer Drive. Los Gatos, California 95030.

Parenting in a Military Family

Military families face many issues raising young children. Multiple deployments, combat injuries, and the challenges of coming home can have far-reaching effects not only on soldiers, but on their families. In Vermont, there are approximately 3,300 service members in the National Guard and 1,000 in the Reserves. In 2010, 1,500 Vermonters were deployed to Afghanistan. Nearly 80% of Vermont service members are married. There are also over 53,000 veterans living in Vermont.

Challenges for Military Family Members

Military service members often feel a high level of stress when they know they are about to be deployed. While they are away, they often worry about their children and spouse or partner. When they return home, they may have problems as a result of their service, and all family members face re-adjustment issues. A growing number of service members have been exposed to combat and have post-traumatic stress disorder (PTSD) and/or traumatic brain injury (TBI). There can also be effects on other family members, particularly spouses and children. This is especially true in situations where there have been more than one or long deployments.

One of the biggest challenges of all can be re-uniting with one's own family. The soldier as well as their spouse or partner must learn how to share parenting once again. Parents returning from deployment often think of their children as being at the same age and stage of development as when they left. This can lead to "missteps," difficult re-entry, and a sense of grief and loss for time missed. There is also a huge re-learning curve for couples in reuniting and dealing with one another's new ideas, activities, and

changes that may have taken place during deployment.

Strategies to Help Children

Children who are facing deployment of a parent or who have a parent deployed often show stress reactions and behaviors that are like those of children who have suffered a major loss. The following are ways to help children through their parent's deployment:

- Make sure children know they are loved! Whenever there is a stressful situation in a family, most children believe that it is somehow their fault. Providing them with consistent, loving assurance will help a great deal.
- Learn about the location where your soldier is serving. Use the tools at your fingertips...the internet, a map, or a globe. Learn together about where the service member is going. Learning about the geography, weather conditions, cultural norms, etc. can ease the fears of children, and yours as well.

continued on next page



Parenting in a Military Family, continued

- **Be truthful.** Talk with children in ways they can understand, but be truthful. Listen to the questions they ask and answer simply. If the people around children can be honest yet sensitive, it opens the door for them to ask their questions.
- **Share your feelings.** Children may not be able to share their feelings easily. It will be very helpful to them if parents, or even trusted extended family members and friends of the family, talk about some of the feelings that they are experiencing. By doing this, you let them know that feelings, such as anger, fear, sadness, and even pride, are all okay and normal.
- **Parent as a team.** The most important way the parent at home can help their children keep a sense of stability is to maintain the feeling that you and your partner are parenting as a team. Children will feel better knowing that their parents are communicating, problem-solving, and meeting challenges together.
- Communicate with teachers and others. It is very important to communicate with those who also care for and guide your children. Talk with your child care provider about what is going on. Let your children's teacher and school in on what is happening. Consult with your child's doctor, as needed.

Heather Green Hinckley, Family Support Programs Coordinator for Rutland, Bennington, and Addison Counties (and a military spouse) and Steven Ness, PhD, Family Support Programs Manager, Prevent Child Abuse Vermont


Call PCAVT at 1-800-CHILDREN.

Vermont National Guard: 1-802-338-3076 www.vtguard.com

Not only is there information about recruiting and links to all divisions, this website is also a resource for military members and their families during peacetime as well as times of training and mobilization. Resources include family readiness programs and family assistance centers which provide a variety of useful information, including assistance with a full range of situations and problems that can arise for families around deployment. Contact Mary Blow, Family Support Program Manager, Vermont National Guard, at (802) 338-3076 for further information.

Tarrant | Gillies | Shems Attorneys at Law

44 East State Street Montpelier, Vermont 05602 802-223-1112



Protecting Your Child from Sexual Abuse

Open communication throughout childhood is very important.

- Talk with your child every day and take time to really listen and observe. Learn as many details as you can about your child's activities and friendships. Encourage him to share good experiences and difficulties with you.
- Open up healthy communication with your children about sexuality, using simple and accurate language. After all, it is offenders who rely upon our silence!
- Teach children to identify their feelings, including the feeling of being mixed-up or confused. If they ever feel mixed-up or sad, let them know they can always ask you for help.
- Remind your child that sometimes we like touching and sometimes we don't, but that touching is **never** a secret. Children can say "no" to touching and that they must not touch someone else who says, "No to touching."

If You Think Your Child Has Been Abused:

- Believe your child. Children rarely lie about sexual abuse.
- Praise your child for telling you about the experience.
- A child may feel they somehow are responsible for the incident. No child is ever responsible or at fault for abuse, and adults can tell children this truth.
- Control your reaction. Try to appear calm even if you are feeling upset inside.
- Remember that taking action is most important. If you don't, your child and other children may continue to be at risk.
- Don't blame yourself. Sexual abuse is a fact in our society. Many people who molest children have access to them through their jobs, family, or community activities.
- Report the suspected abuse directly to the Vermont Department for Children and Families; 1-800-649-5285.

Grooming refers to the subtle and gradual process of building trust with a child and/or parents. This process may take place over weeks, months, or even years before any abuse takes place.

Offenders often start by grooming adults to ensure that their time with the child is welcomed and encouraged.

What to look for

While none of the indicators listed below necessarily indicate that a person is grooming your child or family, they are things to watch out for and ask questions about. Pay particular attention when an adult or older youth:

- Seems overly interested in your child and creates opportunities to spend time alone with him/her.
- Gives special privileges or gifts to your child.



- Befriends your family and shows more interest in a relationship with your child than with you.
- Plays with your child in a way that makes you uncomfortable.
- Seems "too good to be true" (e.g., babysitting for free, taking your child on special outings).
- Creates opportunities to be around your child outside the context of their given role.
- · Engages in digital communications (emails, text messages, social media direct messages, etc.) with your child.

What to do

If an adult or youth who is older than your child is crossing boundaries with your child, you can:

- In general, discourage adults and older youth from having one to one time with your child.
- Talk with a person who has crossed a boundary and tell them the appropriate boundary or expectation. For example, "I noticed that you tickled my child after he / she said stop. We are teaching children to respect other's boundaries around touch, so please do so as well."
- Report boundary violations to other adults who care for your child so that they can look out for your child. For example, you learn that a teacher is spending one to one time with one child at the school. You tell the principal of this and request the school have a transparency policy to prohibit this behavior.
- Check in with your child to see if they are experiencing any confused or mixed-up feelings about any of their relationships with adults or older youth. Let them know you are listening and are ready to support them by asking that person to respect your child's boundaries.

Vermont Department for Children and Families, 2010. Step Up: Protect Children from Sexual Abuse (with edits by Prevent Child Abuse Vermont)

Families and Death

The Impact of Death on Children

By the time most of us are twelve years old, we understand that death is a necessary part of life — that all living things must die, that this stopping of life is inevitable and irreversible. Yet, even for adults, death and dying remain the most frightening of things we must deal with, and this fear often reduces us to feeling like children ourselves, once again: overwhelmed, out of control, at a loss as to what to do and how to behave. As parents, we must come to grips with the reality of death, find simple ways of explaining it to our children, and create our own family strategies to help them — and ourselves — cope with the many feelings of grief that come with losing someone we love.

Explaining Death to Children

It is vital to give even pre-verbal children explanations of death when a pet or friend or family member is dying or has died suddenly. Begin with the simplest, concrete and physical description of death as "stopping." This will give you a chance to calm yourself and thus reassure your child with your matter-of-fact voice. "Our dog Mac is dead. His heart stopped working because he was sick and the medicine didn't work. Everything living must die, the flowers, the trees, animals, and people too. When someone is dead he stops breathing, stop moving, stops eating, stops sleeping..." Kids readily understand this because it fits their own observations of nature.

Next you must reassure your children that they are safe and make it clear to them what has changed and what has not, in terms of their daily routines. "Mac is never coming back because he is dead. But Mama and Daddy will still be here when you come home." Then children need to know what they can do about this death thing — we all feel better when we know what is going to happen next and what we can do to help. "We can bury Mac in the backyard and you can help dig the hole. We will put his body in it, then cover it up with dirt. All living things go back to being part of the earth when they die. We can plant some flowers on top of the dirt, so Mac's body will help the flowers grow. This is the great circle of life-to death-to life."

Many parents fear answering their children's questions about death, but it is not necessary to have all the answers. It is vital that children get the message from you that their questions are welcome, and this is an open subject to continue exploring as they grow more and understand more — just answer what you can honestly, then reassure the children that these are important questions that people have been wondering about for thousands of years. Then ask them, "What do you think happens to someone after he dies?" Kids always have their own ideas, and pick up others from popular movies and books. Show them that great music, paintings, and poetry have all been created by all people of the

world, trying to understand death just as they are.

Coping with Feelings of Grief

The trauma of losing a loved one to death can cause all of us to regress and become child-like, self-centered, and unable to help ourselves, let alone our children. The closer the death is to you the more you may need outside support for your child. Be sure to inform any teachers and care givers of the situation. Know that your child may return to younger behaviors such as sleeping with you, wanting to be rocked, tantrums or bed-wetting. These are normal, unconscious efforts to return to a time when life felt safer, and you should indulge them for a while.

Grief has a wide variety of expressions and you may see your child act out death situations in play. This is a healthy attempt to gain control over what is big and mysterious about life. You can encourage creative expressions of grief by drawing pictures of who died, using clay to act out what happened, and writing or telling a story about the event. It is very important that the children have opportunities to participate in rituals of remembering the dead loved one. This can be as simple as lighting a special candle together at the particular time when the grief seems to be bothering the child, or on holidays, birthdays or anniversaries of the death. This teaches children how to remember loved ones and to be comforted by memories and actions, rather than hiding from them in fear of becoming upset or upsetting the family.

Remember that your child needs to learn that death is a natural part of life, no matter how traumatic the dying may be. And feelings of grief and the mourning process are the normal way we understand and adjust to the loss of someone important. Children will naturally grieve in healing ways if we adults give them approval and support for these activities and lots of love during this difficult process. And you don't have to go through this alone - your local library has many books for children and adults about death, and every part of Vermont has a local hospice with counselors experienced in helping people cope with grief.

Media and Children

edia is becoming more and more a part of American family life. According to the Kaiser Family Foundation, 68% of children ages 8-18 have a television in their bedroom and 37% have cable or satellite television wired into their bedrooms. Almost half of this age group have some kind of video game system in their bedroom. All of this access to media means that children are using non-school-related media for more than 6 hours each day, or 44 ½ hours each week! If children are spending this much time with media, it is very important for parents to consider the effects media can have on children.

Very young children are also exposed to television, videos, DVDs and video games. Over 80% of children age 6 months to 6 years use some type of screen media every day. Children in this age group spend about an hour and a half in front of the television every day, compared to 40 minutes of reading or being read to.

It is important to note that the American Academy of Pediatrics recommends no screen time for children ages birth to 2 years and that children over age 2 watch no more than 1-2 hours a day of quality (educational and nonviolent) programming. The first 2 years are crucial for physical, intellectual, social and emotional development. However, videos and DVDs that claim to enhance an infant's intelligence are one of the most popular baby shower gifts. It is important to know that there is no existing research that suggests that these products are good for children.

Consider these statements:

If your child watches three to four hours of non-educational TV per day, he will have seen about 8,000 murders on TV by the time he finishes grade school. (American Academy of Pediatrics).

A study at the National Institute of Mental Health found that children who see kindness on television tend to imitate it. For this reason, you may want to limit their viewing of violent programs and encourage them to watch shows that promote ideas about caring and helping. (American Academy of Pediatrics).

Even television shows and commercials targeted toward very young children have messages about sexuality, including dress, body image, relationships, etc. Research has suggested that the more sexually explicit television a child watches, the earlier they will become sexually active.

Media usage has also been shown to have an impact on a child's nutrition and activity level. Television and video games are very passive activities, and commercials are filled with advertisements for junk food.

Suggestions for Parents and Caregivers

Below is information on electronic ways to monitor what kinds of programming can be shown on your television. However, no safety plan you can put in place is better than watching television with your child. When watching TV with your child, talk about what might happen in the 'real world' if someone did the kinds of things that characters on TV do. Helping our children to look at television, movies and advertisements critically is an important gift we can give them.

TV Ratings (from www.tvguidelines.org):

All Children

This program is designed to be appropriate for all children. Whether animated or live-action, the themes and elements in this program are specifically designed for a very young audience, including children from ages 2 - 6. This program is not expected to frighten younger children.

Directed to Older Children

This program is designed for children age 7 and above. It may be more appropriate for children who have acquired the developmental skills needed to distinguish between make-believe and reality. Themes and elements in this program may include mild fantasy violence or comedic violence, or may frighten children under the age of 7. Therefore, parents may wish to consider the suitability of this program for their very young children.

Directed to Older Children - Fantasy Violence

For those programs where fantasy violence may be more intense or more combative than other programs in this category, such programs will be designated TV-Y7-FV.

General Audience

Most parents would find this program suitable for all ages. Although this rating does not signify a program designed specifically for children, most parents may let younger children watch this program unattended. It contains little or no violence, no strong language and little or no sexual dialogue or situations.

Parental Guidance Suggested

This program contains material that parents may find unsuitable for younger children. Many parents may want to watch it with their younger children. The theme itself may call

for parental guidance and/or the program contains one or more of the following: moderate violence (V), some sexual situations (S), infrequent coarse language (L), or some suggestive dialogue (D).

Learning More:

Media and Children, continued

Parents Strongly Cautioned

This program contains some material that many parents would find unsuitable for children under 14 years of age. Parents are strongly urged to exercise greater care in monitoring this program and are cautioned against letting children under the age of 14 watch unattended. This program contains one or more of the following: intense violence (V), intense sexual situations (S), strong coarse language (L), or intensely suggestive dialogue (D).

Mature Audience Only

This program is specifically designed to be viewed by adults and therefore may be unsuitable for children under 17. This program contains one or more of the following: graphic violence (V), explicit sexual activity (S), or crude indecent language (L).

Information about the V-Chip (from www.tvguidelines.com):

Is there a V-Chip in every television?

The V-Chip is in every television set 13 inches or larger manufactured after January 2000 and some sets sold after July 1, 1999. This means if you bought a new television set after July 1, 1999, your television is most likely equipped with a V-Chip.

How do I program and activate the V-Chip?

Each television set's V-Chip works a little differently. Once you understand the definition of each rating and content label, programming and activating the V-Chip is as simple as following the set-up procedure which can be found in one of two places:

1) the television on-screen menu options, or 2) the written instruction guide included in the owner's manual. The V-Chip will only be activated if you select the option to do so.

How do I ensure that my child will not de-activate the V-Chip?

To activate the V-Chip, a parental lock code is required. This identification number acts as the password to activate, de-activate, and change the settings of the V-Chip.

Does the V-Chip turn off when I turn my television off?

Turning the television off will not turn off the V-Chip. It will continue to block programs when the television is turned on again.

What Do We Mean By MEDIA?

Children of all ages are encountering media in all its forms. Here are some examples:

- Television
- Print (newspapers, magazines, books)
- Music & Music Videos
- Computer & Internet
- Video Games
- · DVDs and Videos

What type of programming does the V-Chip block?

The V-Chip can block programming by age-based category or content label. For instance, if you want to block all TV-14 programs, you can do so by selecting TV-14. If you only want to block TV-14 programs that contain higher levels of violence, you can select TV-14-V. You should also know that when you block a particular rating or content label, all categories above that will be blocked. For example, if you block all TV-14 programs, all TV-MA programs will also be blocked. If you block TV-14-V programs, all TV-MA-V programs will also be blocked.

Can the V-Chip block out motion pictures that carry the MPAA rating?

Motion pictures that are uncut and unedited can run on premium channels (e.g. HBO and Showtime). You can set the V-Chip to block these programs using the MPAA rating system.

For more information on media's effects on children, please consider the following resources:

- Vermont Parents Help Line: 1-800-CHILDREN
- American Academy of Pediatrics: www.aap.org
- Campaign for a Commercial Free Childhood: www.commercialfreechildhood.org
- Kaiser Family Foundation: www.kff.org
- · Television Ratings: www.tvguidelines.org
- Video Game Ratings: www.esrb.org

— Courtney Gandee, MSW

Families and Divorce

The Impact of Divorce on Adults

Divorce is a very painful process for all involved. Parents often feel anger or hostility and experience grief and loss. Divorce is not only the loss of a marriage, but also often severely affects finances, lifestyles, friendships and family ties. Uncertainty about the future brings stress. It is natural for parents to feel confused, isolated and depressed.

While it is difficult to do at a time of such intense feelings, it helps greatly if both parents avoid blaming one another for the marital problems and begin working toward a successful parenting relationship.

The Impact of Divorce on Childern

Children experience fears about their future. They feel a great sense of loss through the separation from one of the two most important people in their lives.

Young children often feel some responsibility for the breakup. Their behavior may regress and they may feel rejected by the leaving parent.

Older children often display anger at the parent they perceive as responsible for the separation. Their sense of personal identity is shaken. They suffer from issues of loyalty to one parent or the other.

Teens often feel a sense of right and wrong and may blame one parent. They also are affected more by financial insecurities. Teens have a need to confirm their sexual identity which can be confused by the ending of their parents' marriage. A new awareness of their parents as sexual beings may make them feel uncomfortable.



Guidelines for Parents

- Give children permission to feel positively about both parents.
 Children gain their own self-esteem from their concept of both parents. When children are not allowed to feel good about both parents, their own self-esteem suffers.
- Acknowledge that this is a painful time for everyone, and allow time for you and your children to adjust.
- 3. Parents must end their conflict and move forward. Continuing bitterness and conflict is more damaging to the children than the divorce itself.
- 4. Reassure children that they are not to blame for the breakup, and that they will continue to be cared for and loved, even when they don't express these insecurities.
- 5. Keep your criticisms and anger toward the other parent away from the children. This may be difficult, but it is essential.
- 6. Provide consistency wherever possible in friendships, school, daycare, neighborhoods, etc. Consistency in routine and discipline are important ways to offer a sense of security amidst change.
- Encourage children to talk about the divorce and their feelings.
- 8. Remember the good times and talk about them with the children.
- 9. Seek support for yourself and the children through contacts with important others. Professional counseling may be very beneficial to help you and the children cope with the hurt and changes in your lives.
- 10. Make new goals for yourself. Your life is going forward.

Remember that how well parents adjust to the divorce will in large part determine how well the child will adjust.

> Prepared for the Vermont courts by the Vermont Family Mediation Program, P.O. Box 328, Worcester, Vermont 05682 (802) 223-3408


Being a Stepparent

Anyone who is one knows that being a stepparent is tremendously challenging, requiring the patience and tact of a career diplomat. There are no fool-proof rules for how to do it, but there are some general guidelines that can make your life as a stepparent a little smoother:

- Go slowly: It takes a lot of time for relationships to build. Don't expect to be an instant parent. Usually children have deep attachments to both of the parents even when one is absent and/or not supportive.
- Be a friend: develop a friendship. Spend time with the child doing things you both enjoy. Let the biological parent do most of the parenting, especially the discipline. If he or she wants you to take over a lot of the disciplining resist. Your spouse may be looking for help and relief, which is understandable, but not a solution. Stepparents are not responsible for disciplining stepchildren. It makes things much clearer for biological parents, too, when this is understood.
- Be a team: work with your mate. If something one of the children is doing is driving you nuts don't react, make a date to vent and problem solve with your mate. Let him know that you are not going to yell or scream at his children, but you may need to vent a little in his or her presence. This does not mean that you do not like the child, but that you are feeling frustrated and need to let off a little steam. Then the two of you can problem solve together. This is very important. A new stepparent yelling hitting scaring stepchildren is very damaging to the fragile bonds in a newly formed stepfamily. How you deal with conflict as a blended family will make all the difference in the health of your new family.
- Have regular family meetings. This allows everyone to have a voice. Having family meetings regularly promotes good communication and prevents little problems from growing bigger.
- Take a parenting class with your spouse so that you share a similar philosophy and skills.
- Be respectful of the child's relationship to their other biological parent. Support the child's relationship when you can do so honestly avoid putting that parent down. If the other biological parent is hurtful to the child, still avoid negative talk, but help the child by expressing your caring and affection. Children suffer terribly from torn allegiances and need to feel that they

- do not have to choose even when the other biological parent is obviously a less than great parent.
- Remember being a stepparent means being a friend for life. Be patient as you build this unique and rewarding relationship.

Karen Roos, Central Vermont Head Start



When A Parent Goes to Prison

When a parent goes to prison, it affects the whole family. The parent in prison often feels guilt, sadness and shame. The parent who is left caring for the children often feels alone, afraid, and angry. The children often feel betrayed, afraid, and to blame for their parents' incarceration.

here are many things that the parent who is in prison and the parent who is caring for the children can do to make this difficult time a little easier.

Be informed — get as much information as possible — location of the prison, length of prison sentence, visiting days/times, environment for the visits (play area, physical contact), address for letter writing, what do the inmates wear for clothing, security procedures for visitors (metal detector, items appropriate to bring to a visit).

Talk with your children — children will have lots of questions for both of you. "Where is mommy/ daddy?" "When is he or she coming home?" "Can I come see you?" "Are you OK?" Allow time for your children to ask their questions. Answer the questions no matter how many times they are asked. Being informed as stated above will help you to answer these questions. Do not make promises if you will not be able to keep them, such as "I will be home for your birthday" or "I will talk to you everyday." Answer the questions honestly and in a way that your children will understand, such as "I know it is hard for you to understand why I can not be home with you. You have not done anything to make me leave. I wish I were at home with you right now, but I can't be. I am away from you because I am in jail."

Keep communication open throughout the incarceration - your children will also have feelings that they may not express through their questions. Their feelings may change as time goes by. Don't ignore what is happening. Ask your children about their feelings. Talk to them about their fears. Especially important times to talk to your children are: before, during and after visits (visiting a parent in prison can be scary, but preparing them for what this will be like can help relieve some of that fear), when receiving letters, and around special occasions such as the child's birthday, a school play, and Christmas.

Support and encourage an ongoing relationship between your children and the parent who is in prison — it is beneficial for children to have healthy, nurturing relationships with both of their parents. There are many ways to maintain a relationship with your children while in prison, including visits, letter writing, drawing, and phone calls. You can read the same book as your children and then talk about it or you can learn about a topic that your children are learning about in school and share your information. You can talk with your children about school, their friendships, special occasions, and of course their feelings as well as your own. Let them know that you still love them, even though you can't be with them everyday,

In some situations it is harmful for children to have a relationship with a parent who has been abusive. Social and Rehabilitation Services or the court generally makes this decision.

Focus on the children - children love their parents and don't want to hear bad things about them. Spend your time with your children in positive ways. Do not put down the other parent or question the children about their parents' behavior.

There are many children's books available that deal with a parent going to prison, including:

- When Andy's Father Went To Prison, Martha Whitmore Hickman
- Let's Talk About When Your Parent Is In jail, Maureen K. Wittbold
- *A Visit to the Big House*, Oliver Butterworth

For more information or support, call the Parents' Stress Line at 1-800-CHILDREN.

— Becky Corcoran, Former Director of Family Support Programs,
Prevent Child Abuse Vermont

Parenting a Child with Physical Disabilities

We all dream about what our children will be like when they are born and look forward with joy to their arrival. When we have a child born with, or diagnosed with a disability, our whole world seems to change in an instant. Feelings of shock, panic, numbness, anger, and disbelief are typical. There are so many questions and uncertainties. The first days and weeks can feel overwhelming and isolating. We are suddenly introduced to a maze of services and professionals, jargon and diagnoses. Fortunately, families don't need to travel this road alone.

eople and resources are available to help children with special needs and their families as they navigate this maze. In Vermont we have a commitment from the state to ensure the coordination of services and supports for families with an infant or toddler with a disability. Children's Integrated Services/Early Intervention puts families in touch with people who can tell them about resources and supports that are available in their community.

Another source of support is provided through the Vermont Department of Health, Division for Children with Special Health Needs (CSHN). This program offers families with children who have complex health conditions assistance in getting the medical

Children's Integrated Services/Early Intervention (1-800-870-6758) will provide you with the name and number of a Community

care needed.

Resource Parent in your region. For more information, or to apply for services, contact the CSHN Specialist at the Vermont Department of Health at their toll-free number 1-800 660-4427 (TDD equipped).

Just as it is important to identify resources and supports for our children in our community, it is essential that we, as parents, take time to identify our own needs as individuals. As parents of children with special needs, we do everything for our children that parents of "typical" children do and take responsibility for meeting the special needs of our children. This may involve, for example, regular and frequent medical appointments, home therapy sessions, appointments with physical and occupational therapists, and special educational interventions. We all need to take time to replenish ourselves, to take one day at a time, and to celebrate our strengths and accomplishments.

The pain we initially experience can be triggered again and again throughout our children's lives. Missed milestones, birthdays, holidays, and special events can all trigger strong emotions. When possible, talking about your feelings with your spouse or a trusted individual can help you work through some of your feelings. Talking with other parents who have children with special needs is often helpful. They have experienced similar challenges and can

understand your frustrations, anger, and fears, as well as share in the celebration of the many accomplishments and victories.

If you would like to talk with another parent who may have experienced the same kinds of feelings or have similar questions or concerns, please call the Vermont Family Network at 1-800-800-4005.

Our roles as parents change as our children grow from early childhood to adolescence

and we help them deal with personal changes as well as social and vocational issues. Some of us may become advocates, working to ensure that schools, recreational facilities and community resources provide an appropriate and welcoming atmosphere for our children. Full participation in their community life will help our children develop friendships and relationships that will sustain them throughout their lives.

The Vermont Family Network provides support and information to families regarding the education process and community resources. You may contact them by calling 1-800-800-4005.



Learning More:

Children and Domestic Violence

Children are affected when one parent is physically and/or emotionally abusive to the other. Exposure to violence in the home can be traumatic for children. Children who have experienced domestic violence benefit greatly from the presence of consistent caring adults, increased safety, and ways to express their feelings. There are advocates and children's mental health professionals who may provide support to help children heal.

omestic violence is a pattern of coercive behavior used by an individual to gain and maintain power and control over an intimate partner. People who are abusive may use physical, sexual, emotional and economic abuse to maintain this control over their partner.

Children and teens who are exposed to abuse against a parent/caregiver may feel shame, embarrassment and that they are responsible for the abuse. Children may act out or withdraw, and may feel social isolation. They may appear to be 'always on alert' for scary things to happen. They may show physical signs like sleep or eating problems or experience abuse that is directed toward them. Older children may experience depression, run away, or engage in risk-taking behaviors like using substances.

Children are almost always aware of the abuse — even if they don't 'see' a lot. Each child living in a home where their caregiver is being abused has a unique experience — even children in the same family can be affected differently. How children are affected by domestic violence depends on a number of factors. These factors can provide either strengths or challenges for children and include: the severity and frequency of the abuse, age and developmental stage, gender, birth order, and the strength of relationships that they have within their families and communities.

There are several factors that support children to heal and cope with violence against a caregiver. These include: a strong relationship with a caring consistent adult, safety, structure and predictability, a strong connection to family and community, and supportive ways to express their feelings about their unique experience. Children who live with abuse benefit greatly from the presence of caring adults who support these pathways to healing.

Vermont Statewide Hotlines:

To find your local Domestic and Sexual Violence program,

go to www.vtnetwork.org

Or look in the resource section for programs in your county. The programs of the Vermont Network support victims and survivors of domestic and sexual violence across Vermont, providing:

- Confidential Advocacy
- 24/7 Hotlines
- Emergency Shelter
- Help with the Legal System
- Medical Advocacy

Family members have the right to be safe in their home and no one deserves to be abused. If you are being abused and need support, you can anonymously call Vermont's statewide domestic or sexual violence hotlines where you will be connected to the Vermont Network program closest to you. You will have the opportunity to speak with an advocate who can offer you resources work with you to develop a safety plan for yourself and your children.

— Amy Torchia, Children's Advocacy Coordinator Vermont Network Against Domestic and SexualViolence

Knowing What to Expect:

Early Adolescence

Adolescence is a challenging period for both children and their parents. Three rather distinct stages of adolescence — early, middle, and late — are experienced by most children, but the age at which each stage is reached varies from child to child even within the same family. These different rates of growth are seen in three distinct areas: physically, intellectually, and socially/emotionally. For this reason, adolescents should be treated as individuals, and guidelines for areas such as levels of responsibility should be adapted to the particular child.

t's not always fun for parents, but it is true that teenagers learn who they are by experimenting with and deciding about who they are not. During early adolescence this accounts for the insistence on certain dress and/or music, the fascination for a best friend's family and their traditions, or, possibly, experimenting with the tenets of another religion. When young people do this, it does not mean that their parents have not been clear in expressing THEIR values but only that before teens are ready to adopt any values, they usually want to "test drive" others. Parents can best deal with this by modeling their own fair and humane values and continuing to listen to and learn about their teens.

- Gaining a sense of maleness or femaleness is an important stage of development. Both boys and girls need a period of time in which most of their activities are with members of their own sex.
- Membership in groups is important to the pre-teen. Scouts, athletic teams, and church groups are some ways of meeting that need.
- Having a hero or an adult to look up to is also necessary during this time. Special people outside the family, as well as relatives can be helpful.
- Curiosity about sexual matters increases in this
 developmental stage, so it is important that accurate
 information be made available. Preteens have new feelings
 about their own bodies; when we give them access to
 information, they can find answers there rather than in
 relationships with members of the opposite sex.
- Special athletic, artistic, academic, or musical talents often start at this stage. Areas of potential success should be encouraged and supported as much as possible as a means of helping the child to develop a good self-image.

Growth Areas

Physical – Their bodies are growing and changing; they have a new physical self to get used to. There are also hormonal changes, which the youngster cannot control, that lead to abrupt ups and downs in mood and feelings of vulnerability and irritability.

Intellectual – They begin to think more abstractly as adults and yet their emotions are often so intense that their thinking lacks objectivity. They become concerned with justice and equality. This critical eye on society also often leads to a judgmental eye on parents.

Social and Emotional - They are changing their self-concept and developing a sense of identity. That includes separating from parents, forming new and stronger identification with peers, establishing relationships with the opposite or same sex and choosing and pursuing career goals.

Often parents become overprotective and it is not always in the youngster's best interest. The following story illustrates this point:

Once upon a time a teenage boy was the student of a guru in India. The boy came to the guru one day to report that he had found a cocoon, and he was very excited about it. The guru advised the boy to watch the cocoon and when the butterfly started to hatch out of the cocoon to continue to study and watch but not to touch the butterfly. The boy went home and watched his cocoon for a long time. Finally, the butterfly started to crack the shell of the cocoon. The boy continued to watch for a long time, and very slowly the first parts of the butterfly inched their way out of the cocoon. The boy continued to watch for a long time and the butterfly continued to make the hole in the shell of the cocoon larger and larger and had more and more of its body outside the cocoon.

continued on next page

Knowing What to Expect:

Early Adolescence, continued

Finally the boy couldn't stand it any longer and gently reached in, grasped the butterfly, and helped the butterfly out of the cocoon. The butterfly fluttered up to the ceiling and then spiraled down to the floor and was able only to crawl. The butterfly could not fly. The boy was heartbroken. He ran back to the guru with tears in his eyes and told his story. Upon hearing what had happened, the guru said, "When you helped the butterfly out of the cocoon, you denied it the opportunity to strengthen its wings in the struggle."

Parents often try to do too much for their children and forget to start slowly letting go during adolescence. Giving their youngster the opportunity to do their own laundry, for example, is a way of showing them that you believe they are capable of doing it. Try letting them enjoy occasions to develop responsibility rather than presenting it, as with the laundry, as a punishment.

However, finding the right balance in letting go is very challenging. There are still many dangerous situations that make it important for you to pay careful attention. For example, it is always a good idea to speak to the parents at the home your youngster may be visiting to confirm that there will be adult supervision. Your child may be annoyed with you but it also shows them how serious you are about their safety.

Self-Care for Parents

During this period of developing independence, look for opportunities for your child to spend time with other healthy adult role models. You can use that time to take a break from the intensity of this exciting developmental age and your young person will enjoy input from other sources.

Books

Changing Bodies, Changing Lives, by Ruth Bell, et al You and Your Adolescent, by Steinberg & Levine Between Parent and Teenager, by H. Ginott How to Parent Your Teenager, by Fontenelle



Learning More:

Bullying and Being Bullied

Did you know that between 25% - 33% of U.S. students report having been bullied at school? Bullying is about power over another person, and that power differential can be based on age, size, strength, popularity in school (status), among other things.

Is your child being bullied?


Recognize the warning signs. These may include:

- · Unexplainable injuries
- · Lost or destroyed clothing, books, electronics, or jewelry
- · Frequent complaints of feeling sick or faking illness
- Changes in eating habits. Your child may suddenly begin skipping meals or even seem hungrier than usual
- Difficulty sleeping or frequent nightmares
- Poor grades, loss of interest in schoolwork, or not wanting to go to school
- · Sudden loss of friends or avoidance of social situations
- · Lower self esteem
- Behaviors such as running away from home, self-harm, or talking about suicide

Worried your child might be bullying others?

Recognize the warning signs. These may include:

- Getting into fights (physical or verbal)
- · Having friends who are bullies
- · Showing aggressive behavior
- · Frequent trips to the principal's office or detention
- Extra money or belongings that are unaccounted for
- Blaming others for their problems
- Being overly-competitive



Do you want to talk to your child about bullying?

Statistics show that the majority of children who experience or witness bullying will not tell an adult. There are many reasons a child might not tell, including:

- Many children will fear being seen as a tattle-tale.
- · Kids may fear that telling will make the bullying worse.
- Kids may have been threatened to keep quiet about the bullying.
- Bullying can be embarrassing. Kids may not want the adults in their life to know about it.
- Kids may feel alone in the experience, like no one cares or understands their problems.
- Kids may fear being rejected by their peers and may be afraid of losing the support of their friends if they tell an adult what is going on.

It does not feel good when you find out your child is being bullied, nor does it feel good when you find out your child is the one bullying another child. Below are some things you can do to help your child in either situation.

Things you can do if your child is being bullied:

- Encourage your child to share the good parts of their days and the bad parts of their days with you. Be "askable", which means letting your children know you are available to talk and listen anytime.
- Encourage your child to have/find solid, caring friends.
- Stay in touch with your child's school and make sure adults there know what is going on.
- Enlist the help of a mental health professional or a counselor outside of the school.

Things you can do if your child is the one bullying:

- Stress to your child the seriousness of bullying and that it is not something you will tolerate from them.
- Encourage your child to talk to you about what is going on when they feel like bullying another child.
- Stay in touch with your child's school to make sure adults there know that you don't condone bullying behavior from your child, and encourage open communication between the school and you.
- Spend time with your child strengthening their skills/hobbies and praise them for trying new things.
- Enlist the help of a mental health professional or a counselor outside of the school.

continued on next page



Perform Bully No More! at Your School!

Bully No More!, a new Tams-Witmark show, is a way to begin or strengthen anti-bullying programming in your school. The musical is appropriate for elementary, middle, and high school students. Direction and depth of production can determine the age level.

Music by Jon Gailmore and Vermont author Elaine D.

Sklar. Every cast member has a solo singing part! Costumes can be realistic or avante-garde. Roles can be doubled, and a chorus can be added for a larger cast.

A Discussion Guide for student and adult audiences has

evaluation tools for bully prevention to use in conjunction wit performances, written by PCAVT with contributions by Prevent Child Abuse America.

A portion of all licensing fees will be donated to Prevent Child Abuse Vermont. Visit the Bully No More! website at www.bullynomoremusical.com to find out everything about the show, and to order the guide. You may also call 1-800-975-7147.

Write to info@concordtheatricals.com to order a perusal copy, scripts, music, and to license the show.

Bully No More! contributes to a safe and positive environment and may just change someone's life!

Bullying and Being Bullied



To learn more about what bullying is, to find tips on how to talk to your child about bullying, or for more information on what to do if you know or suspect bullying has occurred, you may call 1-800-CHILDREN or please explore the following resources:

- http://preventchildabuse.org/resource/ parenting-tip-talking-about-bullying/
- http://preventchildabuse.org/resource/ parenting-tip-cyberbullying/
- http://preventchildabuse.org/resource/preventing-bullying/
- www.stopbullying.gov
- www.pacer.org/bullying
- www.netsmartz.org
- www.cyberbullying.org



The Healthy Relationships Project

The Healthy Relationships Project (HRP) of Prevent Child Abuse Vermont (PCAVT) is comprised of three child sexual abuse prevention programs: Care for Kids® (PRE-K through 2nd grade), We Care Elementary® (3-6 grades) and SAFE-T (Sexual Abuse Free Environment for Teens™), for 7th −8th grades. The programs include 6-10 developmentally targeted lessons for children, trainings for school faculty & staff, and parent education An important message of the HRP is that adults, not children, are responsible for preventing child sexual abuse. The focus, therefore, of adult education is on what constitutes sexual abuse, recognizing signs and symptoms, grooming, and what to do if one suspects abuse. Programs are trauma-informed, meaning the language is chosen specifically to not re-traumatize those who have previously experienced harm, physical/emotional spaces are created in which people feel safe and ready to learn, and the focus is on social/emotional skill-building and education PCAVT, through the HRP, has worked with school communities to prevent child sexual abuse for over 20 years. Schools today continue to play a critical role in creating safe and nurturing environments for children





For more information, contact us at **802-229-5724**, **pcavt@pcavt.org**, or learn more on our website: **www.pcavt.org**

Care For Kids

Care for Kids[©] develops self-esteem and positive attitudes toward sexuality and gender, as well as promotes an understanding of body boundaries and empathy through its 6 lessons. A topic thread that ties all the lessons together is the idea that kids can ask for help from trusted adults.

We Care Elementary

This program emphasizes adult responsibility for protecting children from abuse and works to develop healthy relationship skills with children. Concepts addressed in the six lessons are: empathy, coping and accepting no, trusted adults, asking for help, recognizing feelings in ourselves, personal boundaries, and feeling mixed up and confused.

The Sexual Abuse Free Environment for Teens™ (SAFE-T) Program

This program addresses the roles of potential victims, victimization and bystanders. Consent is discussed in more detail, using previous HRP lessons as building blocks, which are needed to understand and value consent in relationships. SAFE-T's 10 lessons per grade build on the following concepts: Empathy, understanding one's own and others' feelings, coping with "No", and respecting self and others' boundaries.

Child to Child Sexual Abuse

Sometimes child abuse involves children who are sexually abused by other children. Right now, as hard as it is to accept, there are young people who exhibit harmful sexual behaviors, such as, actions that the other child is too young to understand and consent to, threats, physical force, or harassment of younger or less powerful children.

hy would a child act in that way toward another child? Isn't this just kids being kids? Won't it stop if I ignore it? Does this mean my child's been sexually abused? What will people think?

Be brave; your child needs you to be direct and honest to help change the behavior. You do not have to do this alone. There are some very specific actions that you can take which will bring help to both you and your child. There are people in Vermont with extensive experience working in this area who will be glad to help you. They will help answer your questions and provide you with support.

Ways to Take Action:

1. Give your child clear messages that the behavior is harmful, unacceptable and, possibly, against the law, and that you are concerned, but that the child is loved and accepted. It will be helpful for you to name the inappropriate behavior and state how it affected the other child and you (i.e., "When you lifted Suzy's skirt, Suzy was embarrassed, and I was uncomfortable.").

- 2. Give your child correct information and clear limits about what is "okay" and what is "not okay" behavior. This should include specific consequences for going beyond the limits as well as support for your child's steps toward responsible behavior. You may want to build a team of the adults who come in contact with your child in order to support changing behavior and provide caring and clear supervision. This team could include teachers, camp counselors, babysitters, sports coaches, and therapists, among others.
- 3. You and other adults should carefully monitor when your child is in settings with other children to intervene to prevent the behavior from being repeated and reinforced and to assure safety for all. 4. Get professional help to improve the chance of your child having a normal happy life. People learn abusive behaviors; people are not born knowing them, but the behaviors and their impact may not go away without specific help.
- 4. If your child has done something that makes you feel uncomfortable, but you are just not sure if it is abuse or harassment or "just kid stuff," ASK. The Vermont Center for the Prevention and Treatment of Sexual Abuse (651-1663) or Prevent Child Abuse Vermont (1-800-CHILDREN) will be glad to help.



Nurturing Safe Environments





1-800-CHILDREN | pcavt.org pcavt@pcavt.org

Keeping Children Safe in a Technology Saturated World

oday's world is full of technology and our children are saturated with it. As a parent, you may feel like your children live in this tech world where their language and activities are completely foreign to you. Technology can provide us with amazingly positive things. We have the ability to stay widely connected to friends, family, and community. We can share information in efforts to educate, inform, and activate change. Technology is also the new way of communication in nearly every aspect of our lives (academic, professional, and personal). Unfortunately, with the many wonderful things technology offers, there are also several potential risks. Risks such as cyberbullying, sexting, exposure to violent and explicit content, online predators, Internet scams, etc., are harmful to our children if we do not protect them or show them how to use their technology safely. Just as you monitor your child's activities in real life, it is important to pay attention to what they are doing online and to help them use these technologies in the safest ways possible.

Many tweens and teens are using the Internet as a primary method of communicating with friends. Social networking sites (SNS) like Facebook and messaging services like Snap Chat, What's App, and Signal allow them to post pictures of themselves or others, post and share blogs, send messages, and chat live with friends. Unfortunately, these sites also allow predators to seek out potential victims as they can search for users by age, sex, location, or other personal information, especially if children's user profiles are not made "private." However, Internet abuse is not limited to strangers and is, in fact, more likely to be committed by a person your child knows. Sometimes an adult your child knows in person may use dig-

The Facts:

- One in five children are sexually solicited online each year. (ncmec.org)
- 95% of teens have a smartphone or have access to one (Pew Research Center, 2018)
- The National Center for Missing and Exploited Children reported that Online Inticement has increased by 97.5% in one year, between 2019 and 2020.(ncmec.org)
- 14 % of youth have sent a sext and 27% have received a sext (Madigan, et al., 2018).
- 12% of youth have forwarded a sext without consent and 8.4 % have forwarded a sext with consent (Madigan, et al., 2018).

ital communication to accelerate a grooming process. Cyberbullying is the online risk affecting the largest number of children, and is usually done by a child's classmates and acquaintances. Cyberbullying is any form of bullying behavior (intentional and repeated behavior meant to hurt, annoy, or embarrass the target) that takes place in cyberspace. Cyberbullying can involve cell phones and social networking sites as both of these technologies allow for the posting of embarrassing photographs and/or the spreading of rumors. Most cyberbullying is done for revenge or in retaliation for being cyberbullied. Our children can get caught in vicious cycles of negativity if they do not understand the risks of bullying behavior and the ways to



Learning More:

Keeping Children Safe in a Technology Saturated World

access supports when they need them

Some cyberbullying spurs from "sexting," the act of sending or receiving sexually explicit images or messages via communication devices like smartphones. Sometimes these pictures are shared widely, despite the desire or intention of the person being photographed. Technically, this behavior is illegal because nude pictures of anyone under age 18 may be considered child pornography and it is illegal to possess, manufacture, or distribute this digital material now referred to as child sexual abuse material. Many adolescents do not know that sexting is illegal. Some may know that it is dangerous but do it anyway. A lot of them also know that it is possible for the sexts they send to be shared, but they trust the recipient to keep them private. Unfortunately, technology makes it quick and easy to widely distribute these images.

Fortunately, there is a lot you can do to help keep your children safe. We have provided some things you can to do protect your tech-savvy kids.

Things Adults Can Do To Protect Our Tech-Savvy Children

Communicate. Talk to your children about media messages and technology. Counteract what they have heard and learned with what you want them to know and do. Explain to your child that once they have put something out on the Internet (pictures, text, posts, videos), there is no way to "take it back." It is best to never write, send, receive, or post something online that they would not want the whole world to see or know about themselves or anyone else.

Supervise. Just as we would want to physically know where our children are and what they are doing, we need to know where they are going, what they are doing, and who they are meeting on the Internet. Try Googling your child to see what information about them is already online. Let your child know you would like to see their online user profile(s) if they have one. Checking up on a child online for their safety is very different than snooping in their room for their private diary. If you are concerned about a child's Internet activities, you are not alone. Please consult a professional who can help you and your child. Call 1-800-CHILDREN for more information and resources.

Be informed. Adults are often intimidated by how much they do not know about computers, but our children need us to learn in order to better protect them. Look for community classes on computers and software (often given at public libraries or schools for free), enlist your child as your teacher, and/or research Internet safety.

Safety-check your computer. Review your Internet's website history and cookie files. Doing this will inform you of what websites have been viewed and what programs have been used recently. Be mindful that many children and adolescents

know how to clear a browser history or delete records of certain websites. Fortunately, fewer children will clear cookie files. You can also look into filtering and monitoring software meant to help you with supervising your child's online activity. This software can help ensure that your child does not run into inappropriate, sexually explicit, or violent content while doing a search on the Internet. However, these software programs are not a substitute for adult supervision of online activities. Tech-savvy young people can find ways around even the best filtering and monitoring software.

Keep computer and cell phones in a safe-space. Keep the computer in a common room and have children leave their cell phones in a common room before bed, too. Children who have computers with Internet access in their bedrooms are much more likely to experience problems online. Be aware of wireless networks in and around your home where children might gain access to the Internet on their computers or hand held devices.

Create technology-use rules. Discuss with your children what is allowed and what is not allowed with the technology they have access to. Rules may include how often and for how long they may use technology; what they may use technology for; where they may use it; who they may talk to; etc. Review these rules with your children every few months and see if anything should be changed. Children sometimes hear about new tricks or dangers online before adults do.

NTK (Need-to-Know) Definitions:

Definitions cross-referenced with www.techterms.com and www.techtarget.com

Avatar: A virtual character representing the user. Avatars are commonly used in multiplayer gaming, online communities, and web forums.

Blog (short for "web log"): A series of posts, similar to private entries in a journal or diary, written by a user and posted on a blogging web site. Via blogs people can share their personal thoughts, feelings, opinions, and experiences with thousands of people who are online.

Chat room: An online "room" (or designated space) where users can post messages and type to one another. Chat rooms can be organized by particular topics of interest or by a particular group of people, i.e. "music" or "teens".

Cookie: Data sent to your computer by a web server like Internet Explorer. Cookies record your actions on a particular web site.

Cyberspace: This term is used to describe the virtual world. Anything said to be in cyberspace refers to data floating around the Internet.

Learning More:

Keeping Children Safe in a Technology Saturated World

- **Cyberbullying:** Any form of bullying behavior occurs on or through a communication device (i.e. computers, cellphones or gaming consoles.)
- **IM** (**Instant Message**): A typed message sent instantly to another person who is using the same instant messaging program on the Internet. IM programs allow you to have several different conversations at the same time.
- MMORPG (Massively Multiplayer Online Role-Playing Game): A role-playing game that is played in cyberspace with a large number of players who interact with each other inside the game and sometimes outside the game via IM or microphone. Many of these games also require gamers to have an avatar.
- **Online:** To be "online" typically means that a person or device is connected to the Internet.
- **Private profile:** Information that is entered into one's user profile and is only seen by people that the user has given permission. Private profiles do not guarantee complete privacy.
- **Public profile:** Information that is entered into one's user profile and can be seen by anyone who also has an active profile with that particular program or in some cases anyone with Internet access.
- **Sexting:** The act of sending or receiving sexually explicit images, message, or videos (in some cases) via communication devices such as the Internet or cell phones.

- SNS (Social Networking Site): Online communities where users have profiles, can add friends to a contact list, send messages to other users, and leave comments directly on other people's profile pages. Popular SNSs are Facebook and Twitter.
- **Texting:** Sending short text messages between cell phones, pagers, or other communication devices. Users can also send text messages from a computer to a handheld device such as a cell phone or pager.
- **Username:** A name that uniquely identifies someone on a particular computer or software program. Usernames are created by the user and can be the same or different for various accounts requiring a username.
- **User Profile:** An online record of user-specific data including privacy settings, network connections, social connections (i.e. people and/or groups they are connected to), and personal information the user has chosen to post. SNSs function via user profiles.
- **Webcam:** This is a combination of the word "web" and of "video camera." Webcams broadcast video on the web. They are small cameras that are built into the computer, attached onto the monitor, or sit near the computer. They are often used during video IM conversations or chat room sessions.

For more information on how to keep your children safe online and with wireless technology, visit www.technicoolvt.org or www.connectsafely.org for a comprehensive list of Internet safety resources. Report any disturbing incidents or suspected predators at cybertipline.com or call 1-800-THE LOST (1-800-843-5678).

Preventing Substance Abuse Among Children

Here are steps you can take to help your children choose not to abuse alcohol and other drugs:

- Be a Good Example. Parents are the strongest influence on children. They can use this influence to help their children avoid abusing alcohol and other drugs by modeling moderate drinking behavior and by avoiding the use of illegal drugs.
- Help Your Child Feel Good About Herself. A child who feels positive about herself is more likely to have the self-respect to say "no" to alcohol and other drugs. Here are eight ways a parent can increase a child's self-esteem: a) Give lots of encouragement; b) Praise effort, not just accomplishments; c) Help your child set realistic goals; d) Don't compare your child's efforts with others; e) When correcting, criticize the action, not the child; f) Take responsibility for your own negative feelings; g) Give your child real and appropriate responsibilities; and h) Show your children you love them.
- Learn to Really Listen to Your Child. Children of all ages are more likely to talk to parents who know how to listen about alcohol, other drugs, and other important issues. Here are five listening skills that parents can use to help them communicate with their children: a) Restate your child's comments to show you understand; b) Watch your child's face and body language; c) Give nonverbal support and encouragement (a smile, a hug, a wink, a pat, reaching for your child's hand); d) Use the right tone of voice for the answer you are giving; e) Use encouraging phrases to show your interest and to keep the conversation going.
- Talk with Your Child about Alcohol and Other Drugs. Television and movies are a major source of information about alcohol and other drugs. Yet, many of the impressions about drinking that kids get from the media are wrong. Get the facts, and emphasize that any use of alcohol and other drugs is dangerous and illegal for children.
- Help Your Child Develop Strong Values. A strong value system concerning personal health can give children the courage to make decisions based on their own value of health rather than peer pressure.
- Help Your Child Deal with Peer Pressure. The following skills will help you to help your child say "no" to alcohol and other drugs:

 (a) Teach your child to value individuality; (b) explore the meaning of "friendship" with your child;

 (c) Give your child the support needed to say "no;" (d) Know the

facts about youth drinking;(e) Use peer pressure in a positive way by encouraging youth groups in which children support each others' positive values; and (f) Have your child practice saying "no."

• Make Family Agreements that Help your Child Say "No."

Contrary to popular belief, children want structure in their lives. They behave more responsibly when parents set limits. Discuss with your child how you expect him or her to behave and the results of doing or not doing it. Make sure your child knows that under no circumstances is she to experiment with alcohol and other drugs. Family agreements automatically give your child an easy way of saying "no" to peer pressure.

- Encourage Healthy, Creative Activities. Support your child's involvement in school activities, sports, hobbies, or music without pressuring your child to always win or excel. Also, do things with your child. The key is togetherness children appreciate the time parents spend with them, even if it involves doing chores.
- Team Up with Other Parents. When parents join together in support groups, they can take broad steps that will reinforce the guidance they provide at home. Your group can raise the issues of alcohol and drug abuse with community organizations like parent teacher organizations, churches, youth groups, health care facilities, etc. You can use your group's voice to influence school and local government policies that can affect youth alcohol and other drug use.
- Know Where to Go for Help. Call your local treatment agency and find out how they work with children and families. Tell your child you will not hesitate to get an alcohol and drug assessment if you think she is having a problem with drugs. If you observe major changes in your child's moods or behavior that concern you and if your child is not responsive to your concern, get in touch with a treatment provider and get your

child assessed. Problems with alcohol and other drugs don't just go away. The earlier the intervention, the greater the likelihood of surer and faster recovery.

Prevention, intervention, and treatment resources are available throughout the state. For more information, call the Office of Alcohol and Drug Abuse Programs (ADAP) at 241-2170.



Knowing What to Expect:

Middle Adolescence 13-15

iddle adolescence is a stage of confusion. Rapid growth and sexual maturation combine with an ever-increasing need to be independent from parents. Hormones have more control of their moods than they do.

- Young people at this stage have a strong sense of fairness, and they become very judgmental if adults or peers do not do what is "fair".
- A deep need for love and acceptance by parents and peers is typical, but often they hide such needs in an effort to act grown up.
- Annoying habits such as refusal to wash, poor manners, and untidy dress are normal ways in which children try to become independent.
- A physical need for extended periods of rest is normal. Often
 parents think sleeping late on weekends and during school
 breaks is a sign of laziness, but most young people need more
 rest during this stage than at any other stage since infancy, and
 too little rest can result in moodiness.
- While few will admit it to parents, young people at this stage
 find security in structure. When setting and enforcing rules,
 keep the following points in mind: When a rule is presented,
 explain the reason for it in twenty-five words or less. The risks
 and consequences of breaking the rule should be made clear
 along with exactly what is not allowed.

- Recognize that their appearance is their own problem and set strict standards only when it's important to you, (going out to dinner, for example).
- Try to be cheerful and ignore their moods as much as you can.
- Make sure your expectations are reasonable and praise them when they do well.

Self-Care for Parents

When you hear, "I'm the only one who has to..." check out rules with other parents. You are not the "meanest parent in the world"! Remember when you were a teen and all the scary and confusing feelings you had.

Books

Living With Teens and Surviving, by P. & M. Woods

Between Parent and Teenager, by Haim Ginott

Teenagers: The Continuing Challenge, by Shirley Gould

If you have concerns about your child's development at any stage, visit your pediatrician or local clinic.

For more detailed information on the different stages of child development, consult your local library, parent/child or family center, health department, mental health agency, social services, hospital or your pediatrician.



Learning More:

Teenage Depression

As a parent we feel helpless as we watch our child make mistakes or feel pain or sadness. As parents of teenagers, we often have that feeling as our children learn life's lessons from which we cannot and should not protect them.

ut what about when it seems that the adolescent is hurting for too long? When he just doesn't bounce back? When the usual positive events and occurrences just don't seem to make a difference? How do you know if your teen is becoming depressed or even suicidal?

There are some general warning signs to look for. They include:

- loss of interest in activities, sports, school, or any other area in which he was usually interested;
- changes in eating habits;
- changes in sleep needs or cycles;
- mood changes can be either angry, irritable or withdrawnthat stay without any obvious reason;
- strong tendencies to blame himself for all negative happenings;
- "ending" behavior: giving away possessions, tying loose ends, saying good-bye through words or actions.

It is important to remember that any of these "warning signs" can and do occur perfectly naturally for all of us at one time or another in our lives. What parents need to be aware of are the sudden changes and/or symptoms that seem to hang on. It is also of greater concern if a teen seems to be struggling with more than one of the behaviors listed above.

If you have concerns that your teenager is depressed or suicidal, there are some steps to take. First, talk honestly with him, letting him know your concerns. It is better that your child think you are slightly weird than suffer alone thinking you haven't noticed. Second, offer to get both him and yourself some support and professional help. Serious depression requires counseling and, sometimes, medication. Third, let your teen know that you are willing to hear and act on whatever is feeling so overwhelming to him. Depression is an expression of tremendous pain and hopelessness. Knowing that he is not alone can be a light with which he can begin to see the way out.

For help and information contact:

Center for Health and Learning-Umatter

28 Vernon Street, Suite 319 Brattleboro, VT 05301

Phone: (802) 254-6590

Email: info@healthandlearning.org

Suicide Prevention

Mental and Emotional Health

Books

High Times / Low Times: How to Cope with Teenage Depression, by Meeks

Parents of Teenagers Alert!

The law has changed. The new law states:

No person shall engage in a sexual act with a child who is under the age of 16, except:

- Where the persons are married to each other and the sexual act is consensual; or
- Where the person is less than 19 years old, the child is at least 15 years old, and the sexual act is consensual.

Learning More:

Recognizing the Potential for Suicide

Rebellion, drama, risky behavior, these are all common among adolescents. But when does it become too much? When should parents become worried that their teenager might be depressed or suicidal?

esearch indicates there are a number of warning signs that might mean that a teenager is thinking about or even planning suicide. As a parent, if you see any of these warning signs, take action to keep your children safe. Warning signs include:

- Threatening suicide or talking about a strong wish to die.
- Looking for guns, medications, poisons, or other dangerous things.
- Talking, writing, drawing, emailing or texting about death, dying, or suicide.

If you see these behaviors in your children, begin a conversation. Try to find out what these behaviors mean for them. If it is just a matter of curiosity, children will let you know. But if they are seriously considering suicide, a teen may not give you a straight answer. In that case, get some help. Contact a school counselor, mental health professional, or call 9-1-1 if you think your teen may be at immediate risk.

We know that depression is the way many suicides begin, so it's a good idea to watch for signs of depression such as...

- Hopelessness
- Rage and anger especially in boys
- Feelings of being trapped
- Withdrawal from friends, family, and activities that were once enjoyable
- Sleep problems
- Dramatic mood swings
- · Persistent physical complaints
- · Low mood for more than two weeks
- No sense of purpose in life

When you notice these signs in anyone, there are four simple but very helpful steps you can take:

- 1. Show you care Listen with your full attention. Be supportive, non-judgmental, honest, reassuring and tell your child you understand they are in a lot of pain.
- **2. Ask about suicidal thoughts** Say something like, "Are you thinking of hurting yourself?" or "Are you thinking life is not worth living?"
- **3. Get help** –Make sure to not leave them alone and make an appointment with a mental health professional.
- **4. Offer hope** Help them see that their life has purpose, people need them, and that they have an important role to play in their family, school, community even if it doesn't feel like it right now.
- 5. Express your love and commitment to your child.

Remember, never leave a suicidal person alone or with the ability to obtain car keys, firearms, medications, sharp objects, ropes, or cords that they could use to hurt themselves.

For more information about suicide and how to help someone you care about, call 2-1-1 in Vermont or the National Suicide Prevention Lifeline at 800 273-TALK. You can also find information about suicide prevention at www.UmatterUCanHelp.com.

— Brian Remer, Vermont Youth Suicide Prevention Project www. Umatter UC an Help. com

National Suicide Prevention Lifeline

988 is the new three-digit number for the National Suicide Prevention Lifeline. This service provides compassionate, accessible care and support for anyone experiencing mental health related distress. The chat feature will be available through the Lifeline's website located at Lifeline (suicidepreventionlifeline.org). 988 will accept calls from anyone who needs support for a suicidal, mental health, and/or substance use crisis and people can also contact 988 if they are concerned about a loved one in crisis. 988 also offers callers multiple languages, while text or chat are currently provided in English only. Access is available 24 hours a day, seven days a week.

Pornography

Pornography's Impact on Children's Sexual Development

ornography is a common source of sex education for children and teens in the United States today. Studies vary, but on average the majority of both boys and girls have seen pornography by age 12 – about one third by age 10. As one study of mainstream porn videos clearly demonstrated, the vast majority of 'sexual' acts show violence and degradation. Positive sexual behaviors are shown in less than 10% of the scenes. Images often include body punishing sex acts, particularly toward females. Sexualized references to teens and children are not uncommon.

While many are concerned about all sexually explicit materials — this alone is not what causes harm. What is increasingly linked to various kinds of harm are sexploitive materials — those that show violent language and degradation of women as arousing and sexy. The harm includes:

- Girls identifying themselves primarily as sexual objects and as "things" for the sexual use of boys.
- Boys believing porn shows how they should treat girls and that girls want to be treated that way.
- Possibly being aroused by acts of violence they see in the images
- Lack of access to healthy images, messages and information
- Having difficulty getting the memories of images out of their minds
- Getting information/images that are too much for their age and stage of development
- Such easy access to porn that it seems as if it is okay. For example, porn can pop up accidentally even in unrelated Google searches.

Yesterday's porn is today's mainstream media and today's mainstream media too often shows children as sexual objects for adult interests. It can feel overwhelming to give children healthy messages with such unhealthy images and messages in everyday advertising, TV, music and the internet. We know prevention involves making the healthy choice the easy choice and yet so much of what is in pornography and "pornified culture" normalizes unhealthy, toxic choices and arousal.

Caring adults need to consider the reality that we have all been affected. Adults have been made to feel that to not appear uncomfortable with sexuality, we have to accept that pornography is normal and beyond question. However, when we are silent, we risk approving pornography as part of our children's and teens' understanding of sexuality.

Things you can do:

 Talk about pornography and take opportunities for discussion when you and your children witness harmful messaging

- together. Discuss the differences between pornified images and those that are realistic, respectful, and not degrading or abusive.
- 2) Be aware of how the content, reach and messages have changed – your first experiences with pornography were likely quite different than that of your children's, in part due to the internet.
- 3) Know that internet filters and monitors, although helpful, cannot protect your child from the attitudes, language and actions of friends and others who are exposed to pornography.
- 4) Help your boys and girls to speak up when they are offended or don't want to look or to act like what they have seen. Adults and youth all need to find ways to respond to these social pressures.
- 5) Recognize that those who profit from this want it viewed as simply sex. We need to name it as harm, and not buy the lies!
- 6) Allow love, respect and intimacy to be our response to "pornified culture."

It is no small challenge to raise sexually healthy boys and girls, but it is possible. We all have a right to demand and create a different environment for our children.

> — Cordelia Anderson, President, Sensibilities Prevention Services, Minneapolis, MN

Sources

Bridges A. J., Wosnitzer R, Scharrer E, Sun C, & Liberman R. (2010). Aggression and sexual behavior in best-selling pornography videos: a content analysis update. *Violence Against Women*. 16(10), 1065-85.

Skau, Bente (2007) Who has seen what when? Pornography's contribution to the social construction of sexuality during childhood and adolescence. Doctoral Dissertation. Retrieved from Library and Archives Canada.

Additional Resources

Sensibilities Prevention Services, www.cordeliaanderson.com Stop Porn Culture, www.stoppornculture.org

Be Web Aware, www.bewebaware.ca/english/pornography. html#tips

Anderson, Cordelia. (2012). *The Impact of Pornography on Children, Youth and Culture,* Holyoke: NEARI Press. To Order: http://bookstore.nearipress.org/index.php/books/prevention.html?cat=41

Dines, Gail. (2011). Pornland: How Porn Has Hijacked our Sexuality. Boston: Beacon Press.

Levin, Diane E., PH.D & Kilbourne, Jean, ED.D. (2008).

So Sexy So Soon: The New Sexualized Childhood and What Parents
Can Do to Protect Their Kids. New York: Ballantine Books.

Child Trafficking

What is Child Trafficking and How Can This Be Prevented?

ne might suppose our children are safe from being trafficked here in Vermont. Unfortunately, that is not the case. This article is meant to both educate all VT parents, let you know what trafficking is and how to prevent it.

Child trafficking is: illegally exploiting children for their bodies or for labor through force, fraud, or coercion. Most people who are trafficked in the U.S. are citizens. People who exploit children reach them in a variety of ways: social media, chat apps, after-school programs, in public places where youth hang out, in clubs, or through friends or acquaintances. Some situations place children at a higher risk of trafficking.

Housing instability or homelessness can be a factor. Children are more likely to be trafficked while living outside of the home. About 1 out of 7 children who run away from home experience sex trafficking. Children in foster care are more at risk, because they have already experienced abuse or neglect which leaves them more vulnerable. All children deserve a stable homelife and this is a protective factor against trafficking. If youth are living outside of the home, making sure that they are connected to trusted adults that they can communicate with is very important to keep them safe.

Lack of resources can be a factor. Traffickers may offer resources that are money, a place to stay, food, alcohol or drugs, or anything of value. People who exploit children in this way may manipulate children to believe that they are helping or that they care about the child. They may give a child things only later to say that the child "owes" them something in return. Supportive adults can access community resources for children who are in need and provide that in ways that make the child feel secure.

Sometimes the internet has been used to recruit children into trafficking. When adults allow unmonitored use of devices, such as laptops, smartphones, and tablets, the child is more at risk for trafficking. Some trafficking in illicit images of minors can happen to a child while they are quietly playing on their apps right in their bedroom. The most common place that children have been convinced by traffickers to make such an image or video was in the bathroom. Monitoring a child's internet use is essential to keeping them safe from this harm.

There are signs that you can watch for to keep children safe:

- Frequently being missing, such as having unexplained absences from school, dropping out of their sports or activities, or running away for a period of time
- · Signs of abuse (physical or sexual)
- Possession of unexplained material items or affording things beyond their means
- Abruptly distancing from family and friends



 Fear about encounters with authority figures or angry overreactions to adults who try to provide guidance

If you see any of these signs, you can respond by checking in with the child to make sure they are okay and putting into place the protective factors that work:

- · Open communication with trusted adults
- Stable environments at school and at home
- · Access to health based resources
- · Monitoring and guidance about internet usage.

When adults who care for children know about child trafficking, they can step in to keep children safe. The protective factors are simple and easy to do. Children deserve a childhood free of trafficking and harm.

You can attend virtual trainings at PCAVT to learn more about how to prevent physical abuse and sexual abuse. Go on PCVAT's website at www.pcavt.org to find trainings and other resources.

If you suspect a child is being harmed, you can get support. The Vermont Parent Helpline is available business days from 8:30am to 4:30pm 1-800-CHILDREN or through the secure live-chat feature on our website www.pcavt.org. You can report your suspicion to the Vermont Department for Children and Families 24/7 at 1-800-649-5285.

Author: Marcie Hambrick, PhD, MSW Director of Research and Programs, Child Sexual Abuse Prevention, PCAVT

Resources

National Center for Missing and Exploited Children. https://www.missingkids.org/HOME

Greenbaum, J., Sprang, G., Recknor, F., Harper, N. S., & Titchen, K. (2022). Labor trafficking of children and youth in the United States: A scoping review. *Child Abuse & Neglect*, 131, 105694.

Talking with Children About Racism

Dear Parents,

Young children are open to learning everything they can all of the time. That is why they pick up on parents' beliefs including prejudices. If parents make positive comments about people from other races or from different parts of the country or the world, then children take on those positive attitudes as well.

Children are not blind to color or differences of all sorts, including languages, accents, clothes, the foods we eat, how long we have lived in our area and what our homes look like inside and out. Children can also sense love in a family, any family, including a family with a different culture from their own.

Children may want to ask questions about racism, since it is a topic of conversation between grownups and on TV. Children might ask "Why would people be so angry at and hurt others who are different from them?" As parents we need to be ready for these kinds of questions so we can be part of building a better world in which all children and families can feel safe and flourish.

Here are some things parents can share with young children:

- When people do not give others who have a different color skin respect or treat them badly that is racism.
- This can make the people not respected feel sad, rejected and angry.
- Racism has caused "people of color" a lot of hurt for a very long time.
- Now and as you grow, you can be part of making things better
 by getting to know lots of different people and treating them
 the way you want to be treated.

If children ask questions, keep your answers honest and simple. As children grow, they may ask more complicated questions.

With older children, you may be asked questions like, "What do you think about Black Lives Matter? Kids may wonder: Why are people saying this is a movement? Why are people on both sides so angry?"

It is again helpful to explain to children, perhaps especially white children, that Black Lives Matter is not a movement against white people or anybody else, but a movement for equal opportunities and respect for people of color.

Racism and discrimination began in our country 400 years ago with black people being brought from Africa to be slaves here. This was a horrible time for people of color in United States

and continued for an extremely long time. On January 1st, 1863, President Abraham Lincoln issued the Emancipation Proclamation freeing all the slaves, and in 1868 all were given the right to vote, all men that is...Ask older children to do the research and find out when exactly women of color were given the right to vote

Although there have been some positive changes over the years (the right to vote and better educational opportunities), there are a lot of differences in how people of color are treated by some people. Racism is what many people are so angry and upset about today. Because of racism, there is still a lack of equality in health care, education, jobs, housing, nutrition, and other important matters for people of color. We call this institutional racism. It is when unfair systems are in place on purpose or because of "bias" that unfair treatment continues.

Change begins with each of us understanding how we can make things better. Treating others the way we want to be treated is so important and essential to putting an end to racism. Listening to people who have not been treated fairly can be hard, but discussing what we all can do together can make us better people and our communities healthier, safer and stronger.


Keep talking about racism as children grow and be open and honest about what we know and may have not known as we were growing up. Tell your older children who take these issues to heart that you are proud of them for asking questions about race issues in our state and country. What we think about and do today will help build a better world for future generations.

Thank you for all you do to educate and support children about racism. You can email us at pcavt@pcavt.org or call the Vermont Parent's Help Line at 1-800-CHILDREN (800-244-5373).

— Linda Johnson, Executive Director, Prevent Child Abuse Vermont and the PCAVT Staff

In some ways, life may seem easier when young people and their parents are going through this stage, yet the mature appearance and behavior that mark this period of development may be misleading. Most late adolescents worry a great deal about whether they are ready to face the challenges that adulthood will bring, and the pressures of school, relationships, first job and future planning often combine to cause frustration and depression.

- Most young people have opportunities to experiment with drugs and liquor by this stage and parents have little power to prevent such opportunities from arising. A major objective should be to get adolescents through this stage alive and intact. Toward that end, parents need to be very frank about the dangers of mixing drinking and/or drugs with driving. Parents need to tell their children that they will provide transportation no questions asked at any hour, rather than have them ride with a driver who has been drinking or using drugs. Parents who do not have access to a car can provide transportation with taxi fare or a friend who is willing to help.
- Once young people become sexually active, most of
- them remain sexually active. Information about contraceptives and other sexual matters must be made available. Open communication on such matters is an ideal goal, but if that is not possible, the child needs to be told where help can be found. Pregnancy and/or venereal disease are dangerous to bodies which are not fully grown.
- Career choices can be difficult. Parents need to help young people explore careers which fit them rather than careers which the parents wish they would explore. Libraries, high schools, counseling centers, and college or vocational career planning programs offer materials on the options available.



Self-Care for Parents

When children leave home, parents may feel they have lost their most important job. There may also be the added financial burdens of college. Try putting a new focus on adult relationships and getting out into the community. While one period of your life as a parent may be ending, a new one is beginning.

Libraries, high schools, counseling centers, college or vacational career planning programs, and the Vermont Student Assistance Program (VSAC) offer information on the optionsw available. Visit the VSAC home page (www.vsac.org) and click on the "Explore Careers" tab to access a variety of online tools and other resources available to school-aged students and adult learners.

Books

Adolescent Development and Life Tasks, by Guy J. Manaster, Publisher Allyn and Baken Inc.

Making It On Your Own, by Dorothy Ancell, VCU School of Social Work

Teenagers: The Continuing Challenge, by Shirley Gould

Learning More: Time to Listen-Time to Share

A father of a large family I know once shared a secret that the "golden hours" with his teenagers were after midnight. He didn't mean this literally, but he was suggesting that the late hours are often best for letting down your hair and getting close to your adolescent.

he late-hour fatigue factor tends to open the kids up (and you too). Their defenses are down. It's time to share, open up your heart, and listen sympathetically. If you're there, uncritical, and their friend - not boss or first sergeant as earlier in the day - they may just open up. And if you want a really successful conversation, when you get together, make sure there is a pizza on hand, or chips, or some other snack. You know the way to a kid's heart.

Above all, every teenager needs private, uninterrupted time with one or both parents frequently. Do it on a regular basis. Give the child private moments, when she alone is the center of your attention, concern and love.

> — Dr. Victor B. Kline, Dept. of Psychology Univ. of Utah, Salt Lake City, UT 84112



Tips on Parenting Teenagers

- 1. Make sure each rule is reasonable, clear and enforceable. If one of those characteristics is missing, the potential for conflict will be increased.
- 2. There is a difference between giving advice and listening. Sometimes, because as parents we want to be helpful to our young people, we get the two confused and our kids call it "lecturing" or "nagging" and tune us out. Ask "May I make a suggestion about that?" and, if they answer "Yes," you'll find you really have their attention.
- 3. Adolescents are very sensitive to fairness. When you need to make a rule that includes a double standard (i.e. about drinking, sex, use of the car) let them know that you are aware that it is not fair and that as a parent that is your role.
- 4. If you say to your teenager, "That's your decision," be prepared to mean exactly that and not to be angry or disappointed by the decision made. Specifically be prepared to accept unusual hair and dress styles if you feel your teenager has a right to decide on his appearance.

- 5. As teenagers get more outspoken and independent, many parents begin to feel less important and like they are "losing" their son or daughter. It's okay! The need for distance from family and closeness with friends is part of healthy development. However, studies show that parents continue to be teens most important influence.
- 6. When talking with a young person whose response is frequently "I don't know" or "I don't care" try not to take it as back talk. Those phrases are usually indicators of feelings of pressure or attack. Work on how he can feel safe and encouraged to share his thoughts and feelings.
- 7. Throughout your child's teen years, talk with other parents and family members about how they handled similar situations. Remember to take great care of yourself, continue to tell your teenager that you love him and fill your growing free time with activities you enjoy.

There are no simple ways for meeting the challenges of being a parent. The key is to look for information, to take advantage of resources designed to help you handle what is happening now, and to prepare yourself for future challenges.

Educate yourself. Remember, you didn't learn how to be a parent in school. The more you learn about children, the easier your job will be.Resources for you include the library, and parenting classes offered by hospitals, parent/child and family centers, mental health centers, social services, Parents Together, UVM Extension offices, and schools.


Develop a support system. Parenting is one of the hardest jobs you will ever have. Every parent needs encouragement and support. Surround yourself with people who make you feel good: friends, relatives a support group, a church group, or a special interest group

Communicate with your child. Children need to be seen and they need to be heard. Listen and try to see the world through their eyes. Get in touch with your own childhood. When you speak remember that "sticks and stones can break their bones" and words can break their spirit.

If you see a problem brewing, don't be afraid to ask for

help. Parents who use programs in the community are responsible and brave, not weak and uncaring. Parents who are seen nipping problems in the bud are respected and encouraged by those people who offer help. Some of those resources in your community are your church or synagogue, PAL Line, Parents Together, social services, mental health centers, and parent/child and family centers.









Central Vermont Adult Basic Education, Inc.

Local Partnerships in Learning
Serving Washington, Orange and Lamoille Counties

CVABE is proud to support our parents in reaching their family, educational, and career goals.

Our free and confidential services will help you to DREAM, BELIEVE, LEARN and ACHIEVE.



(802) 476-4588







Child care and early education, fitness, wellness. www.gbymca.org



Vermont Parents Help Line

8:30 to 4:30 Monday-Friday

1-800-CHILDREN






Powered by Kids VT, this online directory includes more than 60 camps and schools throughout the region. From STEM to sailing there is something for every kiddo!

Show how much you love your family... Make sure everyone is buckled up!







National Resources

Prevent Child Abuse America: www.preventchildabuse.org

Prevent Child Abuse America leads the way in building awareness, providing education and inspiring hope to everyone involved in the effort to prevent the abuse and neglect of our nation's children. Working with our chapters, we provide leadership to promote and implement prevention efforts at both the national and local levels. With the help of our state chapters and concerned individuals like you we're valuing children, strengthening families and engaging communities nationwide.

Child Care Subsidy Hotline 800-424-2246

When daycare costs are too high, there is help. The National Association of Child Care Resources will help caller find payment assistance groups.

Child Support Enforcement Hotline 877-696-6775

For single moms due support, the US Department of Health and Human Services will send a handbook complete with advice and contact numbers

Child Welfare Information Gateway: https://www.childwelfare.gov/

Many of our newest and most popular publications are available in Spanish. Share these resources with families in your area, community organizations that support Spanish-speaking families, and your colleagues.

Debt Relief Hotline 800-685-2705

For families struggling with credit card debt, (typically over \$10,000); relief is available. This agency will contact a family's creditors, reduce payments, interest, and even principal amounts owed. Harassing calls will stop.

Discount Prescriptions 800-291-1206

Families can save between 20% and 40% on their prescription medications. No exam needed. National Program. No need to make trips to the pharmacy, medication shipped to the home. Call for free information.

Family Justice Initiative: https://familyjusticeinitiative.org/

The Family Justice Initiative is a national collaborative of children's attorneys, parents' attorneys, educators, researchers, and national policy advocates who share a common goal: to increase access to high-quality legal representation for children and parents in child welfare cases.

Free Bankruptcy Advice 800-379-0985

Families who cannot use other debt solutions may need to seak with an attorney. Families may call for a free conversation to discuss whether debt relief under bankruptcy makes sense for them.

ICAN: 802-235-2329 icanvt@vermontel.net

International Cesarean Awareness Network, Inc. 43 West Street, Middletown Springs, VT 05757 802-235-2329; icanvt@vermontel.net

Kinship Care

For more information on support for kin raising children, visit Information Gateway's About Kinship Care web section at http://www.childwelfare.gov/topics/outofhome/kinship/about/.

La Leche League International: LLLI.org facebook.com/La-Leche-League-International

Our Mission is to help mothers worldwide to breastfeed through mother-to-mother support, encouragement, information, and education, and to promote a better understanding of breastfeeding as an important element in the healthy development of the baby and mother.

The website has a great deal of useful information and links to resources,

Military OneSource: www.militaryonesource.com

Military OneSource supports every phase of military life including deployment, parenting, financial management, education, career, child care, spouse employment, tax information, health, and recreation. The website has a great deal of useful information and many links to resources.

Mortgage Payment Assistance 800-750-8956

For families falling behind on mortgage payments, this agency will work with a family's mortgage company to arrange a workout plan to catch up missed payments. Counselors will discuss all options available to avoid foreclosure. Agency does not make loans or buy property.

National Military Family Association: 1-800-260-0218 www.nmfa.org

This organization is one of the leading nonprofits committed to strengthening and protecting the families of the men and women serving in the military. The website provides information and resources on supporting families, children's resources, benefits, education, counseling, advocacy, scholarships, and publications.

National Runaway Switchboard: 1-800-RUNAWAY

If you, or a friend, have been sexually abused, the National Runaway Switchboard (NRS) is available 24-hours a day for anonymous, confidential, non-judgmental support and referrals to local programs. NRS' frontline team members are trained to provide support to youth in crisis and their families. The NRS mission is keeping America's runaway and at-risk youth safe and off the streets. Resources are also available at www.1800RUNAWAY.org.

National Resources

National Suicide Prevention Lifeline

988 is the new three-digit number for the National Suicide Prevention Lifeline. This service provides compassionate, accessible care and support for anyone experiencing mental health related distress. The chat feature will be available through the Lifeline's website located at Lifeline (suicidepreventionlifeline.org). 988 will accept calls from anyone who needs support for a suicidal, mental health, and/or substance use crisis and people can also contact 988 if they are concerned about a loved one in crisis. 988 also offers callers multiple languages, while text or chat are currently provided in English only. Access is available 24 hours a day, seven days a week.

Stop It Now: www.stopitnow.org 1-888-PREVENT

Stop It Now! prevents the sexual abuse of children by mobilizing adults, families and communities to take actions that protect children before they are harmed.

Student Loan Relief Hotline 866-836-9168

This agency works for students and graduates who wish to reduce their monthly payments by consolidating. Experts in all options available, counselors will evaluate and seek ways to provide relief. Candidates must have over \$10,000 in student loan debt, and be less than 150 days past due.

Tax Relief Hotline 877-283-8580

Agency works directly with the IRS on behalf of citizens who generally owe over \$10,000 in back taxes. Services include: offers in compromise, payment plans, innocent spouse relief, and garnishment relief. Free consultation.

3SquaresVT:

1-800-479-6151

http://dcf.vermont.gov/benefits/3SquaresVT

3SquaresVT is a federal USDA program (formerly food stamps) that can help stretch your food budget so you can put three healthy meals on your table every day. At the national level, it is called the Supplemental Nutrition Assistance Program or SNAP.

802 Quits:

1-800-QUIT-NOW 802quits.org

802Quits offers many different steps you can take to help you prepare to quit smoking.

National Alliance on Mental Illness: (NAMI) of Vermont:

802-876-7949 or 1-800-639-6480 www.namivt.org

NAMI Vermont is the independent Vermont chapter of the National Alliance on Mental Illness, a statewide non-profit, grassroots, volunteer organization comprised of family members, friends, and individuals affected by mental illness. Our mission is to provide education, support and advocacy to individuals and family members living with serious mental illness.

American Lung Association of the Northeast:

1-800-LUNG-USA (1-800-586-4872) Vermont only: 802-876-6500

Fax: (802) 876-6505 www.lung.org

372 Hurricane Lane Suite 101 Williston, VT 05495

The American Lung Association of the Northeast serves Connecticut, Maine, Massachusetts, New Hampshire, New York, Rhode Island and Vermont. We are part of the American Lung Association, the oldest voluntary health agency in the U.S. Its focus today is on healthy air, tobacco control and all lung disease, including asthma and COPD. Its mission is to save lives by improving lung health and preventing lung disease and we do that through education, research and advocacy.

Howard Center First Call for Chittenden County:

Crisis Hotline for All Ages 802-488-7777

Phone and in-person support; individual crisis assessment; short-term crisis management; referrals to appropriate services; information about community resources; suicide prevention training; post-tragedy disaster response.

Brain Injury Association (BIA) of Vermont:

1-877-856-1772 (Toll Free Helpline) 802-244-6850

www.biavt.org

Provides information, referral, and assistance through a toll-free helpline. The mission of the Brain Injury Association of Vermont is to create a better future for Vermonters with brain injury and their families through prevention, education, advocacy and support. Resource lending library. Newsletter published for members. Non-profit.

Brattleboro Retreat:

1-800-RETREAT (738-7328) 802-257-7785 Anna Marsh Lane, Brattleboro, VT P.O. Box 803 05302 brattlebororetreat.org

The Brattleboro Retreat is a not-for-profit, regional specialty mental health and addictions treatment center that was founded in 1834. Provides a full range of diagnostic and treatment services for individuals of all ages and their families.

Building Bright Futures:

(802) 876-5010 www.buildingbrightfutures.org 600 Blair Park, Suite 160, Williston, VT 05495

Building Bright Futures (BBF) serves a dual role as both the Vermont Early Childhood Advisory Council and 501(c)(3) statewide network, aligning local solutions of 12 regional Councils with policy at the state level in order to make improvements in access, quality, and affordability of early care, health, and education for families and young children 0-8.

Center for Health and Learning:

(802) 254-6590

PO BOX 1276 Brattleboro, VT 05302-1276 info@healthandlearning.org healthandlearning.org

Mission: To build a foundation for healthy communities, through educational resources, professional development and practice improvement, research, policy development, evaluation, and consultation.

CHL oversees the work of two principal programs: the VT Suicide Prevention Center (VTSPC) and Umatter®. The VTSPC oversees the VT Suicide Prevention Coalition and generates recommendations and priorities for policy and suicide prevention work around the state. Umatter®, designated a national best practice program, is both a public information campaign and a set of trainings and resources for suicide prevention and mental health promotion.

Central Vermont Adult Basic Education: Serving Washington, Orange and Lamoille Counties

(802) 476-4588 fax: (802) 476-5860

46 Washington Street, Suite 100, Barre, VT 05641 www.cvabe.org

Central Vermont Adult Basic Education provides free literacy instruction for adults and out of school youth in the belief that a person who is literate has the essential key for self understanding and for full and active membership in the world.

Child Abuse & Neglect Hotline:

1-800-649-5285

dcf.vermont.gov/protection/reporting

Vermont's 24-hour Child Protection Line makes it easy for you to share your concerns about a child's safety with a trained social worker.

Child Development Division:

1-800-649-2642
Child Care Consumer Line:
1-800-649-2642 or 802-241-3110
Child Development Division
Department for Children and Families
NOB 1 North, 280 State Drive
Waterbury, VT 05671-1040
http://dcf.vermont.gov/cdd

The Child Development Division (CDD) is the state agency charged with improving the well-being of Vermont's children by increasing access to high quality child development services. Its goal is to increase access to high-quality services that are developmentally beneficial for children and strengthen families. Direct services for children and families include regulating early childhood and afterschool programs; early intervention services; information, resource and referral for families; parent education and family support services.

Child Protection Unit, The Attorney General's:

802-828 3171-Main ago.Info@vermont.gov

The Attorney General's Child Protection Unit is a special unit that investigates and prosecutes crimes against children. It primarily handles sexual abuse cases that for one reason or another can't be prosecuted by the local state's attorney. The unit also provides information to professionals and the general public about preventing and responding to child abuse. It can be reached through the Office of the Attorney General, Pavilion Office Building, Montpelier, Vermont 05609-1001.

Children's Integrated Services:

1-800-649-2642

Child Care Consumer Line: 1-800-649-2642 or 802-241-3110

Child Development Division

Department for Children and Families

NOB 1 North, 280 State Dr., Waterbury, VT 05671-1040 http://dcf.vermont.gov/child-development/cis

CIS is a resource for pregnant or postpartum women and families with children from birth to age six. CIS can help: Pregnant or postpartum women: If you have questions or concerns about a condition or risk situation that has an impact on your or your baby's health or safety:

Families - If you have questions or concerns about providing a stable, healthy environment for your children;

Children - If you are the parent of a child age six or younger, and you have questions or concerns about a suspected developmental delay or condition.

Children with Special Health Needs (CSHN):

1-800-660-4427 or (802) 863-7338 http://healthvermont.gov/family/special-healthneeds

The Office of Children with Special Health Needs (CSHN) provides a number of services to Vermont children, birth to age 21, who have complex health conditions, and to their families.

Community College of Vermont:

1-800-228-6686

www.ccv.edu

An accredited Vermont State College, CCV offers twenty degree and six certificate programs, workforce, secondary and continuing education opportunities, and academic and veterans support services. CCV offers classes throughout Vermont, in Bennington, Brattleboro, Middlebury, Montpelier, Morrisville, Newport, Rutland, Springfield, St. Albans, St. Johnsbury, Upper Valley, and Winooski. Daytime, evening, weekend, and online classes, starting in September, January, and May. Free academic and financial aid counseling and skills assessments.

GreenPath Financial Wellness:

1-800-550-1961

www.greenpath.com

A non-profit, credit counseling organization that has been helping people get out of debt since 1961. GreenPath offers free debt counseling, eliminating credit card debt, assisting with student loan debt, helping homeowners avoid foreclosure, providing reverse mortgage counseling to seniors, helping people manage their credit score, and providing bankruptcy counseling and education for debtors filing for bankruptcy. GreenPath offers a wide variety of financial education tools and resources.

Impaired Driver Rehabilitation Program:

802-651-1574

www.healthvermont.gov/alcohol-drugs

Vermont's Impaired Driver Rehabilitation Program. When an individual's privilege to drive is suspended due to an alcohol/drug related offense, they are required to successfully complete the IMPAIRED DRIVER PROGRAM.

Deaf Vermonters Advocacy Services:

Voice: 802-461-4707 Text: 802-249-0345 Vernon, VT 05354 www.dvas.org

Serving all signing and non signing deaf, hard of hearing, late deafened, deaf-blind individuals to enhance awareness and education about crimes and abuse.

Easter Seals Vermont:

802-622-3230

www.eastersealesvt.org

Easterseals Vermont offers services to children, families, and young adults across the State of Vermont, from Bennington to Newport. We are a leading agency in the state in working hand-in-hand with the Department for Children and Families (DCF- FSD) to find family-centered solutions to problems many of our friends and neighbors face. Many children suffer not only from the effects of their disabilities, but also from the effects of trauma associated with abuse, neglect, and lack of sufficient help and understanding. Easterseals is known for finding practical, realistic solutions and helping families to be successful in their communities. Our services start with helping parents to recognize and understand their children's needs: we work for children's safety, permanency, and well-being. Our primary programs are Child and Family Supports, Post Permanency Support, the Youth Development Program, Child Parent Psychotherapy, and Military and Veterans Services.

Friends In Adoption:

1-800-98-ADOPT (1-800-982-3678) Office: 518-350-4581 (text only line M-F 8-4 37 Castleton Meadows Lane Castleton, VT 05765 www.friendsinadoption.org

Friends in Adoption (FIA) is a non-profit, pro-choice, licensed agency with a focus on helping people make informed decisions concerning adoption. FIA is committed to open adoption, inclusiveness, and providing lifelong support to all members of the adoption circle. FIA provides free services to pregnant women/couples considering adoption, works with women and men who are considering placing their already born child with adoptive families, assists prospective adoptive families with home study,

approval process, and all aspects of pre-adoptive preparation, and presents adoption-related workshops for professionals who may be in contact with expectant and/or adoptive parents.

Friends of Recovery-Vermont:

1-800-769-2798 802-279-9069

Recoveryvermont.org

Friends of Recovery – Vermont, is a grassroots advocacy and education organization. It helps spread the word about the value of long-term recovery from drug and alcohol addiction and the effects of addiction on individuals, families and communities.

Fuel Assistance:

1-800-479-6151

https://dcf.vermont.gov/benefits/fuel-assistance

Fuel Assistance (also known as Home Heating Assistance) can help pay part of your home heating bills whether you: own your home or rent; pay for heat directly or as part of rent; rent a room in someone's home; or live in public, subsidized, or Section 8 housing AND rent includes the cost of heat. To apply, visit the website above or call the phone number above toll free. Crisis assistance is available.

Vermont Governor's Highway Safety Program: Agency of Transportation

One National Life Drive, 3rd Floor Montpelier, VT 05633-5001 ghsp.vermont.gov

Vermont Governor's Highway Safety Program (GHSP) awards federal highway safety grant funds to local, state and not-for-profit agencies for projects to improve highway safety and reduce deaths and serious injuries due to crashes. The staff of the GHSP manage the state highway safety program by reviewing and monitoring grant programs, coordinating special programs such as the Child Passenger Safety or the Drug Recognition Expert (DRE) police officer programs, and by providing guidance and oversight to state and local agencies.

Boy Scouts of America, Green Mountain Council:

802-244-5189, or 1-800-704-3089

Fax: 802-244-5259

scoutingvermont.org

Scouting services in a family-oriented, values-driven program. Current emphasis is placed on 5 unacceptable in today's society: substance abuse; child abuse; illiteracy; future unemployment; hunger. PO Box 557, Waterbury, VT 05676.

Have Justice Will Travel:

Toll Free: 877-496-8100

802-685-7809 Fax: 802-685-4663

9580 Vermont Route 113, Vershire, Vermont 05079 havejusticewilltravel.org

The mission of Have Justice - Will Travel, Inc. (HJWT) is to end the generational cycle of abuse in rural families by bridging the legal, cultural, geographical, psychological, and economic gaps that exist for victims of domestic abuse. HJWT provides legal and supportive services for battered, low-income women and their children.

Help Your Baby, Help Yourself:

1-800-649-HELP (1-800-649-4357)

If you're pregnant, a Vermont Public Health nurse can provide you with help getting pre-natal care, financial assistance, transportation to pre-natal appointments and other social support.

Hunger Free Vermont:

802-865-0255

Text Short Code : Food hungerfreevt.org

Hunger Free Vermont, formerly the Vermont Campaign to End Childhood Hunger, is an education and advocacy organization with the mission to end the injustice of hunger and malnutrition for all Vermonters.

La Leche League of MA/RI/VT:

781-336-9680 Information Only https://www.lllmarivt.org

Our Mission is to help mothers worldwide to breastfeed through mother-to-mother support, encouragement, information, and education, and to promote a better understanding of breastfeeding as an important element in the healthy development of the baby and mother. Find local groups with free, monthly meet ups with this website. Some meetings qualify for WIC Nutrition Activity credits.

Lawyers Referral Service:

1-800-639-7036

www.vtbar.org

The Vermont Bar Association's Lawyer Referral Service provides referrals at no cost to you. Our attorneys provide an initial 30-minute consultation for no more than \$25. Office hours are Monday through Friday from 8:00 a.m. - 4:00 p.m. Please call 1-800-639-7036 to be referred to an attorney.

LeadSafeVermont.org:

1-800-290-0527 or 802-828-5064 http://www.leadsafevermont.org/

LeadSafeVermont.org is part of a comprehensive lead awareness program administered by the Vermont Housing & Conservation Board.

Let's Grow Kids:

(802) 488-5110

https://www.letsgrowkids.org/info@letsgrowkids.org

Let's Grow Kids is a statewide campaign about the need for more high-quality, affordable child care in Vermont to better support our children, families, communities and economy.

Lund Family Center:

76 Glen Rd., Burlington, Vermont 05401

Toll Free: 800-639-1741

802-864-7467 Fax: 802-864-1619 www.lundvt.org

Lund Family Center facilitates adoption, cares for infants and toddlers while parents work, treats women for substance abuse and mental health issues, counsels pregnant women and teens, teaches and models parenting skills, provides access to education and job training, and a host of other services.

March of Dimes:

888-663-4637

marchofdimes.com

March of Dimes helps moms have full-term pregnancies and research the problems that threaten the health of babies .

MENTOR Vermont

802-658-1888 19 Marble Avenue, Suite 4 Burlington, VT 05401 Mentorvermont.org info@mentorvt.org

MENTOR Vermont is a non-profit that supports more than 140 youth mentoring programs and 2,300 mentor matches across the state. Are you looking to volunteer as a mentor or place a youth in a mentoring program? Feel free to contact us directly or locate a mentoring program in your community by visiting www.mentorvt.org.

New England Kurn Hattin Homes:

802-722-3336 Fax: 802-722-3174 PO Box 127, 708 Kurn Hattin Road Westminster, VT 05158

westminster, VI 05158 kurnhattin.org

Since 1894, Kurn Hattin has helped thousands of disadvantaged children and their families by offering a safe home and quality education in a nurturing environment.

Northern New England Poison Center:

802-847-2393

Poison Help Line: 1-800-222-1222 Text Short Code: Text Poison

www.nnepc.org nnepc@mmc.org

Someone calls a poison center about a poisoning every 14 seconds in the U.S. With over-the-phone advice from the poison center, most poisonings can be treated on site. Poison centers are available 24 hours a day to help you treat a poisoning or to answer questions about poisons, including medications, drugs, household products, chemicals and carbon monoxide. All calls are free, confidential and answered by specially trained medical professionals. Call 1-800-222-1222 or chat online at www.nnepc.org.

Parks Place Community Resource Center:

802-463-9927 44 School Street Extension Bellows Falls, VT 05101 Parksplacevermont.com parksplacevt@gmail.com

We are a Community Resource Center located in Bellows Falls. We host many health, human service and education programs that are otherwise only available in Brattleboro or Springfield. We also help people get connected to other resources that are available in our area. The Parks Place Patch Team is a group of local people who meet every month to talk about community issues. Everyone is welcome at Patch Team meetings.

Prevent Child Abuse Vermont:

1-800-CHILDREN pcavt@pcavt.org www.pcavt.org

PCAV offers a Parent Helpline (1-800-CHILDREN) from 8:30 to 4:30, Monday through Friday; parent education and support groups; child sexual abuse prevention education for childcare providers; social workers; mental health professionals; shaken baby syndrome prevention for middle and high school, parents and professionals; child sexual abuse prevention—grades pre-K through 8 for students, parents, faculty and staff; consultations and training to other organizations on all forms of child abuse and neglect.

Reach Up:

1-800-479-6151

https://dcf.vermont.gov/benefits/reachup

Reach Up helps families with children by providing cash assistance for basic needs and services that support work and self-sufficiency.

Safe Havens for Babies in Vermont:

1-800-649-4357

https://dcf.vermont.gov/prevention/safe-havens

Vermont's Baby Safe Haven Law offers you safe places you can give up your baby—anonymously and legally. To be covered by the law, you must hand the baby to a volunteer or employee at a Safe Haven:

Fire or police station; Health care facility;

Place of worship; Adoption agency licensed in Vermont; or Place an emergency responder, contacted through 911, agrees to meet you to receive your baby.

You cannot leave the baby alone.

Recovery House:

802-446-2640 Serenity House (Wallingford) 802-775-3476 Grace House (Rutland) 802-825-4977 First Step Recovery (Burlington)

Recovery House is a professional alcohol, and drug, program dedicated to providing effective treatment with practical goals and a reasonable cost for services. We will turn no one away who we feel would benefit from treatment, including those currently supervised by federal or state corrections programs. We also offer our services to pregnant women and to intravenous drug users.

Suicide Prevention Lifeline

988 is the new three-digit number for the National Suicide Prevention Lifeline. This service provides compassionate, accessible care and support for anyone experiencing mental health related distress. The chat feature will be available through the Lifeline's website located at Lifeline (suicidepreventionlifeline.org). 988 will accept calls from anyone who needs support for a suicidal, mental health, and/or substance use crisis and people can also contact 988 if they are concerned about a loved one in crisis. 988 also offers callers multiple languages, while text or chat are currently provided in English only.

Access is available 24 hours a day, seven days a week.

Traumatic Brain Injury Program with Vermont Agency of Human Services:

802-241-0299 HC 2 South, 280 State Drive Waterbury, VT 05671-2070 https://asd.vermont.gov/services/tbi-program

The Traumatic Brain Injury Program diverts and/or returns Vermonters, with a moderate to severe traumatic brain injury, from hospitals and facilities to a community-based setting. This is a rehabilitation-based, choice-driven program intended to support individuals to achieve their optimum independence and help them return to work.

United Cerebral Palsy:

1-800-872-5827

ucp.org

United Cerebral Palsy (UCP) educates, advocates and provides support services to ensure a life without limits for people with a spectrum of disabilities.

Valley Vista:

802-222-5201

23 Upper Plain, Bradford, Vermont 05033 11vvista.net

Valley Vista is an 80 bed Alcohol and Chemical Dependency Co-Occurring Inpatient Treatment Center. Its comprehensive goal is to provide clinically indicated intervention, assessment, treatment, and rehabilitation services reflective of best practice standards.

Vermont 2-1-1 A Program of United Ways of Vermont:

Dial 2-1-1 from anywhere in Vermont www.vermont211.org

Vermont 2-1-1 is the free number you dial to find out about thousands of important community resources, like emergency food and shelter, disability services, counseling, senior services, healthcare, child care, drug and alcohol programs, legal assistance, transportation needs, educational and volunteer opportunities, and much more. Simply dial 2-1-1 any time of the day or night, or text your zipcode to 898211 Monday-Friday: 8am -8pm, or visit our updated website: www.vermont211.org

Vermont Achievement Center (VAC):

802-772-7802 74 Park Street, Rutland, VT 05701 vacvt.org

VAC Strives to be a catalyst in transforming our community through advocacy, education and empowerment. VAC fosters a workplace of mutual support, respect and collaboration to bring out the best in our staff in order to ensure high quality services and programs.

Vermont Alcohol & Drug Abuse Programs:

802-651-1550

healthvermont.gov/adap.aspx

The mission of ADAP, a division of the Vermont Department of Health, is to help Vermonters prevent and eliminate the problems caused by alcohol, marajuana, and other drug use. Working in partnership with state and national public and private organizations, ADAP plans, supports, and evaluates a comprehensive system of services.

Vermont Association for the Blind and Visually Impaired (VABVI):

South Burlington: 802-863-1358, Toll free: 1-800-639-

5861

Berlin: 802-505-4006, Toll free: 1-877-350-8838 Rutland: 802-775-6452, Toll free: 1-877-350-8839 Brattleboro: 802-254-8761, Toll free: 1-877-350-8840 www.vabvi.org

The Vermont Association for the Blind and Visually Impaired (VABVI), a non-profit organization founded in 1926, is the only private agency to offer free training, services, and support to visually impaired Vermonters. Each year VABVI serves hundreds of children from birth to age 22 and adults age 55 and over. VABVI's mission is to enable Vermonters with vision problems, whether blindness or impairment, to achieve and maintain independence. Offices are located in South Burlington, Berlin, Rutland, and Brattleboro.

Vermont Association for the Education of Young Children:

802-234-1090 19 Marble Avenue, Suite 4 Burlington, VT 05401 Vtaeyc.org

VAEYC is the state affiliate of the National Association for the Education of Young Children, the nation's largest membership organization of early childhood professionals. This nonprofit organization is dedicated to improving the quality of care and education, improving the professional practice of early childhood professionals, and building public understanding and support for high quality early childhood programs.

Vermont Association for Mental Health and Addiction Recovery:

802-223-6263

www.vamhar.org

The Vermont Association for Mental Health & Addiction Recovery, is a statewide advocacy and education organization that supports all paths to recovery from addiction and mental health conditions. Programs include camps specially targeted towards young Vermonters.

Vermont Breast Feeding Resources Vermont Department of Health:

http://www.healthvermont.gov/breastfeeding

Vermont Catholic Charities:

Burlington: 802-658-6111 Rutland: 802-773-3379

https://www.vermontcatholic.org/ministries-programs/catholic-charities/

Vermont Catholic Charities is a statewide social service agency which has been providing services to the young and the elderly, and to individuals and families since 1929. Programs provided include Emergency Aid, Prison Ministry, Residential Care Homes, Counseling Services, Crisis Pregnancy Services, and a Denture Program. It is our goal to enhance the dignity, self-respect, confidence and personal development of the individuals, families, and communities whose lives are touched by our programs. Our dedicated staff is committed to the people they serve every day.

Vermont Center for Crime Victims Services:

1-800-750-1213 (VT Only) or 1-802-241-1250 FAX: 1-802-241-4337

58 South Main Street, Suite 1, Waterbury, VT 05676-

1599

www.ccvs.vermont.gov

The Vermont Center for Crime Victim Services joins with victims, survivors, and those who interact with victims and offenders to provide, sustain, and support a collaborative system of direct services across Vermont that is comprehensive, victim-centered, trauma-informed, and accessible to all diverse populations. The Center also works to hold offenders accountable for the harm they have caused victims and communities.

Vermont Deaf and Hard of Hearing Program Hosted by Nine East Network:

802-229-0100 9 West Street, Montpelier, VT 05602 www.9east.net

The VT Deaf and Hard of Hearing program offers the statewide Parent-Infant Program, at no cost, to families with children identified with hearing loss. These services are available until the child turns age 3. The School Age Consultation program is comprised of teachers of the deaf, speech-language pathologists and educational audiologists who work across the state with children, schools and families to address the communication and educational needs of children with hearing loss. Our sign support program offers instruction and communication facilitation to children birth to age 22, for whom sign may be the primary access to language.

Vermont Children's Alliance:

802-379-8846 P.O. Box 543 Bennington, VT 05201 vtchildrensalliance.org

The Vermont Children's Alliance, or VCA, is Vermont's state chapter of Children's Advocacy Centers (CACs) and is an accredited chapter member of the National Children's Alliance. The VCA is an IRS 501(c)(3) non-profit organization that represents all CACs in Vermont. The VCA assists with the development, continuation, and enhancement of the CAC model throughout Vermont, as well as provides support services to local communities and CACs. The VCA also serves as a resource and facilitates a network dedicated to a coordinated and comprehensive response to child abuse.

Vermont Department for Children and Families Economic Services Division:

1-800-479-6151 www.mybenefits.vt.gov

The Economic Services Division (ESD) helps Vermonters meet their basic needs through programs such as 3SquaresVT, Essential Person, Fuel Assistance, and Reach Up.

Vermont Department of Forests, Parks & Recreation:

Commissioner's Office: 802-828-1534

Forestry: 802-828-1531 State Parks: 1-888-409-7579

Lands: 802-272-4156

Conservation Education: 802-522-0780

Fax: 802-828-1399

1 National Life Dr., Davis 2 Montpelier, VT 05620-3801 vtfpr.org

The mission of the Department of Forests, Parks and Recreation is to practice and encourage high quality stewardship of Vermont's environment by: monitoring and maintaining the health, integrity and diversity of important species, natural communities, and ecological processes; managing forests for sustainable use; providing and promoting opportunities for compatible outdoor recreation; and furnishing related information, education, and service.

Vermont Department of Health

For covid 19 related issues, please contact the Vermont Department of Health:

1-800-464-4343

(See county listing for an office in your area)

Voice: 802-863-7200 In Vermont: 800-464-4343

Fax: 802-865-7754

108 Cherry Street Burlington, VT 05402

healthvermont.gov

The Department of Health is proud to continue a long tradition of public health service in Vermont. We are the state's lead agency for public health policy and advocacy. Public health is the system that works to protect and promote the health of citizens. It is the science and art of preventing disease, prolonging healthy life and promoting physical and mental health.

Vermont Department of Labor:

802-828-4000 Fax: 802-828-4022

5 Green Mountain Drive, PO Box 488

Montpelier, VT 05601-0488

labor.vermont.gov

Providing career counseling, job training, job placement, and more through 12 Career Resource Centers located in Barre, Bennington, Brattleboro, Burlington, Middlebury, Morrisville, Newport, Rutland, St. Albans, St. Johnsbury, Springfield, and White River Jct.

Vermont Developmental Disabilities Council (VTDDC):

802-828-1310

Mailing: 100 State St Suite 342

Montpelier, Vt. 05601 www.ddc.vermont.gov

The Vermont Developmental Disabilities Council is a statewide board that works to increase public awareness about critical issues affecting people with developmental disabilities and their families. In addition to state agency and nonprofit representatives, 14 of its 23 members (61%) are self-advocates and family members.

Vermont's Early Childhood Resource Directory:

http://education.vermont.gov/documents/educ_early_childhood_directory.pdf

Vermont Family Network:

(802) 876-5315 or 1-800-800-4005 600 Blair Park Road, Suite 240 in Williston, VT, 05495 www.vermontfamilynetwork.org

Vermont Family Network (VFN) empowers and supports all Vermont families of children with special needs

Vermont Federation of Families for Children's Mental Health:

802-876-7021

Toll Free: 1-800-639-6071

vffcmh.org

The Vermont Federation of Families for Children's Mental Health exists to support families and children where a child or youth, age 0-22, is experiencing or at risk to experience emotional, behavioral, or mental health challenges. The Federation is committed to providing families with peer support and information in order to make informed decisions; empowering families, youth and young adults to navigate service and support systems; advocating for accessible, flexible and quality family centered and driven services on a local, state and national level.

Girl Scouts of the Green and White Mountains (Girl Scouts of New Hampshire and Vermont):

888-474-9686
Fax: 603-627-4169
Mansfield Business Park
60 Knight Lane, Suite 30, Williston, VT 05495
customercare@girlscouts.gwm.org

The Girl Scouts is Vermont's preeminent organization dedicated solely to girls. Girls build character and skills for success in the real world and develop qualities that will serve them all their lives-like strong values, social conscience, and conviction about their own potential and self-worth. Discover the fun, friendship and power of girls together in the Girl Scouts.

Vermont Human Rights Commission:

800-416-2010 (in State only) Or 802-828-1625 802-828-2481 (fax) 14-16 Baldwin Street Montpelier, VT 05633-6301 www.hrc.vermont.gov

The mission of the Vermont Human Rights Commission is to promote full civil and human rights in Vermont. The Commission protects people from unlawful discrimination in housing, state government employment, and public accommodations. The Commissions pursues this mission by enforcing laws, mediating disputes, educating the public, providing information and referrals, and advancing effective public policies on human rights

Vermont Lead-Based Paint Hazard Reduction Program:

802-828-5064 or 1-800-290-0527 https://vhcb.org/our-programs/healthy-lead-safehomes

The Vermont Lead-Based Paint Program provides financial and technical assistance to income-eligible landlords and homeowners to reduce the risk of lead poisoning caused by lead-based paint hazards. Work is completed by certified lead abatement contractors and testing is done to insure properties are safe before residents return.

Vermont Legal Aid:

1-800-889-2047 www.vylawhelp.org

Vermont Legal Aid provides free civil legal services to people throughout Vermont who are poor, elderly, or have disabilities and who would otherwise be denied justice or the necessities of life.

Vermont Migrant Education Program:

802-476-2003

www.uvm.education./agriculture/farmwork/vmep

The Vermont Migrant Education Program provides educational support services to eligible children of families that relocate in order to obtain seasonal or temporary employment in agriculture and to eligible out-of-school youth that have moved to obtain seasonal or temporary agricultural employment. These free services can include free books, tutoring, homework support, English as a second language support, summer programs, and referrals to local resources. A child/youth is eligible up until their 22nd birthday or until they obtain their high school diploma or its equivalent.

Vermont National Guard:

Recruiting: 802-338-3174

Records Request: 802-338-3138

Other: 800-338-3000 www.vtguard.com

The Vermont National Guard is the premier national guard organization; ready, reliable, and relevant. We are a diverse team proudly answering our Nation's call and providing value to our communities. We strive to be innovative in our approach across a broad spectrum of missions and committed to developing our people.

Vermont Network Against Domestic and Sexual Violence:

PO Box 405, Montpelier, VT 05601

Tel: 802-223-1302 Fax: 802-223-6943

vtnetwork@vtnetwork.org

Domestic Violence: 1-800-228-7395 (24 hour Hotline) Sexual Violence: 1-800-489-7273 (24 hour Hotline)

www.vtnetwork.org

Advocacy and support for victim survivors of domestic and sexual violence and their children which includes: 24/7 hotlines, shelters and safehomes, confidential advocacy, legal advocacy and support, hospital support, financial and personal advocacy.

Vermont Office of Veterans Affairs:

Toll Free (Vermont only): (888) 666-9844

Phone: (802) 828-3379 Fax: (802) 828-5932 118 State Street

Montpelier, Vermont 05620-4401 https://veterans.vermont.gov/

The Office of Veterans Affairs is a state government organization that administers many of Vermont's veteran programs.

Vermont Parent/Child Center Network:

Child Care Consumer Line:

1-800-649-2642 or 802-241-0300

Fax: 802-241-0846

Child Development Division

Department for Children and Families

280 State Drive

Waterbury, VT 05671-1040

https://dcf.vermont.gov/partners/pcc

Parent Child Centers serve as clearinghouses for general information about child and family issues; provide home visits to families with young children who request home-based support; offer playgroups; provide opportunities for parent education; and advocate for family-centered services in the community.

U S Committee for Refugees and Immigrants Colchester Vt. Office

Phone: 802-655-1963 Email: vrrp@uscrivt.org

462 Hegeman Ave, Suite 101, Colchester, VT 05446

www.refugees.org/vermont

As a local field office of the U.S. Committee for Refugees and Immigrants (USCRI), the Vermont Refugee Resettlement Program (VRRP) serves as the only resettlement program in the state of Vermont. Since its establishment in 1980, VRRP has been bringing hope and opportunity to the lives of refugees and immigrants by defending human rights, promoting self-sufficiency, and forging community partnerships. VRRP provides refugees with their first home in the United States and acculturation services. VRRP's award-winning volunteer program offers crucial community connections to newly arrived refugees. In addition, VRRP's Interpreting and Translating Services (VITS) provides the region with professional services in more than twenty-five languages. Through a wide range of direct and collaborative programs, VRRP helps refugees to successfully adapt to life in the United States.

Vermont State Amateur Hockey Association:

www.vermonthockey.org

The governing body for youth hockey activity in the State of Vermont. The V.S.A.H.A. is comprised of twenty local associations spread throughout the state from Brattleboro to Swanton.

Vermont State Dental Society:

802-864-0115 Fax: 802-864-0116

1 Kennedy Drive, Suite L-3 South Burlington, VT 05403

www.vsds.org

The Vermont State Dental Society, established in 1877, is the state's professional association of dentists. The Dental Society works to: enhance the professional practice environment for its members; be the source of information on issues involving oral health care and its relation to general health and well-being; advocate for access to oral health care for all Vermonters; and foster collaboration among oral health stakeholders

Vermont State Housing Authority:

Voice: 802-828-3295 Fax: 802-828-3248 TDD: 800-798-3118

Message Line: 800-820-5119

One Prospect Street, Montpelier, Vermont 05602

www.vsha.org

Established in 1968, VSHA has the distinction of being the first statewide housing authority in the nation. Throughout its history, VSHA has aggressively and compassionately pursued opportunities to provide and make housing more accessible and affordable for Vermonters.

Vermont Statewide Hotlines:

Domestic Violence: 1-800-228-7395 Sexual Violence: 1-800-489-7273 Teen Dating Abuse: 1-866-331-9474

Vermont Student Assistance Corporation (VSAC):

800-642-3177 or 802-655-9602 vsac.org

The Vermont Student Assistance Corp. was created in 1965 as a public nonprofit agency to help Vermonters who want to go to college or other training after high school. It provides grants, loans, scholarships, career and education planning, and general information about how you, or others in your family, can get the education you want.

Vermont Victim Services Resource Directory:

802-241-1250

www.ccvs.state.vt.us/resource-directory

The Vermont Victim Services Resource Directory was designed to be a tool to help victims of crime find appropriate resources.

The Vermont Youth Conservation Corps:

802-434-3969 x200

Toll Free: 1-800-639-8922

Fax: 802-434-3985 info@vycc.org

The Vermont Youth Conservation Corps is a nonprofit youth, leadership, service, conservation, and education organization that instills in individuals the values of personal responsibility, hard work, education, and respect for the environment. This is accomplished by using conservation projects as the vehicle for learning in an intense environment.

Each year, the VYCC hires young people ages 16-24 who work and study together under adult leadership to complete high-priority conservation projects such as state park management, trail maintenance, and backcountry construction. Through the performance of this important work, young people expand their job and leadership skills and develop personal values, ethics, and an awareness of social, political, and environmental issues. All VYCC jobs are characterized by comprehensive and intensive training, close supervision, and extensive opportunities for individual learning and personal growth.

Voices for Children:

802-229-6377 PO Box 261 Montpelier, VT 05601 voicesforvtkids.org

Voices addresses the full spectrum of child, youth and family issues — from child care and access to health care coverage for children and youth to juvenile justice and child welfare. Voices for Vermont's Children works on behalf of children and youth by: advocating during the Vermont Legislative session; organizing and working in state and regional coalitions; and providing up-to-date information, policy briefs and fact sheets on issues important to children and youth. This includes publishing Vermont KIDS COUNT child and family data reports; and co-sponsoring workshops, trainings and conferences.

Help Me Grow VT

Dial 2-1-1 ext 6 Text HMGVT to 898211 www.helpmegrowvt.org

Help me Grow Vermont offers a resource contact center that connects children and their families to services they need. HMG Care Coordinators provide education and support to families around developmental or behavioral concerns, help families recognize typical developmental milestones, offer confidential developmental screening, provide referrals to community-based supports, empower families to overcome barriers to services, and follow up with them to make sure linkages are successful. Help Me Grow also provides referrals to health and human services, including therapists.

Inclusive Arts Vermont

21 Carmichael Street, Suite 206 Essex Junction, VT 05452 802-871-5002 info@vsavt.org vsavt.org

VSA Vermont is a not-for-profit arts and education organization, using the magic of the arts to engage the capabilities and enhance the confidence of children and adults with disabilities. Partnering with community organizations of all kinds, in all counties of Vermont, each year VSA VT presents inclusive arts and education programs for Vermonters of all ages at more than 60 separate sites including childcare sites, schools, and community centers serving adults with disabilities.

W.I.C. - Women, Infants & Children:

802-863-7333

W.I.C.@Vermont.gov

WIC helps pregnant women, new mothers, and young children eat well, learn about nutrition and stay healthy. WIC is the Federal "Special Supplemental Nutrition Program for Women, Infants and Children."

Addison County

Addison

Child Care/Early Childhood Education

Mary Johnson Childcare Center

81 Water Street Middlebury, VT 05753-0591 802-388-2853 office@mjccvt.org www.mjccvt.org

Mount Abraham Unified School District

(ANESU/MAUSD)
72 Munsill Avenue, Suite 601
Bristol, VT 05443
802-453-3657
Fax: 802-453-2029
www.anesu.org

ANESU MAUSD Early Education Program

57 Mountain St Bristol, VT 05443 802-453-3674 www.mausdearlyed.wixsite.com/ earlyed

Addison Northwest School District

11 Main Street Vergennes, VT 05491 802-877-3332 www.anwsd.org

Evergreen Preschool

30 South Water Street Vergennes, VT 05491 802-877-6702 Evergreenpreschoolvt@gmail. com www.evergreenpreschoolvt.com

Champlain Valley Head Start

Addison County Field Office 87 River Bend Rd. New Haven, VT 05472 800-854-9648 www.champlainvalleyheadstart. org

Bristol Family Center

45 Orchard Terrace Bristol, VT 05443 802-453-5659 Amiewbtc@gmail.com www.bristolfamilycenter.org

Bristol School Age Program

57 Mountain Street Bristol, VT 05443 802-453-5272

New Leaf Montessori

484 Maple Street Salisbury, VT 05769 802-247-1274 www.newleafmontessori.com

Child/Family Abuse

WomenSafe

P.O. Box 67 Middlebury, VT 05753 Hotline: 1-800-388-4205 info@womensafe.net www.womensafe.net

Vermont Department for Children and Families Child Abuse Services

156 So Village Green, Suite 202 Middlebury, VT 05753 802-388-4660 Fax: 388-4665

Victim Advocate

c/o State's Attorney's Office 7 Mahady Court Suite 4 Middlebury, VT 05753 802-388-7931

Family Education And Support

4-H Development (802) 388-4969 Martha Seisert www.uvm.extension/youth/

Help Me Grow VT

Dial 2-1-1 Ext. 6 Text HMGVT to 898211 www.helpmegrowvt.org

The Supervised Visitation Program Women Safe

P.O. Box 67 Middlebury, VT 05753 802-388-6783 www.womensafe.net

Mount Abe Unified School District

72 Munsill Ave Ste 601 Bristol, Vermont 05443 802-453-3657

Boys and Girls Club of Vergennes

20 Armory Ln. Vergennes, VT 05491 802 870-7199 www.bgcvergennes.org/contact-us

Everybody Wins Vermont

P.O. Box 34 25 School Street Montpelier, VT 05601 802-229-2665 everybodywinsvermont.org

The Bristol Hub

110 Airport Dr. Bristol, VT 05443 802-453-3678 www.bristolskatepark.com

Middlebury College Center for Community Engagement

26 Blinn Lane Middlebury, VT 05753 802-443-3580 www.middlebury.edu/office/ community-engagement

Safer Society Foundation

P.O. Box 340 Brandon, VT 05733 802-247-3132 www.safersociety.org

Addison County Parent Child Center

PO Box 646 126 Monroe Street Middlebury, VT 05753 802-388-3171 www.addisoncountypcc.org

Champlain Valley Office of Economic Opportunity Head Start

87 River Bend Rd.

New Haven, VT 05472 802-388-9881 Fax: 802-388-7588 www.champlainvalleyheadstart.org

Slate Valley Unified School District

33 Mechanic St Fair Haven, VT 05743 802-265-4905 www.slatevalleyunified.org

Specialized Community Care, Inc.

3627 Rte 7 South, Middlebury VT 05753 802-388-6388 www.sccvt.org

Circle of Parents

Support Groups 1-800-CHILDREN (1-800-244-5373) Familysupports@pcavt.org www.pcavt.org

UVM Extension County Agricultural Center

23 Pond Lane, Suite #300 Middlebury, VT 05753-1189 388-4969 or 1-800-956-1125 www.uvm.edu

Vermont Adult Learning

282 Boardman Street Middlebury, VT 05753 802-388-4392 www.vtadultlearning.org info@vtadultlearning.org

Financial Assistance/ Housing/Food

Vermont 2-1-1

United Ways of Vermont Dial 2-1-1 or 1-866-652-4636 www.vermont211.org



Addison County

Addison Community Action / CVOEO

54 Creek Road, Suite A Middlebury, VT, 05753 388-2285 1-800-639-2318 www.cvoeo.org

Hope

282 Boardman Street Middlebury, VT 05753 802-388-3608 www.hope-vt.org

Congregational Church of Vergennes

30 South Water Street Vergennes, VT 05491 802- 877-2435 www.vergennesucc.org

Victory Baptist Church

862 US Route 7 Vergennes, VT 05491 802-877-3393

John W. Graham Housing and Services

69 Main Street Vergennes, VT 05491 802-877-2677 info@johngrahamshelter.org www.johngrahamshelter.org

Vermont Department For Children and Families, Economic Services Division

156 Village Green, Suite 201 Middlebury, VT 05753-1105 388-4660 (800) 479-6151 Food, Fuel & Reach Up Asst. www.mybenefits.vt.gov

Health

Addison County Home Health and Hospice

PO Box 754, Middlebury, VT 05753 254 Ethan Allen Highway New Haven, VT 05472 802-388-7259 1 (800) 639-1521 www.achhh.org

Open Door Clinic

100 Porter Drive Middlebury, VT 05753 802-388-0137 www.opendoormidd.org

Vermont Department of Health WIC Program

156 South Village Green, Suite 102 Middlebury, VT 05753 388-4644

Fax: 802-388-4610

Mental Health

Counseling Service of Addison County

89 Main Street Middlebury, VT 05753 802-388-6751 24-Hour Emergency Service: 802-388-7641 www.csac-vt.org

Substance Abuse

Alcoholics Anonymous

PO Box 774 Middlebury VT, 05753 802-388-9284 www.aavt.org

Turning Point Center of Addison County

54 A Creek Road, PO Box 405, Middlebury, VT 05753 (802) 388-4249 info@turningpointaddisonvt.org www.turningpointaddisonvt.org

Bennington County

Childcare/Early Childhood Education

Sunrise Family Resource Center

PO Box 1517 244 Union Street Bennington, VT 05201 442-6934

Bennington Head Start

PO Box 588 2 Park Street North Bennington, VT 05257 442-3686 www.ucsvt.org

Head Start Pownal Center

97 School House Road Pownal, VT 05261 823-5410

Head Start Manchester

5312 Main Street Manchester Center, VT 05255 362-3950 www.ucsvt.org

Bennington/Rutland Supervisory Union

6378 VT Route 7A Sunderland, VT 05250 362-2452 www.brsu.org

Children's Integrated Services

238 Union Street Bennington VT 05201-1998 442-6934 Toll Free: 1-800-637-7347 www.vermonthealth.gov

Molly Stark School

181 Orchard Road Bennington, VT 05201 442-2692

Northshire Head Start

PO Box 815 Manchester Center, VT 05255 362-3950

Battenkill Valley Supervisory Union

529 East Arlington Road Arlington, VT 05250 375-1570 Fax:800-375-1571 central@bvsu.org

Child/Family Abuse

Project Against Violent Encounters/PAVE

PO Box 227 Bennington, VT 05201 442-2370 Hotline: 442-2111 www.pavebennington.org

Vermont Department for Children and Families

District Office

200 Veterans Memorial Drive, Suite 14 Bennington, VT 05201-1956 442-8138 Fax: 802-447-2808

Victim Advocate Domestic Violence Unit

c/o State Attorney's Office 200 Veterans Memorial Drive, Suite 10 Bennington, VT 05201 442-8116, Fax:802-447-2775

Bennington County Child Advocacy Center

129 Elm St Bennington, VT 05201 442-5107

Family Education and Support

4-H/Youth Development

(802) 773-3349 Tracey Stubbins www.uvm.edu/extension/ youth/

Help Me Grow VT

Dial 2-1-1 ext 6 Text HMGVT to 898211 www.helpmegrowvt.org

Big Brothers Big Sisters of Bennington County

P O Box 588 100 Ledge Hill Drive Bennington, VT 05201 802-442-5491 ext 332

Circle of Parents Support Groups

1-800-CHILDREN (1-800-244-5373)

Help Me Grow VT

Dial 2-1-1 ext. 6 Text HMGVT to 898211 www.helpmegrowvt.org

The Collaborative

91 VT RT 11 Londonderry, VT 05155 802-824-4200

Building Bright Futures Bennington Early Childhood Council / Playgroups

200 Veteran's Memorial Drive Bennington, VT 05201 447-2887

Early Intervention Southwest VT Medical Center

100 Hospital Drive East Bennington, VT 05201 447-2768 Toll Free: 1-800-750-6975

La Leche League

lllmarivt.org www.facebook.com/lllburlingtonvt.org

Southwestern Vermont Supervisory Union

Early Childhood Programs 246 South Stream Road Bennington, VT 05201 447-7501 www.svsu.org

Sunrise Family Resource Center

PO Box 1517 244 Union Street Bennington, VT 05201-1517 442-6934 sfre@pcc.com

The Tutorial Center

208 Pleasant Street
Bennington, VT 05201
802-447-0111 Fax: 802-447-7607
www.tutoringvermont.org

The Tutorial Center

PO Box 1434 3511 Richville Road Manchester Center, VT 05255 802-362-0222 www.tutoringvermont.org

UVM Extension

PO Box 559 310 Main Street Bennington, VT 05201-0559 802-447-7582 www.uvm.edu/extension

Windsor County Mentor's

P.O. Box 101 54 Main Street Windsor, VT 05089 802-674-5101

Financial Assistance/ Housing/Food

Vermont 2-1-1

Covid19 Information
United Ways of Vermont
Dial 2-1-1 or 1-866-652-4636
www.vermont211.org

Bennington Housing Authority

22 Willowbrook Drive Bennington, VT 05201 442-8000

BROC - Community Action

Southwestern Vermont 332 Orchard Road #10 Bennington, VT 05201 447-7515 Toll Free: 1-800-717-2762 www.broc.org

Arlington Food Shelf

165 Old Mill Road Arlington, VT 05250-0723 802-375-6328

Bible Baptist Food Basket

1425 Harwood Hill Bennington, VT 05201 802-447-3618

Community Food Cupboard

6309 Main Street
Town Office Building, Rt. 7A
North
Manchester Center 05255
802-362-0057

Green Mountain Christian Center

440 Main Street Bennington, VT 05201 802-447-7224

His Pantry

238 Main Street Bennington, VT 05201 802-442-1720

Shaftsbury United Methodist Church

127 Church Street Shaftsbury, VT 05262 802-442-5893

Saint John the Baptist Church

3 Houghton Street North Bennington, VT 05257 802-447-7504

The Kitchen Cupboard

121 Depot Street Bennington, VT 05201 802-447-3700

Health

Aids Project of Southern Vermont

PO Box 4264
324 Main St
Bennington, VT 05201
447-8007
www.aidsprojectsouthernvermont.
org

Planned Parenthood Of Northern New England

442-8166

Vermont Dept. of Health 324 Main t. #2 Bennington, VT 05201 447-3531

VNA & Hospice of the Southwest Region

1128 Monument Ave. Bennington, VT 05201 802-442-5506 www.ravnah.org

Mental Health

Turning Point Center of Bennington County

160 Benmont Ave. SuiteC481 Bennington, VT 05201 442-9700 www.tpcbennington.org

United Counseling Service of Bennington County, Inc.

PO Box 588 100 Ledge Hill Drive Bennington, VT 05201 24-Hour Emergency Service 442-5491 or 362-3950 www.ucsvt.org

Substance Abuse

Al-Anon/ Alateen

Toll Free: (866) 972-5266 www.vermontalanonalateen.org

Alcoholics Anonymous

Bennington, VT 05201 447-1285 aa-meetings.com

Champlain Valley Narcotics Anonymous

CVANA
P.O. Box 64714
Burlington VT 05406-4714
(866) 580- 8718 toll free
CVANAVT@gmail.com
http://cvana.org

Caledonia County

Childcare/Early Childhood Education

NEKCA Head Start/Early Head Start/Children's Integrated Services

Main Office - 70 Main Street, Newport Vt 05855 525-3362 1-855-663-5224 www.nekcavt.org

Early Childhood Program Kingdom East School District

64 Campus Lane Lyndon Center, VT 05850 802-626-6100 www.kingdomeast.org

Vermont Department of Health, WIC

107 Eastern Avenue, Suite 9 St. Johnsbury VT 05819-2638 802-748-5151

Toll Free: 1-800-952-2936

Umbrella, Inc.

Child Care Resource And Referral- Kingdom Childcare Connection 1330 Main Street St. Johnsbury, VT 05819 748-1992 748-8645 umbrellanek.org

Child/Family Abuse

Child Protection

To report suspected child abuse or neglect (24 hours a day, 7 days a week) 1 800-649-5285

The Advocacy Program at Umbrella

St. Johnsbury: (802) 748-8645 Newport: (802) 334-0148 advocate@umbrellanek.org www.umbrellanek.org

Northeast Kingdom Human Services, Inc

2225 Portland Street
P. O. Box 368
St. Johnsbury, VT 05819
334-6744 office and 24/7 crisis services
800-649-0118
www.nkhs.org

Vermont Department for Children and Families

Family Services 1016 US Route 5, Suite 2 St. Johnsbury, VT 05819 802 748-8374 ex. 3 Fax: 802 751-3203

Victim Advocate

c/o State's Attorney's Office 1153 Main Street Suite 4 St. Johnsbury, VT 05819 802 748-6657

Family Education and Support

4-H/Youth Development (802) 751-8310 Anthony Willey www.uvm.edu/extension/ youth/

Help Me Grow VT

Dial 2-1-1 ext. 6 Text HMGVT to 898211 www.helpmegrowvt.org

Northeast Kingdom Human Services, Inc

2225 Portland Street
P. O. Box 368
St. Johnsbury, VT 05819
334-6744 office and 24/7 crisis services
800-649-0118
www.nkhs.org

Nurturing Parenting Programs

802 498-0611 1 800-CHILDREN (1 800-244-5373) Familysupport@pcavt.org www.pcavt.org

Caledonia Special Investigation Unit, Inc.

Serving Caledonia 36 Eastern Ave, Mezzanine, Suite 4 PO Box 272 St. Johnsbury, VT 05819 802 424-1227

Everybody Wins! Vermont

www.caledoniasiu.org

P.O. Box 34 Montpelier, VT 05601 802-229-2665 Everybodywinsvermont.org

La Leche League

Arcelie Reyes: 917-428-9559 Free monthly meet-ups in Lyndonville and St. Johnsbury, facebook.com/ LaLecheLeagueNEK

NE Kingdom Youth Services

63 Eastern Avenue St. Johnsbury, VT 05819 802 748-8732 Nekys@nekys.org www.Nekys.org

Circle of Parents

Support Groups 1-800-CHILDREN (1-800-244-5373) Familysupport@pcavt.org www.pcavt.org

NEKCA Head Start/Early Head Start/Children's Integrated Services

Main Office - 70 Main Street, Newport Vt 05855 525-3362 1-855-663-5224 www.nekcavt.org

UVM Extension

374 Emerson Falls Road, Suite 1 St. Johnsbury, VT 05819 802-751-8307

Financial Assistance/ Housing/Food

Vermont 2-1-1

United Ways of Vermont Dial 2-1-1 or 1-866-652-4636 www.vermont211.org

Northeast Kingdom Community Action

Main Office - 70 Main Street, Newport Vt 05855 525-3362 1-855-663-5224 www.nekcavt.org

Neighbors Helping Neighbors

125 Mountain View Drive St. Johnsbury, Vermont 05819 802-473-1236 neknhn@gmail.com neknhn.wixsite.com/foodshelf

The Open Door Danville Food Shelf & Thrift Shop

29 Hill Street
PO Box 377
Danville, VT 05828
802-684-2515
See Facebook page for current hours

Hardwick Area Food Pantry Locations In Hardwick, Albany, and Craftsbury

39 West Church Street Hardwick, VT 05843 802-472-5940 www.nourishhardwick.org/pantry

Hope

136 Church Street Lyndonville, VT 05851 802-626-3228 Hope.in.nek@gmail.com Hopevermont.com

Kingdom Community Services

Tues & Thurs 12:00-3:45 36 Steeple Place St. Johnsbury, VT 05819 802-751-8581

Caledonia County

Lyndon Area Food Shelf

Wednesday 1:00-4:00 51 Elm Street Lyndonville, VT 05851 802-626-5586 802-626-5705

Sheffield Food Pantry

3210 VT Rt. 122 Sheffield, VT 05866 802-397-2263 More Information on Facebook page

Vermont Department For Children and Families, Economic Services Division

1016 US Route 5 St. Johnsbury, VT 05819 Toll Free: 1-800-479-6151

Health

Caledonia Home Health Care & Hospice

161 Sherman Drive St. Johnsbury, VT 05819 802 748-8116 www.nchcvt.org

Planned Parenthood Health Services

501 Portland Street St. Johnsbury, VT 05819 802 751-7821 www.plannedparenthood.org

Vermont Cares (HIV/AIDS)

1091 Hospital Drive, Suite 2 St. Johnsbury, VT 05819 748-9061 448-4898 www.vtcares.org

Vermont Dept. of Health

107 Eastern Avenue, Suite 9St. Johnsbury, VT 05819-2638748-5151

Mental Health

Northeast Kingdom Human Services, Inc

2225 Portland Street
P. O. Box 368
St. Johnsbury, VT 05819
334-6744 office and 24/7 crisis services
800-649-0118
www.nkhs.org

Kingdom Recovery Center

297 Summer Street St. Johnsbury, VT 05819 751-8520 recoveryinfo@Krcstj.org www.krcstj.org

Substance Abuse

Northeast Kingdom Human Services, Inc

2225 Portland Street
P. O. Box 368
St. Johnsbury, VT 05819
334-6744 office and 24/7 crisis services
800-649-0118
www.nkhs.org

Vermont Al-Anon Alateen/

Adult Children 1-866-972-5266 www.vermontalanonalateen.org

Alcoholics Anonymous

www.aa.org

Chittenden County

Childcare/Early Childhood Education

Building Bright Futures of Chittenden County

600 Blair Park, Suite 160 Williston, VT 05495 802-876-5010 info@buildingbrightfutures.org www.buildingbrightfutures.org

Burlington Children's Space

241 North Winooski Avenue Burlington, VT 05401 802-658-1500 x 13 Fax: 802-658-6974 Mscaife@burlingtonchildrensspace.org www.burlingtonchildrensspace.

Champlain Valley Head Start

255 South Champlain St. Suite 10 Burlington, VT 05401 802-651-4180 Toll Free: 1-800-854-9648 apply-cvhs@cvoeo.org champlainvalleyheadstart.org

Child Care Resource

300 Cornerstone Drive Suite 128 Williston, VT 05495 863-3367 Info@childcareresource.org www.childcareresource.org

Children, Youth and Family Services

(A Division of the Howard Center for Human Services) 1138 Pine Street Burlington, VT 05401 488-6600 www.howardcenter.org

The Greater Burlington YMCA

298 College Street Burlington, VT 05401 862-YMCA www.gbymca.org

King Street Center

(Ages 18 months-16)
PO Box 1615
87 King Street
Burlington, VT 05401
862-6736
www.kingstreetcenter.org

The University of Vermont Health Network Home Health & Hospice

1110 Prim Road Colchester, VT 05446 658-1900 www.uvmhomehealth. org

Lund Early Childhood Program

50 Joy Drive (Main Building) 76 Glen Road (Residential Treatment Program) Burlington, VT 05401 864-7467 Toll-Free: (800) 639-1741 Fax: 802-864-1619 www.lundvt.org

Milton Family Community Center Childcare and Education Programs for Children

23 Villemaire Lane Milton, VT 05468 893-1457 Fax: 802-893-1776 www.miltonfamilycenter.org

PO Roy 619

Sara Holbrook Community Center

66 North Avenue Burlington, VT 05401 802-862-6342 info@saraholbrookcc.org www.saraholbrookcc.org

JSM Family Room 20 Allen Street Burlington, VT 05401 802-862-2121 Josh@thefamilyroomvt.org www.thefamilyroomvt.org

Child/Family Abuse

Children, Youth and Family

Services
(A Division of The Howard Center for Human Services)
1138 Pine Street
Burlington, VT 05401
488-6600
www.howardcenter.org

KidSafe Collaborative of Chittenden County

Coordinates Child Protection and Family Support Teams 7 Kilburn St. Suite 209 Burlington, VT 05401 863-9626 www.kidsafevt.org

Vermont Department for Children and Families

Family Services Division 426 Industrial Ave. Ste. 120 Williston, Vermont 05495 (802) 863-7370 Statewide Child Protection Line: 1-800-649-5285 www.dcf.vermont.gov/fsd

Victim Advocate

32 Cherry Street, Suite 305 Burlington, VT 05401 802-863-2865 Fax: 802-863-7440

Steps to End Domestic Violence

PO Box 1535 Burlington, VT 05402 658-3131 Steps@stepsvt.org www.stepsvt.org

Women's Rape Crisis Center-Hope Works

PO Box 92 Burlington, VT 05402 Hotline: 802-863-1236 Also: 1-800-489-7273 Statewide www.hopeworksvt.org

Family Education and Support

4-H Youth Development

Margaret Coan 651-8343 ext. 505 Margaret.coan@uvm.edu www.uvm.edu/extension/ youth/

Help Me Grow VT

Dial 2-1-1 Ext 6 Text HMGVT to 898211 www.helpmegrowvt.org

Saint Michael's College M.O.V.E./Mobilization for Volunteer Efforts

P.O. Box 395 Saint Michael's College Colchester, VT 05439 802-654-2355 move@smcvt.edu

United Way of Northwest Vermont

412 Farrell Street, Suite 200 South Burlington, VT 05403 802-864-7541 www.unitedwaynwvt.org

Spectrum Youth and Family Services

31 Elwood Ave. Burlington, VT 05401 864-7423 Info@spectrumvt.org www.spectrumvt.org

Mercy Connections

255 South Champlain Street Suite 8 Burlington, VT 05401 846-7063 Info@mercyconnections.org www.mercyconnections.org

Association of Africans Living in Vermont (AALV)

20 Allen Street, third floor Burlington, VT 05401 985-3106 Fax: 802-881-0521 www.aalv-vt.org info@aalv-vt.org

Big Brothers Big Sisters of VT

P.O. Box 1729 Brattleboro VT, 05302 802-689-0092 info@bbbsvt.org www.bbbsvt.org

Beginnings: A Center for Childbirth and Parenting Education

Breastfeeding, Parenting, and Infant CPR Programs 51 Timber Lane South Burlington, VT 05403 658-5959 www.beginningschildbirth.com beginningschildbirth@gmail.com

Boys & Girls Club of Burlington

62 Oak Street Burlington, VT 05401 802-864-5263 802-355-4021 greatfutures@bandgclub.org www.bandgclub.org

The University of Vermont Health Network Home Health & Hospice

1110 Prim Road Colchester, VT 05446 658-1900 www.uvmhomehealth.org

Children, Youth and Family Services

(A Division of The Howard Center for Human Services) 1138 Pine Street Burlington, VT 05401 488-6600 www.howardcenter.org

Circle of Parents Support Groups

1-802-498-0607 or 1-800-CHILDREN (1-800-244-5373) www.pcavt.org familysupport@pcavt.org

CY: Connecting Youth in Chittenden South

5420 Shelburne Road, Suite 300 Shelburne, VT 05482 www.seewhy.info

Essex CHIPS, Inc. Essex Teen Center/ Essex Tween Center

Community Health Programs
Serving Essex Town, Essex Junction and
Westford
2 Lincoln Street
Essex Junction, VT 05452
(802) 878-6982
www.essexchips.org
office@essexchips.org

Vermont Family Network

600 Blair Park Road, Suite 240 Williston, VT 05495 876-5315 www.vermontfamilynetwork.org

Outright Vermont

PO Box 5235 241 N. Winooski Avenue Burlington, VT 05402 865-9677 Info@outrightvt.org www.outrightvt.org

Hinesburg Community Resource Center Friends Of Families

Alexandra Koncewicz 482-4946 Wheeler@hinesburgresource.org http://www.hinesburgresource. org/friends-of-families

King Street Center

(Ages 18 months-16)
PO Box 1615
87 King Street
Burlington, VT 05401
862-6736
www.kingstreetcenter.org

La Leche League

lllmarivt.org

Lund Family Center

PO Box 4009
76 Glen Road
Burlington, VT 05406
802-864-7467
Toll Free: 1-800-639-1741
www.lundvt.org
info@lundvt.org

Milton Community Youth Coalition

PO Box 543 164 Route 7 South, Unit 1 Milton, VT 05468-0619 (802) 893-1009 Info@miltonyouth.org www.miltonyouth.org

Milton Family Community Center

23 Villemaire Lane PO Box 619 Milton, VT 05468 893-1457 Fax: 802-893-1776 www.miltonfamilycenter.org

Sara Holbrook Community Center

66 North Avenue Burlington, VT 05401 802-862-6342 info@saraholbrookcc.org www.saraholbrookcc.org

Spectrum Youth and Family Services

31 Elwood Ave. Burlington, VT 05401 864-7423 Info@spectrumvt.org www.spectrumvt.org

Nurturing Parenting Programs

1-802-498-0607 or 1-800-CHILDREN (1-800-244-5373) www.pcavt.org familysupport@pcavt.org

UVM Extension Expanded Food and Nutrition Education Program (EFNEP)

140 Kennedy Drive Suite 201 South Burlington, VT 05403 (802) 651-8343 ext 510 lori.pinard@uvm.edu www.uvm.edu/extension/efnep

Vermont Adult Learning

Burlington, VT 05401 846-7245 www.vtadultlearning.org chittinfo@vtadultlearning.org info@vtadultlearning.org

Vermont Family Network

600 Blair Park Road

Suite 240 Williston, VT 05495 876-5315 Toll Free: 1-800-800-4005 www.vermontfamilynetwork.org info@vtfn.org

Vermont Legal Aid

264 N. Winooski Avenue Burlington, VT 05402 863-5620 Toll Free: 1-800-889-2047 www.vtlegalaid.org

The University of Vermont Health Network Home Health & Hospice

1110 Prim Road Colchester, VT 05446 658-1900 www.uvmhomehealth.org

JSM Family Room

20 Allen Street Burlington, VT 05401 802-862-2121 Josh@thefamilyroomvt.org www.thefamilyroomvt.org

Financial Assistance/ Housing/Food

Vermont 2-1-1

United Ways of Vermont Dial 2-1-1 or 1-866-652-4636 www.vermont211.org

Burlington Housing Authority

65 Main Street Burlington, VT 05401 864-0538 Fax: 802-658-1286 www.burlingtonhousing.org

Burlington Lead Program/CEDO

149 Church Street Room 32 City Hall Burlington, VT 05401 865-7000 www.burlingtonvt.gov/cedo

Richmond Food Shelf and Thrift Store

58 Bridge Street Richmond, VT 05477 802-578-4283 www.richmondfoodshelfvt.org

Aunt Dot's Place, Inc.

51 Center Road, (Route 15) Essex, VT 05415 662-5614 www.auntdotsplace.com

Charlotte Food Shelf

403 Church Hill Road Charlotte, VT 05445 802-425-3252 https://www.charlotteucc.org/ charlotte-food-shelf

Shelburne Food Shelf

5420 Shelburne Road Shelburne, VT 05482 802-622-3313 Shelburnefoodshelf@gmail.com http://www.shelburnefoodshelf. org/

Winooski Food Shelf

Winooski United Methodist Church 24 West Allen Street Winooski, VT 05404 802-655-7371 www.winooskifoodshelf.org

Williston Community Food Shelf

400 Cornerstone Drive, Suite 130 Williston, VT 05495 802-578-0586 Info@willistonfoodshelf.com www.willistonfoodshelf.com

Champlain Housing Trust

88 King Street
Burlington, 05401
802-862-6244
Info@getahome.org
www.champlainhousingtrust.org

The Chittenden Emergency Food Shelf/CVOEO

228 N. Winooski Avenue Burlington, VT 05401 802-658-7939 www.feedingchittenden.org

Colchester Food Shelf

245 Main St Colchester, VT 05446 802- 879-2444 Info@colchesterfoodshelf.org www.colchesterfoodshelf.org

Essex, Underhill, Jericho Ecumenical Food Shelf

273 Rt. 15 PO Box 65 Jericho, VT 05465 802-899-3932 https://ejufoodshelf.wixsite.com/ ejufoodshelf/location

Milton Family Community Center

23 Villemaire Lane

PO Box 619 Milton, VT 05468 893-1457 Fax: 802-893-1776 www.miltonfamilycenter.org

Commodity Supplemental Food Program

Vermont Food Bank 33 Parker Road Barre, VT 05641 1-800-585-2265 https://www.vtfoodbank.org/ share-food/csfp

COTS

PO Box 1616 95 North Avenue Burlington, VT 05402 864-7402 www.cotsonline.org info@cotsonline.org

Champlain Valley Office of Economic Opportunity (CVOEO)

255 South Champlain Street PO Box 1603 Burlington, VT 05402 802-862-2771 www.cvoeo.org

Home Share Vermont

412 Farrell Street, Suite 300 South Burlington, VT 05403 (802) 863-5625 www.homesharevermont.org info@homesharevermont.org

Hunger Free VT

38 Eastwood Drive, Ste 100 South Burlington, VT 05403 802-865-0255 www.hungerfreevt.org

Joseph's House

113 Elmwood Avenue Burlington, VT 05401 951-4290 Office@josephshousevt.org www.josephshousevt.org

J.U.M.P.

First Congregational Church

38 S. Winooski Avenue Burlington, VT 05401 862-4501 (Weekday Mornings) www.jumpvt.org

Ronald McDonald House

(Providing Temporary Living Accommodations for Parents with Hospitalized Children) 16 S. Winooski Avenue Burlington, VT 05401 862-4943 Fax: 862-2175 www.rmhcvt.org

The Salvation Army

64 Main Street Burlington, VT 05401 864-6991 www.salvationarmy.org

School Meals

Burlington School District 52 Institute Road Burlington, VT 05408 864-8416 www.burlingtonschoolfoodproject.org

Vermont Department for Children and Families, Economic Services Division (Reach UP, 3SquaresVT, etc)

District Office 119 Pearl Street, Suite 101 Burlington, VT 05401 Toll Free: 1-800-479-6151 www.dcf.vermont.gov/esd

Feeding Chittenden

228 North Winooski Ave Burlington, VT 05401 802-658-7939 www.cvoeo.org www.feedingchittenden.org

Vermont Works for Women

32A Malletts Bay Avenue Winooski, VT 05404 655-8900 www.vtworksforwomen.org info@vtworksforwomen.org

Winooski Housing Authority

83 Barlow Street Winooski, VT 05404 655-2360 webmail@winooskihousing.org www.winooskihousing.org

Women, Infants, and Children (WIC)

Supplemental Food Program of Vermont Department of Health 108 Cherry Street Burlington, VT 05402 1-800-649-4357 (800) 464-4343 Fax: (802) 865-7754 WIC@Vermont.gov www.healthvermont.gov/wic/

Health

Age Well

875 Roosevelt Hwy, Ste., 210 Colchester, VT 05446 865-0360 Helpline: 1-800-642-5119 Fax: 865-0363

www.agewellvt.org

Children with Special Health Needs, Vermont Department of Health

108 Cherry Street, PO Box 70 Burlington, VT 05402 800-660-4427 or 802-863-7338 www.healthvermont.gov

Dr. Dynasaur

(low-cost or free health coverage for children, teenagers under age 19 and pregnant women)
280 State Dr.
Waterbury, VT 05671-1010
(800) 250-8427
Applications: 1-866-482-4723
www.greenmountaincare.org/
vermont-health-insurance-plans/
dr-dynasaur

The Community Health Centers of Burlington

Several Locations Throughout Chittenden County 864-6309 www.chcb.org

Planned Parenthood of Northern New England

183 St. Paul Street Burlington, VT 05401 863-6326 www.plannedparenthood.org

Vermont Cares (HIV/AIDS)

PO Box 5248 187 St. Paul Street Burlington, VT 05401 863-2437 800-649-2437 www.vtcares.org

Vermont Department of Health

108 Cherry Street Burlington, VT 05402 802-863-7200 or 800-464-4343 Fax: 802-865-7754 www.Healthvermont.gov

Vermont Gynecology

(A division of Planned Parenthood) 1775 Williston Road Suite 110 South Burlington, VT 05403 735-1252 (877) 698-8496 www.vtgyn.com

The University of Vermont Health Network Home Health & Hospice

1110 Prim Road Colchester, VT 05446 658-1900 www.uvmhomehealth.org

Mental Health

Centerpoint Adolescent Treatment Services

1025 Airport Drive South Burlington, VT 05403 94 West Canal Street Winooski, VT 05404 488-7711 www.centerpointservices.org information@centerpointservices.org

Children, Youth & Family Services

(A Division of The Howard Center for Human Services) 1138 Pine Street Burlington, VT 05401 488-6000 www.howardcenter.org

University of Vermont Medical Center Mental Health Services UHC Campus

1 South Prospect Street, 3rd Floor Burlington, VT 05401 847-0000

First Call for Children and Families in Crisis

(Program of Howard Center) 1138 Pine Street Burlington, VT 05401 Crisis Line: 802-488-7777 www.howardcenter.org

Lund Family Center Residential Treatment Programs

(For Pregnant Or Parenting Young Women Ages 12-25) 76 Glenn Road Burlington, VT 05401 864-7467 www.lundvt.org

Northeastern Family Institute

30 Airport Road South Burlington, 05403 658-0040 Fax: 802-658-0216 www.nfivermont.org

Pine St. Counseling Center

(A Division of the Howard Center for Human Services) Adult Out-Patient 855 Pine Street Burlington, VT 05401 488-6100 www.howardcenter.org

Spectrum Youth and Family Services

Burlington, VT 05401 864-7423 Info@spectrumvt.org www.spectrumvt.org

31 Elwood Ave.

Substance Abuse

Alcohol & Drug Abuse Programs

Prevention Consultant 108 Cherry Street Burlington, VT 05401 863-7561

Alcoholics Anonymous

P.O. Box 1212 Burlington, VT 05402 HOTLINE: 864-1212 www.aavt.org burlingtonaa.org

Burlington Partnership for Healthy Community

1 Mill Street, Suite 310 Burlington, VT 05401 652-0997 www.burlingtonpartnership.com

Centerpoint Adolescent Treatment Services

1025 Airport Drive South Burlington, VT 05403 94 West Canal Street Winooski, VT 05404 488-7711 www.centerpointservices.org information@centerpointservices.org

Chittenden Clinic

(Division of Howard Center)

1 South Prospect Street
Burlington, VT 05401
802-488-6450
802-488-7777
www.howardcenter.org
http://www.howardcenter.org/
Substance-Abuse/Outpatient-Services

Champlain Valley Area Narcotics Anonymous

PO Box 64714 Burlington, VT 05406-4714 862-4516/1-866-580-8718 www.cvana.org cvanavt@gmail.com

Green Mtn. Area Narcotics Anonymous

PO Box 6414 Brattleboro, VT 05302 802-265-6414 www.gmana.org info@gmana.org

Spectrum Youth and Family Services

31 Elwood Ave. Burlington, VT 05401 864-7423 Info@spectrumvt.org www.spectrumvt.org

Turning Point Center of Chittenden County

179 South Winooski Ave. Suite 301 Burlington, VT 05401 861-3150 Support@turningpointcentervt. org www.turningpointcentervt.org

Winooski Partnership for Prevention

32 Malletts Bay Avenue Winooski, VT 05404 (802) 655-4565 www.winooskiprevention.org

Essex County

Childcare/Early Childhood Education

Essex North Supervisory Union

318 Christian Hill, PO Box 100 Canaan, VT 05903 266-3330 Fax: 802-266-7085 www.ensuvt.org

Helping Hands North

96 Main Street, Suite 9 Colebrook, NH 03576 603-237-5891

NEKCA

253 Gale Street Canaan, VT 05903 802-266-7134 Nekca.pccnorth.org

NE Kingdom Community Action

70 Main Street Newport VT, 05855 802-334-7316 Fax: 802-334-5249 www.nekcavt.org

Child/Family Abuse

The Advocacy Program at Umbrella

St. Johnsbury: (802) 748-8645 Newport: (802) 334-0148 advocate@umbrellanek.org www.umbrellanek.org

Northeast Kingdom Human Services, Inc

181 Crawford Road - Derby P. O. Box 724 Newport, VT 05855 334-6744 office and 24/7 crisis services www.nkhs.org

The Orleans and Essex Counties Child Advocacy Center

Serving Orleans and Northern Essex Counties 42 Central Street Newport, VT 05855 334-6002

Caledonia State Attorney Office

Serving Caledonia County 211 Eastern Avenue Suite 102 St. Johnsbury, VT 05819 748-6657, Fax: 802-748-6659

Essex County Victim Advocate

Essex County State Attorney PO Box 226 Orleans, VT 05860 802-754-2880 Fax:-754-2881

Family Education and Support

4-H/Youth Development

(802) 334-7325 ex. 481 Melinda Birch www.uvm.edu/extension/youth/

Help Me Grow VT

Dial 2-1-1 ext 6 Text HMGVT to 898211 www.helpmegrowvt.org

Northeast Kingdom Human Services, Inc

181 Crawford Road - Derby P. O. Box 724 Newport, VT 05855 334-6744 office and 24/7 crisis services www.nkhs.org

NEKCA

253 Gale Street Canaan, VT 05903 266-7134

Circle of Parents Support Groups

1-800-CHILDREN (1-800-244-5373) www.pcavt.org

Children's Integrated Services

55 Seymour Lane, Suite 27 Newport, VT 05855 334-5335, Fax: 802-334-5488

La Leche League

Arcelie Reyes 917-428-9559 facebook.com/LaLecheLeagueNEK

Northeast Kingdom Youth Services

24 Bagley Street St. Johnsbury, VT 05819 802-748-8732 Nekys.org

NEKCA Many Programs

70 Main ST P.O. Box 346 Newport, VT 05855 802-334-7316

Financial Assistance/ Housing/Food

Vermont 2-1-1

Covid19 Information
United Ways of Vermont
Dial 2-1-1 or 1-866-652-4636
www.vermont211.org

Green Mountain Bible Church Food Shelf

567 Rt. 105 West Island Pond, VT 05846 802-723-6184 Church #: 723-6143

NEKCA Canaan

253 Gale Street Canaan, VT 05903 802-266-7134

NEKCA Island Pond

49 Miller Street Island Pond, VT 05846 802-723-5276

Island Pond Food Shelf

21 Middle Street First Congregational Church Island Pond, VT 05846 802-723-5037

Sid's Pantry

173 School Street Concord, VT 05824 802-695-2512

Indian Stream Health Center

141 Corliss Lane Colebrook, NH 03576 603-237-8336 Fax: 603-237-4467 www.indianstream.org

Tri County Community Action

Fuel & Electric Aid 53 Park Street Colebrook, NH 03576 603-752-3248

UVM Extension

338 Highland Avenue, Suite 3 Newport, VT 05855 802-334-7325

Health

Northeast Kingdom Human Services, Inc

181 Crawford Road - Derby P. O. Box 724 Newport, VT 05855 334-6744 office and 24/7 crisis services www.nkhs.org

Orleans/Essex VNA and Hospice

46 Lakemont Road Newport, VT 05855 334-5213 www.oevna.org

Northern Human Services

(the Mental Health Center) 55 Colby St. Colebrook, NH 03576 603-237-4955 Fax: 603-237-4882

Weeks Medical Center Home Health

278 Main Street Lancaster, NH 03584 603-788-5020

Upper Connecticut Valley Hospital

181 Corliss Lane Colebrook, NH 03576 603-237-4971

Vermont Department of Health

100 Main St, #220 Newport, VT 05855 334-6707 Toll Free: 1-800-952-2945

Franklin/Grand Isle Counties

Childcare/Early Childhood Education

Champlain Valley Head Start Field Office

39 Barlow Street St. Albans, VT 05478 524-5876 or 524-8548 Fax: 802-524-8574 www.champlainvalleyheadstart.

org

Champlain Islands Parent/ Child Center

114 South Street South Hero, VT 05486 372-4704 OR 372-5042 Fax: 802-372-8622 www.cipcc.org

Children's Integrated Services (CIS) The Family Center of Northwestern Vermont

130 Fisher Pond Road St Albans, VT 05478 524-6554 Fax: 802-524-1126 www.ncssinc.org

Childcare Resource & Referral/Childcare Financial Assistance The Family Center of

The Family Center of Northwestern Vermont 130 Fisher Pond Road

St. Albans, VT 05478 524-6554 Fax: 524-3894 www.ncssinc.org

Missisquoi Valley School District/Franklin County Early Childhood Programs

100 Robin Hood Drive, Suite 2 Swanton, VT 05488 868-4967 Fax: 868-4265 www.mvsdschools.org

Franklin Northeast Supervisory Union Early Childhood Programs (FNESU)

(includes towns of Bakersfield, Berkshire, Enosburg, Montgomery, and Richford) 80 Main Street Richford, VT 05476 802-848-7661 Fax: 848-3531 www.fnesu.net

Franklin West Supervisory Union (FWSU)

(includes Georgia Early Childhood Program, BFA-Fairfax Preschool, and Fletcher Elementary Preschool) 4497 Highbridge Road Fairfax, VT 05454 802-370-3113 Fax: 802-370-3115 www.fwsu.org

Grand Isle Early Childhood Program

Essential Early Education and
Early Education Initiative Programs,
Screening, Evaluation, Referral and
Educational Programs
224 US RT 2
Grand Isle VT, 05458
372-6913
http://www.grandisleschool.org/

Maternal and Child Health —Vermont Department of Health

Office of Local Health 27 Federal St., Suite 201 Saint Albans, VT 05478 Phone: 802-524-7970 or 802-527-5576

VT Military, Family, Community Network Family Assistance Center www.humanservices.vt.gov

Family Abuse

Voices Against Violence/ Laurie's House

PO Box 72 St. Albans, VT 05478 24 hour crisis hotline: 802-524-6575 www.voicesagainstviolence.org voices @cvoeo.org

Special Investigation Units VT State Police

45 State Drive Waterbury VT 05671 244-8781 www.vsp.vermont.gov Also: 140 Fisher Pond Rd St Albans, VT 05478 524-5993 Fax: 802-527-1150

Vermont Department for Children and Families (St. Albans)

Family Services
27 Federal St., Suite 300
St. Albans, VT 05478
802-527-7741
Fax: (802)-527-5404
Statewide Child Protection Line:
1-800-649-5285
www.dcf.vermont.gov/fsd

Family Education and Support

4-H Development

(802) 524-6501 Martha Manning Franklin & Grand Isle, www.uvm.edu/extension/youth/

Help Me Grow VT Dial 2-1-1 ext 6 Text to 898211 www.helpmegrowvt.org

Champlain Adaptive Mounted Program (CHAMP) 57 East Shore Road South Hero, VT 05486 372-4087 or Info@vtchamp.org www.vtchamp.org

Children with Special Health Needs (CSHN)

PO Box 70 108 Cherry Street Burlington, VT 863-7338

Circle of Parents Support Groups

(inc. Kinship/Adoptive, Recovery, and All Parent/Caregiver Support Groups) Groups located across Franklin and Grand Isle Counties 1-802-498-0607 or 1-800-CHILDREN (1-800-244-5373) www.pcavt.org

Eleanor M. Luse Center for Communication: Speech, Language, and Hearing

UVM Pomeroy Hall
489 Main St.
Burlington, VT 05405
656-3861
Fax: 802-656-2528
luse.center@uvm.edu
www.uvm.edu/~cnhs/luse_center

Franklin County Caring Communities

27 Church Street, Suite 2 St. Albans, VT 05478 802-527-5049

Family Center of Northwestern Vermont/ Northwestern Counseling and Support Services (NCSS)

6286, 107 Fisher Pond Road St. Albans VT 05478 (802)-524-6554 www.ncssinc.org

Foster Grandparent Program, Franklin/Grand Isle

(through Franklin/Grand Isle United Way)
PO Box 387
412 Farrell St Suite 200
South Burlington VT, 05403
861-7822
https://www.unitedwaynwvt.
org/volunteer/foster-grandpar-ent-program/

Franklin/Grand Isle Counties

continued

Franklin County Home Health Agency/

3 Home Health Circle, Suite 1 St. Albans, VT 05478 Office: 802-527-7531 Fax: 802-527-7533 Toll Free: 1-800-888-4651

www.fchha.org

La Leche League

www.lllmarivt.org

Learning Together

(program for pregnant and parenting youth 13-22) Individualized Case Management Services www.ncssinc.org

NFI-Vermont

12 Fairfield Hill Road St Albans, VT 05478 (802)-524-1700

Nurturing Parenting Programs

Groups located across Franklin and Grand Isle Counties 1-802-498-0607 or 1-800-CHILDREN (1-800-244-5373) www.pcavt.org

Franklin Grand Isle Restorative Justice Center

120 North Main Street St Albans, VT 05478 (802)-524-7006

Vermont Family Network

600 Blair Park Rd, Suite 240, Williston VT 05495 876-6291 1-800-800-4005 www.vermontfamilynetwork.org

UVM Extension/ExpandedFood and Nutrition

Education Programming (EFNEP) 109 Carrigan Drive, UVM, Burlington, VT 05405-0086 (802)-656-2311 Fax: 802-656-8642 Toll Free: 1-800-639-2130 efnep@uvm.edu

www.edu/extension/efnep

Vermont Adult Learning

5 Lemnah Drive

St. Albans, VT 05478 524-9233 Fax: 524-9702 www.vtadultlearning.org fgiinfo@vtadultlearning.org

The UVM Health Network, Home, Health and Hospice

1110 Prim Road Colchester, VT 802-658-1900 www.uvmhomehealth.org

Financial Assistance/ Housing/Food

Vermont 2-1-1

Covid19 Information United Ways of Vermont Dial 2-1-1 or 1-866-652-4636 www.vermont211.org

Champlain Housing Trust

13 Lake Street St Albans 05478 (802)-527-2361 Fax: 527-2373 www.getahome.org

Commodity Supplemental Food Program Vermont Foodbank

33 Parker Road Barre, VT 05641 1-800-585-2265 https://www.vtfoodbank.org/ share-food/csfp

Franklin-Grand Isle Community Action (CVOEO)

5 Lemnah Drive Suite 5 St. Albans, VT 05478 (802)-527-7392 www.cvoeo.org

Enosburg Food Shelf

Enosburg Falls, VT 05450 (802)-933-4193

Fairfield Community Center Association

124 School Street East Fairfield, VT 05448 802-827-3130

Montgomery UMC Food Pantry

60 Fuller Bridge Road United Methodist Church Montgomery, VT 05470 802-326-4651

North West Family Foods/ CVOEO

5 Lemnah Drive St. Albans, VT 05478 802-527-7392 info@NorthWestFamilyFoods.org

Swanton Community Food Shelf

65 Canada Street Swanton, VT 05488 802-868-7185

Champlain Islands Food Shelf

12 Hyde Road Grand Isle, VT 05458 802-318-4704 www.champlainislandsfoodshelf. org

Hunger Free VT

38 Eastwood Drive, Ste 100 South Burlington, VT 05403 802-865-0255 www.hungerfreevt.org

Samaritan House/ Tim's House

20 Kingman Street St Albans, VT 05478 802-527-0847 Fax: 802-527-7906 www.samaritanhouseinc.com

Vermont Department For Children and Families, Economic Services Division (ReachUP, 3SquaresVT, etc)

District Office 27 Federal Street St Albans, VT 05478 1-800-479-6151 http://dcf.vermont.gov/

Women, Infants, and Children (WIC)

Supplemental Food Program of Vermont Department of Health 27 Federal Street, Suite 201 St. Albans, VT 05478 524-7970 www.healthvermont.org www.healthvt.gov/local-healthoffices/st-albans/wic-services

Health

Aspire Together

56 Colchester Ave Burlington VT, 05401 527-2005 www.aspire-together.org

Children with Special Health Needs

Vermont Department of Health 108 Cherry Street, PO Box 70 Burlington, VT 05402 800-660-4427 or 802-863-7338 vdhco@state.vt.us

Champlain Islands Health Center

52 Community Lane South Hero, VT 05486 (802) 372-4687 www.chcb.org/locations/champlain-islands/

Dr. Dynasaur

(low-cost or free health coverage for children, teenagers under age 19 and pregnant women) www.greenmountaincare.org/ vermont-health-insurance-plans/ dr-dynasaur

Franklin County Home Health Agency

3 Home Health Circle St. Albans, VT 05478 (802)-527-7531 www.fchha.org

Franklin/Grand Isle Counties

continued

You First

(VT Dept. of Health)
St. Albans, VT 05478
1-800-508-2222
Fax: (802)-657-4208
www.healthvermont.gov/wellness/you-first/

Northern Tier Center for Health (NOTCH)

64 Industrial Park Alburg, VT 05440 Alburg Health Center 796-4414 Fax: 796-3086 www.notchyt.org for all locations

(NOTCH) Richford Health Center 44 Main Street, Ste 200 Richford, VT 05476 802-255-5560

(NOTCH) St Albans Health Center 3 Crest Road St Albans, VT 05478 (802)-524-4554 Fax: 527-6792

(NOTCH) Swanton Health Center 26 Canada Street Swanton, VT 05488 (802)-868-2454 Fax: 868-2461

(NOTCH) Enosburg Health Center PO Box 428 382 Main Street Enosburg Falls, VT 05450 (802)-933-5831 Fax: 933-2362

Vermont Cares (HIV/AIDS)

PO Box 5248 187 St. Paul Street #2 Burlington, VT 05401 863-2437 Toll Free: 1-800-649-2437 www.vtcares.org

Vermont Department of Health/Breastfeeding Support and Peer Counselors HIV & AIDS Testing/ Immunizations

27 Federal Street St. Albans, VT 05478-2248 524-7970 www.healthvermont.org

Mental Health

Centerpoint Adolescent Treatment Services

1025 Airport Drive South Burlington, VT 05403 94 West Canal Street Winooski, VT 05404 (802)-488-7711 www.centerpointservices.org information@centerpointservices.org

Children's Integrated Services (CIS) at The Family Center of Northwestern VT

130 Fisher Pond Road St. Albans VT 05478 (802)-524-6554 Fax: 802-524-1126 www.dcf.vermont.gov

Northwestern Counseling & Support Services (NCSS)

107 and 130 Fisher Pond Road St. Albans, VT 05478 802-524-6554 Fax: 802-527-7801 24-Hour Crisis/ Emergency Service: 1-800-834-7793 or 802-524-6554 www.ncssinc.org

Substance Abuse

Al-Anon Alateen/ Adult Children

St. Albans, VT 05478 1-866-972-5266 www.vermontalanonalateen.org

Alcoholics Anonymous

182 Lake Street St. Albans, VT 05478 AA Hotline 24/7: 802-741-7100 www.aavt.org

Chittenden Clinic

(Division of Howard Center) 75 San Reno Dr. South Burlington, VT 05403 802-488-6450 www.howardcenter.org

Howard Center

(A division of The Howard Center for Human Services & CRASH Program) 172 Fairfield Street St. Albans, VT 05478 488-6265 www.howardcenter.org

Turning Point of Franklin County

182 Lake Street St Albans, VT 05478 (802)-782-8454 www.turningpointfranklincounty. org

Alcohol and Drug Abuse Programs Prevention Consultant

27 Federal Street St. Albans, VT 05478 (802)-524-7918

Franklin County Caring Communities

27 Church Street Suite 2 St. Albans, VT 05478 802-527-5049 info@fcccp.org www.fcccp.org

Transportation

C.I.D.E.R.

12 Carter Lane, South Hero, VT 05486 Mailing: C.I.D.E.R. PO Box 13 South Hero, VT 05486 (802)-372-6425 Fax: 802-372-6747 cidervt@sover.net www.cidervt.org

GMTA (Green Mountain Transit Agency)

375 Lake Road, Suite 3B St. Albans, VT 05478 802-527-2181 www.ridegmt.com

Lamoille County

Childcare/Early Childhood Education

Child Care Referral/Subsidy Lamoille Family Center

480 Cadys Falls Road Morrisville, Vermont 05661 Phone: 802-888-5229 Fax: 802-888-5392 info@lamoillefamilycenter.org www.lamoillefamilycenter.org

Vermont Department of Health -WIC

63 Professional Drive, Suite 1 Morrisville VT 05661 802 888-7447 ex. 2 Fax:802 888-2576 Toll free: 1-888-253-8798 www.healthvermont.gov/wic

Lamoille South Unified Union

46 Copley Avenue Morrisville VT 05661 Phone: 802-888-4541 Fax: 802-888-6710 www.lamoillesouthsu.org

Capstone Community Action - Lamoille Head Start

250 Industrial Park Drive Morrisville VT 05661 Phone: 802-888-7993

Child/Family Abuse

Building Bright Futures

600 Blair Park, Suite 160 Williston, Vermont 05495 802-876-5010 sames@buildingbrightfutures.org www.buildingbrightfutures.org

Clarina Howard Nichols Center

Drop in community center at 120 Northgate Plaza, Suite 3

PO Box 517 Morrisville, VT 05661 Business: (802) 888-2584 Hotline: (802) 888-5256 Fax: (802) 888-2570 info@clarina.org www.clarina.org

Vermont Department for Children and Families

District Office 63 Professional Drive, Suite 4 Morrisville, VT 05661 Phone: 1-800-479-6151

Vermont Child ProtectionReport suspected child abuse or

neglect (24 hours a day, 7 days a week) 1 800 649-5285

Family Education And Support

4-H/Youth Development

(802) 888-4972 Anthony Willey www.uvm.edu/extension/youth/

Central Vermont Adult Basic Education

52 Portland St., 2nd Floor Rm 8 PO Box 478, Morrisville VT 05661 802-888-5531 www.cvabe.org

Children's Integrated Services, CIS

480 Cadys Falls Road Morrisville, VT 05661 (802) 888-5229 www.lamoillefamilycenter.org

La Leche League

Arcelie Reyes 917-428-9559 Nursing Beyond a Year and Monthly meet ups in Montpelier facebook.com/LLLofMontpelier

Laraway Youth and Family Services

275 Route 15 West P.O. Box 621 Johnson, VT 05656 802-635-2805 Fax: 635-7273

Lamoille Family Center

480 Cadys Falls Road Morrisville, Vermont 05661 Phone: 802-888-5229 Fax: 802-888-5392 info@lamoillefamilycenter.org www.lamoillefamilycenter.org

Lamoille South Unified Union

46 Copley Avenue Morrisville VT 05661 Phone: 802-888-4541 www.lamoillesouthsu.org

Nurturing Parenting Programs

1 802 498-0611 or 1 800-CHILDREN (1- 800-244-5373) www.pcavt.org pcavt@pcavt.org

Circle of Parents

Support Groups 1-800-CHILDREN (1-800-244-5373) www.pcavt.org

UVM Extension

29 Sunset Drive Suite 2 Morrisville, VT 05661-8313 Phone: 802-888-4972 Fax: 802-888-2432

Lamoille North Supervisory Union & School District

96 Cricket Hill Road Hyde Park VT, 05655 802-888-3142 www.lnsu.org

Financial Assistance/ Housing/Food

Vermont 2-1-1

Covid19 Information United Ways of Vermont Dial 2-1-1 or 1-866-652-4636 www.vermont211.org

Cambridge Community Food Shelf

Monday: 6-7 Tuesday: 1-4 16 Church Street Jeffersonville, VT 05646 802-644-8911

Johnson Food Shelf

Tuesday & Friday: 9-12 Wednesday: 4-6 661 Railroad Street Johnson, VT 05656-0364 802-635-9003

Lamoille Community Food Share

Monday-Friday: 9-11:30 Saturday: 9:30-11 197 Harrell Street Morrisville, VT 05661 802-888-6550

Capstone Community Action

250 Industrial Park Drive Morrisville, VT 05661 802 888-7993

Toll-free: 1-800-639-8710

Lamoille Housing Partnership

PO Box 637 49 Brigham Street Morrisville, VT 05661 802 888-5714 www.lamoillehousing.org/contact-1 www.lamoillehousing.org

Vermont Department for Children and Families

District Office 63 Professional Drive, Suite 4 Morrisville, VT 05661 Phone: 1-800-479-6151

Health

Lamoille Home Health and Hospice

54 Farr Avenue Morrisville, VT 05661 802 888-4651 www.lhha.org

Planned Parenthood of Northern New England

1-866-476-1321 http://www.plannedparenthood. org/planned-parenthood-northern-new-england

Vermont CARES (HIV/AIDS)

187 St. Paul Street Burlington, VT 05401 1-800-649-2437 www.vtcares.org

Lamoille County

Vermont Dept. of Health

Phone: 888-253-8798 or 802-888-7447 TTY Users: Dial 7-1-1 63 Professional Drive, Suite 1 Morrisville, VT 05661 healthvermont.gov/local/district/

Morrisville.aspx

Mental Health

Behavioral Health and Wellness Center

802-888-8320 Fax: 802-888-8136 65 Northgate Plaza, Suite 11 Morrisville VT 05661 www.chslv.org/behavioral.html

Lamoille County Mental Health Services

72 Harrel Street Morrisville, VT 05661 802-888-5026 Fax: 802-888-6393 Email: info@lamoille.org www.lamoille.org

Substance Abuse

Al-Anon & Alateen

In VT: 866-97-AL-ANON 866-972-5266 or 802-860-8388 www.vermontalanonalateen.org

Alcoholics Anonymous

1-800-839-1686 http://alcoholicsanonymous.com

Alcohol and Drug Abuse Programs

802-651-1550 AHS.VDHADAP@state.vt.us

North Central Vermont Recovery Center

275 Brooklyn Street Morrisville, Vermont 05661 802 851-8120 www.ncvrc.com

Orange County

Childcare/Early Childhood Education

Blue Mt. Union School

2420 Route 302 Wells River, VT 05081 757-2711 www.bmuschool.org

Capstone Community Action Head Start

Phone: 1-800-639-1053 or 479-1053 www.capstonevt.org/head-start

Capstone Community Action/Head start Orange County East

22 Whistle Stop Way Bradford, VT 05033 222-5419

Toll Free: 1-800-639-1053

Orange East Supervisory Union

530 Waits River Rd Bradford, VT 05033 222-5216

Fax: 802-222-4451 www.oesu.org

Orange Southwest School District

24 Central Street Randolph, VT 05060 728-5052 Special Ed: 728-9844 www.orangesouthwest.org

Orange County Child Advocacy Center Special Investigations Unit

Director: Wendy Loomis PO Box 254 354 VT Route 110 Chelsea, VT 05038 685-4712

Child/Family Abuse

Safeline PO Box 368

Chelsea, VT 05038 685-7900 Fax: 802-685-7900 Toll Free: 1-800-639-7233 safelineinfo@safelinevt.org www.safelinevt.org

WISE - Upper Valley

38 Bank Street Lebanon, NH 03766 603-448-5922 Hotline: 1-866-348-9473 www.WISEuv.org

Vermont Department for Children and Families Child Protection

District Office Director: Kathy Hemingway 118 Prospect St. STE. 400 White River Jct., VT 05001 295-8840 www.dcf.vermont.gov

State Attorney

PO Box 116 30 Upper Village Road Chelsea, VT 05038 Victim's Advocate: 685-3036

Family Education And Support

4H/Youth Development

(802) 476-2003 Molly McFaun www.uvm.edu/extension/youth/

Central Vermont Adult Basic Education

Randolph Learning Center Teacher/Community Coordinator Peter Flaherty: Pflaherty@cvabe. org PO Box 84 10 South Main Street Randolph, VT 05060 728-4492 www.cvabe.org

Help Me Grow VT

Dial 2-1-1 Text HMGVT to 898211 www.helpmegrowvt.org

Bradford Learning Center

Teacher / Community
Coordinator
Peter Flaherty: Pflaherty@cvabe.
org
PO Box 917
24 Barton Street Suite 1
Bradford, VT 05033
222-3282
www.cvabe.org

The Mentoring Project of the Upper Valley

P.O. Box 237 4251 Waits River Road Bradford, VT 05033 802-439-3562

Children's Integrated Services (CIS), Orange County Parent Child Center

693 VT Route 110 Tunbridge, VT 05077 802-685-2264 Fax: 802-685-2278 www.orangecountypcc.org

La Leche League Referral Line

lllmarivt.org

Orange County

Outright Vermont

PO Box 5235 Burlington, VT 05402 241 North Winooksi Avenue Burlington, VT 05401 865-9677 info@outrightvt.org www.outrightvt.org

Circle of Parents Support Groups

1-800-CHILDREN (1-800-244-5373)

Financial Assistance/ Housing/Food

Vermont 2-1-1

Covid19 Information
United Ways of Vermont
Dial 2-1-1 or 1-866-652-4636
www.vermont211.org

Bradford Town Office

172 North Main Street Bradford, VT 05033 802-222-4727

Randolph Area Food Shelf

12 Prince Street, Unit 3 Randolph, VT 05060 802-431-0144

Thetford Food Shelf

3910 VT Route 113 Thetford Center, VT 05075-0126 802-785-2922 Director: Mary Allen 612-719-8618 www.thetfordvt.gov/community/ thetford-food-shelf

United Church of Chelsea

13 North Common Road Chelsea, VT 05038-0098 802-685-4874 unitedchurchofchelsea@myfairpoint.net

Capstone Community Action Orange County East

PO Box 284 12 Prince Street, Suite A Randolph, VT 05060 728-9506 Statewide: 1-800-846-9506 www.capstonevt.org

Vermont Department for Children and Families

Family Services Division
District Office (Hartford)
118 Prospect St, Suite 400
White River Jct., VT 05001-2095
295-8840

Hotline: 1-800-649-5285

Orange County Parent/Child Center

693 VT Route 110 Tunbridge, VT 05077 802-685-2264 www.orangecountypcc.org

Health

Gifford Pediatrics & Adolescent Medicine

44 South Main St. Randolph, VT 05060 802-728-2420 Giffordhealthcare.org

HIV/HCV Resource Center

2 Blacksmith Street Lebanon, NH 03766 603-448-8887 Toll Free: 1-800-816-2220 Fax: 1-603-448-8885 www.h2rc.org

Planned Parenthood of Northern New England

See Washington County Listing

Vermont Dept. of Health

118 Prospect St Suite 300 White River Jct., VT 05001 802-295-8820 1-888-253-8799 www.healthvermont.gov

Visiting Nurse Association of VT/NH

88 Prospect Street
White River Jct, VT 05001
603-298-0465 (fax)
Phone: 888-300-8853
vnh@vnhcare.org
www.vnhcare.org

Mental Health

Brookhaven Treatment and Learning Center

331 VT RTE 110 PO Box 127 Chelsea, VT 05038 Phone: 802- 685-4458 Fax: 802-685-3094 www.brookhaventlc.org

Clara Martin Center – Randolph

PO Box G

Main Office: 11 North Main Street Randolph, VT 05060 802-728-4466 Emergency:1-800-639-6360 www.claramartin.org

Clara Martin Center -Bradford

1483 Lower Plain PO Box 278 Bradford, VT 05033 Phone: (802) 222-4477

Gifford Psychiatry & Counseling

44 South Main St. Randolph, VT 05060 802-728-2445 Giffordhealthcare.org

Substance Abuse

Al-Anon Ala teen/ Adult Children

866-972-5266 in fo@vermontal anonal ateen.org www.vermontal anonal ateen.org

Orange East Senior Center

Open Mon-Fri from 8-2 (lunch) 176 Waits River Rd. (behind Bradford Vets) Bradford, VT 05033 802-222-4782

Bugbee Senior Center

Open Mon-Fri 8-4 with Meal at noon 262 No Main St White River Jct, VT 05001 802-295-9068

Alcoholics Anonymous

PO Box 1104 Montpelier, VT 05602 802-229-5100 24 hour helpline for White River Junction & Upper Valley: 802-295-7611 www.aavt.org

Upper Valley Turning Point/ Second Wind Foundation

200 Olcott Dr White River Junction, VT 05001 802-295-5206 Uppervalleyturningpoint.org

Valley Vista

23 Upper Plain Bradford, VT 05033 802-222-5201 hello@vvista.net www.vvista.net

Orleans County

Childcare/Early Childhood Education

Albany Early Childhood Collaborative Program

351 Main Street Albany, VT 05820 Albany Site: 802-755-6811 NEKCA Barton: 802-525-6291 North Troy Site: 802-988-2262

Department for Children & Families

Family Services 100 Main Street, Suite 220 Newport, VT 05855 802-334-6723 www.dcf.vermont.gov/fsd

Child Care Resource & Referral Northeast Kingdom

Community Action Parent Child Center North 70 Main St Newport, VT 05855 802-334-4072 www.nekcavt.org

Children's Integrated Services (CIS) NE Kingdom Learning Services

55 Seymour Lane Newport, VT 05855 802-334-5335 802-334-6532 www.neklsvt.org

Orleans Southwest Supervisory Union

P.O. Box 338 157 Daniels Road Hardwick, VT 05843 802-472-6531 Fax: 472-6250 www.ossu.org

Child/Family Abuse

Vermont Department for Children and Families, Family Services

District Office 100 Main Street, Suite 230 Newport, VT 05855 802-334-6723 www.dcf.vermont.gov

Essex County Victim Advocate

State Attorney's Office 38 Water Street PO Box 226 Orleans, VT 05860 802-754-2880 Fax: 802-754-2881

Northeast Kingdom Human Services, Inc

181 Crawford Road - Derby P. O. Box 724 Newport, VT 05855 334-6744 office and 24/7 crisis services www.nkhs.org

Orleans County Victim Advocate

State's Attorney's Office 217 Main Street, Suite 2 Newport, VT 05855 802-334-2037 Fax: 802-334-3319

Umbrella North

95 East Main Street, Suite 1 Newport, VT 05855 802-334-0148 or Hotline: 1-800-224-7837 (fax and hotline the same)

Family Education And Support

4-H/Youth Development

(802) 334-7325 Melinda Birch www.uvm.edu/extension/youth/

Northeast Kingdom Human Services, Inc

181 Crawford Road - Derby P. O. Box 724 Newport, VT 05855 334-6744 office and 24/7 crisis services www.nkhs.org

Orleans County Child Advocacy Center

Serving Orleans & Northern Essex Counties 42 Central Street Newport VT 05855 802-334-6002 www.occacvt.org

Laraway Youth and Family Services

P.O. Box 621 275 Route 15 West Johnson, VT 05656 802-635-2805 Fax: 802-635-2805 Laraway.org

Children's Integrated Services

55 Seymour Lane, Suite 27 Newport, VT 05855 802-334-5335 www.neklsvt.org Fax: 802-334-5488

La Leche League

Jen 802-334-6002 https://www.lllmarivt.org/findagroup

NE Kingdom Community Action Youth Services

PO Box 346 70 Main Street Newport, VT 05855 802-334-7316 www.nekcavt.org

Circle of Parents Support Groups

1-800-CHILDREN (1-800-244-5373)

Nurturing Parenting Programs

802-498-0611 1 800-CHILDREN (1 800 244-5373) www.pcavt.org pcavt@pcavt.org

Vermont 2-1-1 United Ways of Vermont

Dial 2-1-1 or 1-866-652-4636 www.vermont211.org

Financial Assistance/ Housing/Food

Vermont 2-1-1

Covid19 Information
United Ways of Vermont
Dial 2-1-1 or 1-866-652-4636
www.vermont211.org

Help Me Grow VT

Dial 2-1-1 ext 6 Text HMGVT to 898211 www.helpmegrowvt.org

Northeast Kingdom Community Action, Inc.

PO Box 346 70 Main Street Newport, VT 05855 Toll Free: 1-800-639-4065 www.nekcavt.org

Jay Food Shelf

1036 Route 242 Town Clerk's Office Jay, VT 05859 Kim Arel- Coordinator: 802-848-3313

St. Mark's Episcopal Church

44 2nd Street Newport, VT 05855 802-334-7365

United Church of Newport

63 3rd Street Newport, VT 05855 802-334-6033

Orleans County

Vermont Department for Children and Families, Economic Services Division

100 Main Street Newport, VT 05855 Toll Free: 1-800-479-6151

Parent Child Center North Thrift Stores

55 Seymour Lane Newport, VT 05855 802-673-3447 Fax: 802-334-5249

Health

Orleans/Essex VNA and Hospice

46 Lakemont Road Newport, VT 05855 802-334-5213 www.oevna.org

Planned Parenthood of Northern New England at Newport Health Center

Health Services
79 Coventry St.
PO Box 932
Newport, VT 05855
802-334-5822
Fax: 802-334-5312
www.plannedparenthood.org

Vermont Cares (HIV/AIDS)

1091 Hospital Drive, Suite 1 St. Johnsbury, VT 05819 802-748-9061 www.vtcares.org

Vermont Department of Health

100 Main Street, Suite 220 Newport, VT 05855 802-334-6707 Toll Free: 1-800-952-2945 www.healthvermont.gov

Mental Health

Northeast Kingdom Human Services, Inc

181 Crawford Road - Derby P. O. Box 724 Newport, VT 05855 334-6744 office and 24/7 crisis services www.nkhs.org

Substance Abuse

Newport Adolescent and Adult Programs Substance Abuse Counseling

181 Crawford Road, Derby PO Box 724 Newport, Vt. 05855 802-334-5246 www.nkhs.org

Northeast Kingdom Human Services, Inc

181 Crawford Road - Derby P. O. Box 724 Newport, VT 05855 334-6744 office and 24/7 crisis services www.nkhs.org

Rutland County

Childcare/Early Childhood Education

Boys & Girls Club of Rutland County

PO Box 636 71-75 Merchants Row Rutland, VT 05701 747-4944 www.rutlandbgclub.org

Children's Integrated Services CIS

78 South Main Street Rutland, VT 05701 802-770-1621

Kids on the Move

A Pediatric Rehabilitation Program
7 Albert Cree Drive
Rutland, VT 05701
775-0568
www.vermontvisitingnurses.org

Rutland Head Start

PO Box 222 78 Meadow Street Rutland, VT 05702 775-8225 www.rchsccn.org

Rutland City Supervisory District

6 Church Street Rutland, VT 05701 773-1900

Rutland Central Supervisory Union

16 Evelyn Street Rutland, VT 05701 775-4342 www.rcsu.org

Rutland Southwest Supervisory Union

96 School Cir. Poultney, VT 05764 287-5286 www.rswsu.org

Rutland Northeast Supervisory Union

3649 Court Drive Brandon VT 05733 802-786-3998 247-5757 www.rnesu.org

Mill River Unified School District

2321 Middle Rd Suite 1 North Clarendon, VT 05759 775-3264 Fax: 775-8063

Two Rivers Supervisory Union

609 VT Route 103 South Ludlow, VT 05149 875-3365 Fax: 802-875-3313 su.trsu.org

Bennington Rutland Supervisory Union

6378 VT Route 7A Sunderland, VT 05250 362-2452 www.brsu.org

Benson EEE Program

32 School Street Benson, VT 05731 537-2491 aroy@arsu.org

Fair Haven Grade School Bright Beginnings

103 North Main Street Fair Haven, VT 05743 265-3883

Vermont Achievement Center at Castleton

263 Elementary School Road Castleton, VT 05735 468-5624

West Rutland EEE Program

713 Main Street West Rutland, VT 05701 438-2288

Vermont Achievement Center

Child Care Resource & Referral Services 88 Park Street Rutland, VT 05701 775-2395 www.vacvt.org

Child/Family Abuse

Child First Advocacy Center

80 West St Suite 203, Box 6822 Rutland, VT 05702 747-0200 Fax:802-747-7060 www.childfirstadvocacycenter.org

New Story Center

PO Box 313 Rutland, VT 05702 775-6788 Hot Line: 775-3232 Sexual Abuse: 1-800-489-7273 Dom. Violence: 1-800-228-7395

Victim Advocate

www.rcwn.org

400 Asa Bloomer Building 88 Merchant's Row Rutland, VT 05701-9401 786-2531

Vermont Department for Children and Families

District Office: 88 Merchants Row 220 Asa Bloomer Building, Rutland, VT 05701-9409 786-5817 www.dcf.vermont.gov

Family Education And Support

4-H/Youth Development

(802) 773-3349 Tracey Stbbins www.uvm.edu/extension/youth/

Help Me Grow VT

Dial 2-1-1 ext 6 Text HMGVT to 898211 www.helpmegrowvt.org

Parent Child Center Children Integrated Services Rutland County

61 Pleasant Street Rutland VT 05701 802-775-9711 rcpcc.org

Boys and Girls Club of Rutland County

71-77 Merchants Row Rutland VT 05707 802-747-4944

Castleton University

Stafford Academic Center 251 South Street Castleton, VT 05735 802-468-1220

Friends in Adoption

PO Box 238
212 Main St.
Poultney, VT 05764
1-800-ADOPT (1-800-982-3678)
fia@friendsinadoption.org
www.friendsinadoption.org

Circle of Parents Support Groups

1-800-CHILDREN (1-800-244-5373) www.pcavt.org

La Leche League Referral Line

Illmarivt.org, 802-879-3000 Free monthly meet-up in Woodstock, facebook.com/ LebanonNH2 ariel@woodstocklactation.com phone 281-731-7313

Ludlow Teen Center

106 Main Street#3 Ludlow, VT 05149 802-228-2400

The Mentor Connector

P O Box 1617 110 Merchants Row Rutland, VT 05701 802-775-3434 hello@mentorconnector.com

Rutland County

UVM Extension

Howe Center Business Park 271 North Main St Suite 110 Rutland, VT 05701-2424 802-773-3349

Fax: 1-800-281-6997

Vermont Adult Learning 16 Evelyn Street, Suite 101 Rutland, VT 05701 775-0617 Fax: 802-773-0323 Email rutlandlearning@ vtadultlearning.org

Financial Assistance/ **Housing/Food**

Vermont 2-1-1

Covid19 Information United Ways of Vermont Dial 2-1-1 or 1-866-652-4636 www.vermont211.org

BROC - Community Action in Southwestern Vermont **Food Shelf**

45 Union St. Rutland, VT 05701 775-0878 www.broc.org

Fair Haven Concerned Inc.

49 Main Street Fair Haven, VT 05743 802-265-3666

Hubbarton-Castleton Food

1851Monument Hill Road Hubbarton, VT 05735 802-691-0405

Our Neighbors Table

133 Rt. 30 Wells, VT 05774 802-645-0934

Pittsford Food Shelf

44181 US Rt. 7 Pittsford, VT 05763 802-483-2967

Poultney Food Shelf

66 Beaman Street, The Stone Bridge Poultney, VT 05764 802-287-9558

Salvation Army

1 Field Ave., Bldg. 12 A&B Rutland, VT 05701 802-775-5150

Rutland Housing Authority

5 Tremont Street Rutland, VT 05701 775-2926; ext. 10 Fax: 802-747-6180 Email: rhavt@sover.net info@.rhavt.org

Rutland City Rescue Mission

PO Box 80 31 Park Street Rutland, VT 05701 775-5661

Vermont Department for Children and Families, **Economic Services Division**

320 Asa Bloomer State Office Bldg. 88 Merchants Row Rutland, VT 05701 802-786-5817 Toll Free: 1-800-479-6151 www.dcf.vermont.gov

Health

Planned Parenthood of Northern New England

11 Burnham Rd Rutland, VT 05701 775-2333 Fax: 802-775-2044

Rutland Area VNA & Hospice

PO Box 787, 7 Albert Cree Dr Rutland, VT 05701 775-0568 www.ravnah.org

Vermont Cares (HIV/AIDS)

PO Box 6033 Rutland, VT 05701 775-5884

Vermont Dept. of Health

300 Asa Bloomer State Office Bldg. 88 Merchants Row Rutland, VT 05701 786-5811

Mental Health

Rutland Mental Health Services

Child, Family & Community Services PO Box 222 Main Office 78 S. Main Street Rutland, VT 05701 775-2381: Main Office Line 773-4225: Children in Crisis 24-Hour Emergency Services 775-1000: Adult Crisis Line Toll free: 877-430-2273 www.rmhsccn.org

Substance Abuse

Turning Point Center of Rutland

141 State St. Rutland, VT 05701 802-773-6010 Turningpointcenterrutland@ yahoo.com

Alcoholics Anonymous

Rutland, VT 775-0402

Evergreen Center Out Patient Services

45 Union St Rutland, VT 05701 747-3588 www.rmhsccn.org

Narcotics Anonymous

Rutland, VT 05701 1-800-429-7690 773-5575

Alcohol and Drug Abuse Programs

Prevention Consultant 300 Asa Bloomer State Office Building 88 Merchants Row Rutland, VT 05701 786-5876

Washington County

Childcare/Early Childhood Education

Capstone Community Action - Central Office

20 Gable Place Barre, VT 05641 802-479-1053

Toll Free: 1-800-639-1053

Children's Early Learning Space

397 Main Street, Suite 5 Waterbury, VT 05676 802-244-5980 tcels@gmail.com

Family Center of Washington County

383 Sherwood Drive Montpelier, VT 05602 802-262-3292 www.fcwcvt.org

Capstone Community Action - Barre Head Start Brook Street School

45 Brook Street Barre, VT 05641 802-476-8474

Capstone Community Action - Washington County Head Start

921 US Rte 302- Berlin, Suite 1 Barre, VT 05641 802-223-4226

Child/Family Abuse

AWARE, Inc

PO Box 307 88 High Street Hardwick, VT 05843 802-472-6463 (24 hr, toll free) Fax: 802-472-3504 aware@vtlink.net awarevt.org

Circle

PO Box 652 Barre, VT 05641 24-Hour Emergency Service: 1-877-543-9498 www.circlevt.org

Our House - Child Sexual Abuse Advocacy & Treatment

38 Summer Street Barre, VT 05641

Phone: 802-476-8825 - not In service emailed them too...

Fax: 802-479-0370

Email: ourhousebarre@gmail.com

Mosaic Vermont

4 Cottage St.
Barre, VT 05641
Office: 802-476-1388
Hotline: 802-479-5577
http://Mosaic-vt.org

Central Vermont ARC

Families and Friends United PO Box 751 Montpelier, VT 05601 223-6149 Centralvermontarc@gmail.com

State's Attorney Victim Advocate

255 North Main Street Barre, VT 05641 Phone: 802-479-4220 Fax: 802-479-4408

Family Education And Support

4-H/ Youth Development

(802) 476-2003 Molly McFaun www.uvm.edu/extension/youth/

Help Me Grow VT

Dial 2-1-1-ext 6 Text HMGVT to 898211 www.helpmegrowvt.org

Buddy Up - Youth Mentoring Program

(3rd-6th grade)
Center for Civic Engagement
Wise Campus Center
158 Harmon Drive
Northfield, VT 05663-2670
485-2644
4achange@norwich.edu

Basement Teen Center

P.O. Box 627 39 Main St Montpelier, VT 05602 802-229-9151ex. 234 http://basementteencenter. org

Cabot Connects Mentoring

P.O. Box 245 25 Common Road Cabot, VT 05667 802-563-2289 Suzie Socks ex. 204

Twinfield Together Mentoring Program

106 Nasmith Brook Road Plainfield, VT 05667 802-426-3213

Central Vermont Adult Basic Education

46 Washington Street, Suite 100
Barre, VT 05641
802-476-4588
www.cvabe.org
or:
100 State Street, Suite 3
Montpelier, VT 05602
802-223-3403
or:
31 North Main Street
Waterbury, VT 05676
244-8765
www.cvabe.org

Family, Infant & Toddler Project Family Center of Washington County

383 Sherwood Drive Montpelier, VT 05602 262-3292 www.fcwcvt.org

Good Beginnings of Central Vermont

174 River Street
Montpelier, VT 05602
802-595-7953
info@goodbeginningscentralvt.
org
www.goodbeginningscentralvt.org

La Leche League Referral Line

lllmarivt.org
Free monthly meet-up in
Montpelier, Nursing Beyond a
Year meet up in Montpelier, facebook.com/LLLofMontpelierVT

Outright Vermont

PO Box 5235, 05402 241 N. Winooski Ave. Burlington, VT 05401 865-9677 info@outrightvt.org www.outrightvt.org

Circle of Parents Support Groups

1-800-CHILDREN (1-800-244-5373)

Family Center of Washington County

(a member of the Parent/Child Network) 383 Sherwood Drive Montpelier, VT 05602 262-3292 ext. 122 www.fcwvt.org

Washington County Youth Service Bureau/Boys and Girls Club

PO Box 627 38 Elm Street #1 Montpelier, VT 05601 229-9151 www.wcysb.org

Washington Central Girls & Boys First Mentoring

(Montpelier & U32 Districts)
73 Main Street
Montpelier, VT 05602
802-224-6500

Financial Assistance/ Housing/Food

Vermont 2-1-1

Covid19 Information
United Ways of Vermont
Dial 2-1-1 or 1-866-652-4636
www.vermont211.org

continued

Barre Evangelical Free Church

Youth Group, 5pm Sundays, Grades 7-12 17 South Main Street Barre, VT 05641 802-476-5344

Barre Salvation Army

25 Keith Avenue Barre, VT 05641 802-476-5301

CERV

Food Shelf —Mon-5.00 to 6.00 Thrift Shop Mon 9 to 11 31 Dog River Drive Northfield, VT 05663 802-485-4293

Duxbury Elf's Shelf

7-10 On Fridays Green Mt Community Alliance Church 4987 Route 100 Duxbury, VT 05676 802-371-9906

Enough Ministries

24 Summer Street Barre, VT 05641 (802) 479-2872

Faith In Action Northern Communities

3339 Main Street Cabot, VT 05647 802-563-3322

Family Center of Washington County

383 Sherwood Drive Montpelier, VT 05602 802-262-3292

Hedding United Methodist Church

Food Shelf - Wed & Thur 3to 4:30 Free Community dinner Fri at 5:30 Fuel & electric - Financial Assistance 40 Washington Street Barre, VT 05641 802-476-8156

Just Basics Inc.

Tuesday-Thursdays and Saturday 10-12 137 Main Street Trinity Methodist Church Montpelier,VT 05602 802-375-5369

Old Brick Church

PO Box 38 60 Church Street East Montpelier, VT05651 802-223-1232 brickchurch@gmail.com

Onion River Food Shelf

Wed - 10-2 802-426-4097 2 Upper Depot Road Old School House Common Marshfield, VT 05656

Roxbury Congregational Church

1483 Roxbury Road Roxbury VT 05669 802-485-7779

Waterbury Area Food Shelf

57 South Main Street #3 Waterbury, VT 05676 802-244-1561

Websterville Baptist Church

143 Church Hill Road Websterville, VT 05678-0068 802-479-0141

Williamstown Food Shelf

Also serves Graniteville, Saturdays 9-1 47 Methodist Lane Williamstown, VT 05679

Barre Housing Authority

(802) 433-5453

30 Washington Street #1
Barre, VT 05641-4529
802-476-3185
Fax: 802-476-3113
www.barrehousingauthority.com
office@barrehousing.org

Capstone Community Action

20 Gable Place Barre, VT 05641 802-479-1053 Toll Free: 1-800-639-1053

Downstreet Housing & Community Development

22 Keith Ave., Suite 100 Barre, VT 05641 802-476-4493 877-320-0663 www.downstreet.org

Good Samaritan Haven

105 North Seminary Street Barre, VT 05641 802-479-2294 Fax: 477-5021 info@goodsamaritanhaven. org www.goodsamaritanhaven.org

Montpelier Housing Authority

155 Main Street Suite A Montpelier, VT 05602 802-229-9232

Vermont Department for Children and Families, Economic Services Division

5 Perry Street, Suite 150 Barre, VT 05641-1201 Toll Free: 1-800-479-6151

Vermont Department For Children and Families, Emergency Services/Food Stamps

5 Perry Street, Suite 150 Barre, VT 05641 Emergency Services/Food Stamps Toll Free: 800-479-6151

Washington County Youth Service Bureau/ Boys and Girls Club

38 Elm Street #1 P.O. Box 627 Montpelier, VT 05601 229-9151 www.wcysb.org

Health

Central Vermont Home Health & Hospice

600 Granger Road Barre, VT 05641 802-223-1878 TDD: 1-800-253-0191 www.cvhhh.org

Care Net Pregnancy Center of Central Vermont

PO Box 513 105 N. Main Street, Suite 101 Barre, VT 05641 802-479-9215 Text: 802-661-4012 www.carenetcv.org

The People's Health & Wellness Clinic

553 North Main Street Barre, VT 05641 802-479-1229 www.phwcvt.org

Planned Parenthood of Northern New England

90 Washington Street Barre, VT 05641 802-476-6696 Fax: 802-476-6419 plannedparenthood.org

Vermont Department of Health

McFarland Office Building 5 Perry Street, Suite 250 Barre, VT 05641-4162 802-479-4200 Toll Free (888) 253-8786 healthvermont.gov/local/barre

Mental Health

Children, Youth, & Family Services

Washington County Mental Health Services 260 Beckley Hill Road Barre, VT 05641 802-479-0012 www.wcmhs.org

Children's Integrated Services (CIS) Family Center of Washington County

Montpelier VT 05602 262-3292 Fax: 802-262-6071 familycenter@fcwcvt.org www.fcwcvt.org

383 Sherwood Drive

Howard Center for Human Services (not In washington county)

Child, Youth & Family Services 208 Flynn Ave, Suite 3J Burlington, VT 05401 488-6000

Crisis Number: 488-7777 www.howardcenter.org

Our House - Child Sexual Abuse Advocacy & Treatment repeat not correct

38 Summer Street Barre, VT 05641 476-8825 www.ourhouse-vt.org

Turning Point Center of Central Vermont

PO Box 887 489 North Main Street Barre, VT 05641 802-479-7373 www.tpccv.org tpccvbarre@gmail.com

Substance Abuse

Al-Anon Alateen/ Adult Children

Barre, VT 05641 1-866-972-5266 vermontalanonalateen.org

Alcoholics Anonymous

Barre-Montpelier 802-229-5100

Central Vermont New Directions Coalition/ Substance Abuse Prevention Coalition

73 Main Street, Suite 33 Montpelier, VT 05602 802-223-4949 www.cvndc.org

Central Vermont Substance Abuse Services

PO Box 1468 Montpelier, VT 05601 100 Hospitality Drive Berlin, VT 05602 802-223-4156 Emergency: 229-0591 www.vtaddictionservices.org

Alcohol & Drug Abuse Programs Prevention Consultant

Department of Health 5 Perry Street, Suite 250 Barre, VT 05641-4162 802-479-4250 Matthew.whalen@vt.gov

Center Point Adolescent Treatment Services (chit county not wash)

1025 Airport Drive South Burlington, VT 05403 802-488-7711 information@centerpointservices. org www.centerpointservices.org

Windham County

Childcare/Early Childhood Education

Winston L. Prouty Center

209 Austine Dr. Brattleboro, VT 05301 257-7852 www.winstonprouty.org

Early Head Start

Head Start Early Education Services 130 Birge Street Brattleboro, VT 05301 254-3742

Child/Family Abuse

Windham County Safe Place CAC/SUSI

62 Black Mountain Rd. Brattleboro, VT 05301 579-1358

Vermont Department for Children and Families Family Services

District Office 232 Main Street Brattleboro, VT 05301 257-2888

Victim Advocate

PO Box 785 Brattleboro, VT 05302 802-257-2860

Women's Freedom Center

PO Box 933 Brattleboro, VT 05302 802-257-7364 Hot Line: 802-254-6954 Toll Free: 1-800-773-0689

Family Education And Support

4-H/Youth Development

CONTACT: Molly McFaun, 1-866-860-1382 or 802-476-2003 ext.205 molly.mcfaun@uvm. edu www.uvm.edu/extension/youth/

Help Me Grow VT

Dial 2-1-1 ext 6 Text HMGVT to 898211 www.helpmegroevt.org

Big Brothers Big Sisters of Vermont

PO Box 1729 24 Flat St Brattleboro VT 05302 802-689-0092

Boys and Girls Club of Brattleboro 17 Flat Street Brattleboro, VT 05301 802-254-5990

Children's Integrated Services CIS

Winston Prouty Center 209 Austine Drive Brattleboro, VT 05301 802-257-2101 x 314 Alison Wheeler, CIS Coordinator Fax: 802-258-7852

La Leche League

Illmarivt.org, 802-879-3000 Free monthly meet-up in Claremont NH, facebook.com/claremontlalecheleague

Circle of Parents Support Groups

1-800-CHILDREN (1-800-244-5373)

Early Education Services Parent/Child Center of Windham County

130 Birge Street Brattleboro, VT 05301 254-3742

Parks Place Community Resource Center

44 School St. Exn.
Bellows Falls, VT 05101
463-9927
Email:director@parksplacevt.org

Putney Family Services

PO Box 463 54 Kimble Hill Putney, VT 05346 kate@putneyfamilyservices.net 387-2120

The Collaborative

91 VT RT 11 Londonderry, VT 05148 802-824-4200

UVM Extension

130 Austine Dr. Suite 300/ Third Floor Brattleboro, VT 05301-3647 802-257-7967 x301

Vermont Adult Learning

999 Putney Rd Brattleboro, VT 05301 802-257-9449 www.vtadultlearning.org windominf0@vtadultlearning.org

Financial Assistance/ Housing/Food

Vermont 2-1-1

Covid19 Information
United Ways of Vermont
Dial 2-1-1 or 1-866-652-4636
www.vermont211.org

AGAPE Christian Fellowship

30 Canal Street Brattleboro, VT 05301 802-257-4069

Brigid's Kitchen

38 Walnut Street Brattleboro, VT 05301 802-254-6800

Deerfield Food Pantry

7 Church Street Wilmington, VT 05363 802-464-0148

Guildford Cares Food Pantry

3940 Guilford Center Road Guilford, VT 05301 802-257-0626

Loaves and Fishes

193 Main Street Brattleboro, VT 05301 802-258-1765

Our Place Drop-In Center

4 Island Street Bellows Falls, VT 05101-0852 802-463-2217

Putney Foodshelf, Inc.

10 Christian Square Putney, VT 05346 802-387-8551

Second Congregational Church

2021 N. Main Street Londonderry, VT 05148-0077 802-824-6453

Groundworks Drop-In Center

54 South Main Street Brattleboro VT, 05301 257-5415

Toll Free: 1-800-852-4286

Brattleboro Housing Partnerships

PO Box 2275
Brattleboro, VT 05303
224 Melrose Street
Brattleboro, VT 05301
254-6071
Fax: 802-254-5590
www.brattleborohousingauthority.org
bha@sover.net

Groundworks Emergency Shelter

PO Box 370, 81 Royal Road Brattleboro, VT 05302 257-0066

Windham/Windsor Housing Trust

68 Birge St. Brattleboro, VT 05301 802-254-4604 Info@homemattershere.org

Southeastern Vermont Community Action (SEVCA)

91 Buck Drive Westminster, VT 05158-9618 722-4575

Brattleboro Outreach: 254-2795 Toll Free: 1-800-464-9951

Vermont Department for Children and Families, Family Services Division

Economic Services
PO Box 70
232 Main Street
Brattleboro, VT 05302
257-2888

Toll Free: 1-800-479-6151

Windham/Windsor Housing Trust

68 Birge Street Brattleboro, VT 05301 254-4604 Info@w-wht.org

Health

Aids Project of Southern Vermont

PO Box 1486 15 Grove Street Brattleboro, VT 05301 254-8263 Fax: 802-254-3613 apsv@aidsprojectsouthernvermont.org

Brattleboro Walk-In Clinic

Tuesdays 5pm-6:30 pm 191 Clark Ave. Brattleboro, VT 05301 251-8484

Planned Parenthood of Northern New England

6 High Street Brattleboro, VT 05301 257-0534 www.ppnne.org

Vermont Department of Health/WIC

232 Main Street, Suite 3 Brattleboro, VT 05301-2881 257-2880

Mental Health

Brattleboro Retreat

PO Box 803 1 Anna Marsh Lane Brattleboro, VT 05302 802-257-7785 Toll Free: 1-800-738-7328

Diane Leardi, LICSW

54 Harris Place Brattleboro, VT 05301 254-7345 dlvt@myfairpoint.net

HealthCare & Rehabilitation Services (HCRS)

51 Fairview Street Brattleboro, VT 05301 (802) 254-6028 www.hcrs.org *Also* 1 Hospital Ct., Suite 410 Bellows Falls, VT 05101 802-436-3947

Nancy Kale, LICSW

Counseling and psychotherapy for individuals, couples and families 54 Harris Place Brattleboro, VT 05301 257-5002

Gordon Faison

Psychotherapy EMDR 54 Harris Place Brattleboro, VT 05301 380-0695

Families First in Southern Vermont

PO Box 939 Wilmington, VT 05363 464-9633

Substance Abuse

Al-Anon Alateen/ Adult Children

866-972-5266

Alcoholics Anonymous AA Answering Service

257-5801 www.aavt.org

Brattleboro Area Prevention Coalition (BAPC)

PO Box 6008, 130 Austine Dr. Brattleboro, VT 05302 257-2175 bapc802@gmail.com www.brattleboroareaprevention coalition.org

Brattleboro Retreat

PO Box 803 Anna Marsh Lane Brattleboro, VT 05302 257-7785 Toll Free: 1-800-738-7328

Starting Now

(a division of Brattleboro Retreat)
PO Box 803
Anna Marsh Lane
Brattleboro, VT 05302
258-3705 or 800-738-7328 x3705

Alcohol and Drug Abuse Programs

Prevention Consultant 232 Main Street, Suite 3 Brattleboro, VT 05301 257-2885

SAP Counselor BUHS

Ricky Davidson 451-3452

Youth Services

Substance Abuse and Runaway Shelters PO Box 6008 32 Walnut Street Brattleboro, VT 05302 257-0361

Healthcare & Rehabilitation Services (HCRS)

390 River Street
Springfield, VT 05156
24 Hour Emergency Service
1-800-622-4235
Also
1 Hospital Ct., Suite 2
Bellows Falls, VT 05101
802-436-3947

Turning Point Recovery Center

39 Elm Street Brattleboro, VT 05301 257-5600

Champlain Valley Narcotics Anonymous

CVANA
P.O. Box 64714
Burlington VT 05406-4714
(866) 580- 8718 toll free
CVANAVT@gmail.com
http://cvana.org

Windsor County

Childcare/Early Childhood Education

Early Childhood Special Education Program

Park Street School 60 Park Street Springfield, VT 05156 802-885-5242 http://www.ssdvt.org/main/ elm/pre-k-program/

Children's Integrated Services (CIS) The Family Place Parent Child Center

319 US Route 5 South Norwich, VT 05055 802-649-3268 www.familyplacevt.org

Children's Integrated Services (CIS) Springfield Area Parent Child Center + Playworks

80 Jack and Jill Lane North Springfield, VT 05150 802-886-5242 Fax: 802-886-2007 www.sapcc-vt.org

Springfield School District

60 Park Street Springfield, VT 05156 802-885-5141 ssdvt.org

Windsor Central Supervisory Union

70 Amsdem Way Woodstock, VT 05091 457-1213 www.wcsu.net

Child/Family Abuse

Child Advocacy Centers of Windsor County The Family Place

319 US Route 5 South Norwich, VT 05055 649-3268 www.familyplacevt.org

The Child Advocacy Center at the Springfield Area Parent Child Center

Special Investigation Unit of Windsor County Julie Gaudette, Director 2 Main Street North Springfield, VT 05150 (802) 295-3882 ex. 176

Women's Freedom Center

PO Box 933 Brattleboro, VT 05301 257-7364 business Line Hot Line Windham County: 254-6954 Hot line Southern Windsor: 885-2050 Toll Free: 1-800-773-0689 www.womensfreedomcenter

Toll Free: 1-800-773-0689 www.womensfreedomcenter.org E-mail: advocates@womensfreedomcenter.net

Vermont Department for Children and Families Springfield DCF Office

100 Mineral Street, Suite 101 Springfield, VT 05156 802-289-0648

Federal Lifeline

1-800-234-9473

Windsor County Victim Advocate

5 So. Main St, Suite 208 White River Jct., VT 05001 Phone: 802-295-8870 Sas.windsoradmin@vermont.

WISE Upper Valley

38 Bank Street Lebanon, NH 03766 603-448-5922 Hotline: (603) 448-5525 Or toll free 866-348-9473 www.WISEuv.org

Family Education And Support

4-H/Youth Development

(802) 885-8386 Liza Muzzy www.uvm.edu/extension/youth/

Help Me Grow VT

Dial 2-1-1 ext 6 Text HMGVT to 898211 www.helpmegrowvt.org

The Family Place Parent Child Center

319 US Route 5 South Norwich, VT 05055 649-3268 www.familyplacevt.org

Springfield Area Parent Child Center

6 Main Street North Springfield, VT 05150 802-886-5242 Fax: 802-886-2007

Circle of Parents Support Groups

1-800-CHILDREN (1-800-244-5373) www.pcavt.org

Southeastern Vermont Community Action (SEVCA) Outreach SEVCA Outreach Offices

91 Buck Dr, Westminster, VT 05158 (802) 722-4575

http://sevca.org Main Office: (802) 722-4575 Toll Free: (800) 464-9951 Fax: (802) 721-0000 Web: www.sevca.org Email: sevca@sevca.org

SEVCA Springfield

107 Park Street, STE 2 Springfield, VT, 05156 John Synovetz, Family Services Worker (802) 722-4575 Fax: (802) 885-8765 Email: jsynovetz@sevca.org

SEVCA Windsor – Satellite Office

Thursdays only

Windsor Connection Resource Center

1 Railroad Plaza Windsor, VT 05089 John Synovetz (pls. see above) Springfield

SEVCA Outreach

97 Park Street Springfield, VT 05156 Tel: 800-464-9951 John Synovetz 4401 Elizabeth Meuse 4402 White River Junction

SEVCA Outreach

222 Holiday Drive, Suite 21 WRJ, VT 05001 Please contact 800-464-9951 to be connected with a SEVCA Family Services staff member. Windsor (Satellite Office) Thursday Mornings 1 Railroad Plaza Windsor VT 05089 800-464-9951

UVM Extension/4-H

The Howard Dean Ed Center 307 South Street Springfield, VT 05156 Toll Free: 1-800-278-5471

4H/Youth Development

www.uvm.eduextensionyouth/

Vermont Adult Learning

White River Junction 225 Maple Street, Suite 6 White River Junction, VT 05001 Phone: 802-299-2469 Springfield Location 100 River Street, Suite 102 Springfield, VT 05156 Phone: 802-546-0880 www.vtadultlearning.org

Windsor County Mentors

Youth Mentoring PO Box 101 Physical: 54 Main St. Windsor, VT 05089 802-674-5101 info@wcmentors.com

Vermont 2-1-1 United Ways of Vermont

Dial 2-1-1 or 1-866-652-4636

Financial Assistance/ Housing/Food

Vermont 2-1-1

Covid19 Information
United Ways of Vermont
Dial 2-1-1 or 1-866-652-4636
www.vermont211.org

Black River Good Neighbor Services

37B Main Street Ludlow, VT 05149 Thrift Shop M-Sat 10:00 to 4:00 Food Shelf – M-F 10:00-to 3:00 802-228-3663

Chester-Andover Family Center

908 Route 103 South (location) P.O. Box 302 Chester, VT 05143 Tues & Fri 10-4PM, Sat 10-2PM 802-875-3236

Praise Chapel Christian Outreach

1615 Maple Street Hartford, VT 05047-0620 802-296-8447

Reading-West Windsor Food Shelf

Mon 2-4PM, TH 4-6PM
3456 Tyson Road
Proctorsville, VT 05153
Tish Lewis
(802) 952-1068
tishal.lewis@gmail.com
Diane Bennett
(802) 299-7851
dp.bennett62@gmail.com
Sara Norcross
(802) 484-5097
kbsnorcross@gmail.com
Rwwfoodshelf.org

Sharon Food Shelf

55 Rt. 132 Sharon, VT 05065 Food Shelf 4:30-6:30 Tues & Thurs 802-763-2007

Springfield Family Center

365 Summer Street Springfield, VT 05156 Daily Meal 11:30 to 12:30 Food Shelf M-F 9-11:30, 12:30-2:30. Sat 10-12 Day Shelter 802-885-3646 Springfieldfamilycenter.com

United Church of South Royalton

67 So Windsor St South Royalton, VT 05068 802-763 7690 e-mail: ucsr@myfairpoint.net www.unitedchurchofsoro.org

Upper Valley Haven, Food Shelf and Shelter

713 Hartford Avenue White River Junction, VT 05001 802-295-6500 info@uppervalleyhaven.org

Weathersfield Food Shelf

1862 Route 106- Old Perkinsville Elementary School Perkinsville, VT 05151 802-263-5584 Cheryl 2nd & 4th Thursday 1-3PM weathersfieldfoodshelf, weebly.com

Woodstock Community Food Shelf

Mon 4-6 Wed 1-3 Sat 10-12 217 Maxham Meadow Way Woodstock, VT 05091 802-457-1185

State of VT Housing Authority 828-3295

Southeastern Vermont Community Action Council

220 Holiday Drive, Suite 24 WRJ, VT 05001 220 Holiday Dr Ste 30 White River Junction, VT 05001 (802) 295-5215 sevca.org Shannon Tzrinske, Family Services Worker Fax: (802) 296-3682

Email: stzrinske@sevca.org

Springfield Housing Authority

Springfield, VT 05156 885-4905 Fax: 802-885-5857 and 802-885-5835

80 Main Street

Vermont Department for Children and Families, Family Services District Office Economic Services

100 Mineral Street, Suite 101 Springfield, VT 05156 802-289-0648 Toll Free: 1-800-479-6151

Health

Vermont Department of Health

118 Prospect Street, Suite 300 White River Junction, VT 05001 (802) 295-8820

VNA & Hospice VT/NH

88 Prospect St White River Jct. VT 05001 1-888-300-8853 www.vnhcare.org

Mental Health

Children's Integrated Services (CIS) The Family Place Parent Child Center

319 US Route 5 South Norwich, VT 05055 649-3268 www.familyplacevt.org

Health Care & Rehabilitation Services (HCRS)

390 River Street Springfield, VT 05156 802-886-4500 www.hcrs.org

HCRS Hartford Office

(802) 674-2539 49 school Street Hartford, VT 05047 www.hcrs.org

Substance Abuse

Upper Valley Turning Point of White River Junction

200 Olcott Drive White River Junction, VT 05001 295-5206 www.uppervalleyturningpoint.org

Health Care & Rehabilitation Services (HCRS)

390 River Street Springfield, VT 05156 802-886-4500 www.hcrs.org

HCRS Windsor Office

(802) 674-2539 14 River Street Windsor, VT 05089 www.hcrs.org

HCRS Hartford Regional Office

802-295-3031 49 School Street Hartford, VT 05047 www.hcrs.org

Alcoholics Anonymous

Springfield: 885-8281 White River: 295-7611 Toll-Free 800-839-1686 A full list of meetings can be found at www.aavt.org/meetings. html

The Turning Point Center of Springfield

7 Morgan Street Springfield, VT 05156 802-885-4668 info@spfldtp.org

Thank You!

Prevent Child Abuse Vermont wishes to thank the following organizations and individuals for their support of the *Vermont Parents' Home Companion*:

- 1. Vermont businesses, non-profits, and state agencies that have advertised in the *Home Companion*.
- 2. A very special thanks to the John LeClair Foundation for their generous gifts.
- 3. A special thanks to Springfield Printing.
- 5. Vermont artists who have given their original works to the *Home Companion*:

Mary Azarian Donna Romero
Barbara Carter Maureen O'Connor Burgess
Tim Newcomb Suzanne Rexford Winston

6. *Special thanks to* National Life, The Vermont Country Store, Washington Electric Coop, Sylvamo, and Main Street Landing for their support of the children and families of Vermont.



Covid-19 Parent & Caregiver Guide





P.O. Box 829 Montpelier, Vermont 0560

1-800-CHILDREN (800-244-5373)

www.pcavt.org



The Vermont Parents' Home Companion & Resource Directory was made possible in part by a generous grant from the John LeClair Foundation—caring for children in Vermont.

